Catalog and Price List

Specification Drainage Products



Effective January 6, 2025

All prices supersede previous issues, are temporary and subject to change without notice.



Drainage Products Standards











American National Standards Institute (ANSI) American Society of Sanitary Engineering (ASSE) Plumbing & Drainage Institute (PDI) International Association of Plumbing and Mechanical Officials (IAPMO)

Product Group	ANSI	ASSE	PDI	ΙΑΡΜΟ
Fixture Carriers	A112.6.1M-97			A112.6.1M-97
Floor Drains	A112.6.3-01			A112.6.3-01
Floor Sinks	A112.6.7-2001			A112.6.7-2001
Roof Drains	A112.6.4-2003			A112.6.4-2003
Wall Hydrants		1019-2004		1019-2004
Water Hammer Arrestors		1010-04	WH-201	1010-04
Cleanouts	A112-36.2M-91			A112-36.2M-91
Trap Seal Primers		1018-2001		1018-2001
Grease Interceptors	A112.14.3-2000		G-101	A112.14.3-2000
Solids Interceptors				IGC167-2011

Watts Drainage Products Division 100 Watts Road Spindale, NC. 28160 Fax: 828-248-3929

Call Toll-Free: 1-800-338-2581

PL-WD Table of Contents

Floor & Area Drains5-55, 59-68
Parking Deck Drains56-58
Sanitary Floor Sinks69-81
Dead Level® Trench Drains82-96
Green Roof Drains97-106
Roof Drains107-130
Interceptors131-152

Cleanouts	.153-179
Hydrants	.180-188
Specialties	.189-198
Fixture Carriers	.199-245

Common Suffixes

Numeric Suffixes				Numeric Suffixes Alpha Suffixes				
Code	Description	Code	Description	Code	Description	Code	Description	
-1	Nickel Bronze	-21	Secondary Strainer	-A	45 Degree Outlet	-K80	Aluminum Dome	
-3	Stainless Steel	-28 All	Type 304 Stainless Steel	-A	Accutrol Flow Restrictor	-K81	Bronze Dome	
-4	Ductile Iron	-33	Less Grate	-AL	Aluminum Cover	-K83	SS Screen Dome	
-5 Se	ediment Bucket	-34	Closure Plug	-В	Sump Receiver	-L	Vandal Proof	
-6	Vandal Proof	-38	Solids Retaining Baffle	-C	Membrane Clamp	-M1	Extended Nipple	
-7 Trap	Primer Tapping	-81	Bronze Dome	-CF	Carpet Clamping Flange	-M11	Tiling Frame	
-8 Ball Float Ba	ackwater Valve	-83	SS Screen	-D	Deck Clamp	-M20	Flush Valve Support	
-9	Hinged Grate	-88	Wall Clamp	-DS	Dome Strainer	-M23	Right Side Inlet	
-13	Galvanized	-128	Grate w/Center Opening	-E	Extension	-M24	Left Side Inlet	
-14	Flat Grate	-150	Half Grate	-F	Deck Flange	-M54	2" Escutcheons	
-15 Stra	ainer Extension	-175	3/4 Grate	-F4-1	4" Round NB Funnel	-M55	4" Escutcheons	
				-F4-5	0 4" Round Cast Iron	-M60	Flush Valve Support	
				Funne		-0	Non-Standard Inlet/Outlet	
			Outlet Description	-F6-1	6" Round NB Funnel	-Q	Special	
		Code	Description	-FC	Flange & Clamp	-R	External Water Dam	
Note: All Drai	nage products	-P	Push-On	-G-1	4" x 9" Oval NB Funnel	-S0	Side Outlet	
	plied with NH	-T or -	THD IPS Threaded	-G-50	4" x 9" Oval C.I. Funnel	-SS	Stainless Steel	
•	b) connections	-X	Inside Caulk	-GSS	SS Ballast Guard	-TG	Top Grate	
	d unless oth-	-60	PVC Socket	-HD	Heavy Duty	-US	Buy American Compliant	
erwise	indicated.	-61	ABS Socket	-HS	Hub & Spigot	-VB	Vacuum Breaker	
				-K	Cylinder Lock	-W	4" Internal Water Dam	
				-K	Ductile Iron Dome	-W2	2" Internal Water Dam	
				-K13	Galvanized Dome	-Y	Fixed Top	
				-K40	Ductile Iron Low Dome	'		

NOTICE

The information contained herein is not intended to replace the full product installation and safety information available or the experience of a trained product installer. You are required to thoroughly read all installation instructions and product safety information before beginning the installation of this product.



FREIGHT TERMS:

Shipments from the factory of less than \$3,500.00 net are F.O.B. factory. Factory shipments over \$3,500.00 net will be prepaid and allowed within the continental United States when made at the lowest motor carrier transportation rate.

TERMS OF SALE:

All sales are F.O.B. shipping point.

PAYMENT TERMS:

Invoices are due and payable 30 days from the date of invoice.

STOCKING WHOLESALER MINIMUM CHARGE:

A minimum billing charge of \$200.00 applies to shipments F.O.B. factory. Stocking Wholesaler Customers are encouraged to order sufficient material to avoid this charge which is necessitated by increased costs of processing small orders.

SPECIAL PRODUCTS:

Orders for special or modified products are non-cancelable and non-returnable. In the event that the customer cancels an order for such products, Watts shall charge the customer an amount equal to Watts' costs and expenses incurred in performing the purchase order prior to receipt of notice of cancellation.

LIMITED WARRANTY:

Watts Regulator Co. (the "Company") warrants each product to be free from defects in material and workmanship under normal usage for a period of one year from the date of original shipment. In the event of such defects within the warranty period, the Company will, at its option, replace or recondition the product without charge.

THE WARRANTY SET FORTH HEREIN IS GIVEN EXPRESSLY AND IS THE ONLY WARRANTY GIVEN BY THE COMPANY WITH RESPECT TO THE PRODUCT. THE COMPANY MAKES NO OTHER WARRANTIES, EXPRESS OR IMPLIED. THE COMPANY HEREBY SPECIFICALLY DISCLAIMS ALL OTHER WARRANTIES, EXPRESS OR IMPLIED, INCLUDING BUT NOT LIMITED TO THE IMPLIED WARRANTIES OF MERCHANTABILITY AND FITNESS FOR A PARTICULAR PURPOSE.

The remedy described in the first paragraph of this warranty shall constitute the sole and exclusive remedy for breach of warranty, and the Company shall not be responsible for any incidental, special or consequential damages, including without limitation, lost profits or the cost of repairing or replacing other property which is damaged if this product does not work properly, other costs resulting from labor charges, delays, vandalism, negligence, fouling caused by foreign material, damage from adverse water conditions, chemical, or any other circumstances over which the Company has no control. This warranty shall be invalidated by any abuse, misuse, misuse, misapplication, improper installation or improper maintenance or alteration of the product.

Some States do not allow limitations on how long an implied warranty lasts, and some States do not allow the exclusion or limitation of incidental or consequential damages. Therefore the above limitations may not apply to you. This Limited Warranty gives you specific legal rights, and you may have other rights that vary from State to State. You should consult applicable state laws to determine your rights. SO FAR AS IS CONSISTENT WITH APPLICABLE STATE LAW, ANY IMPLIED WARRANTIES THAT MAY NOT BE DISCLAIMED, INCLUDING THE IMPLIED WARRANTIES OF MERCHANTABILITY AND FITNESS FOR A PARTICULAR PURPOSE, ARE LIMITED IN DURATION TO ONE YEAR FROM THE DATE OF ORIGINAL SHIPMENT.

RETURNED GOODS RESTOCKING CHARGE:

No material shall be returned without authorization. When credit is issued it will be at the price charged, or prevailing price if lower, less handling charges based on costs of reconditioning, boxing, etc. However, a minimum 25% handling charge will apply. A minimum handling charge of \$35.00 is applied whenever the 25% handling deduction does not total \$35.00. Products which are obsolete or made to special order are not returnable.

NOTE:

Prices and terms are subject to change without notice and supersede all previous quotations. The right is reserved to change or modify product design or construction without prior notice and without incurring any obligation to make such changes and modifications on products previously or subsequently sold. All dimensions shown in this catalog are subject to manufacturing toler-ances.

WATTS Drainage reserves the right to modify or change product design or construction without prior notice and without incurring any obligation to make similar changes and modifications to products previously or subsequently sold.

See your **WATTS Drainage** representative for any clarification.



Floor Drains With Adjustable Strainers


Components:



B3 Body, 3" Push-on connection standard with trap primer tapping.



Reversible clamp collar, attached with FC-1 hardware.



6" diameter nickel bronze strainer standard with vandal proof screws.

Alpha/Numeric Description

FD - 103P - A6 - 5 - 7

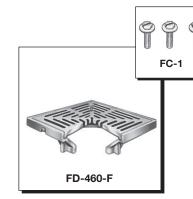
- Series Number FD-100 1.
- 2.
- Outlet Type Push-On Outlet Suffix "P" 3.
- 4. Strainer- Type "A6" Strainer.
- Option- Sediment Bucket Suffix "-5" 5.
- Option Trap Primer Tapping Suffix "-7" 6.

Area Drains

Components:



B2 Body, 4" Push-on Connection



Fixed top assembly with ductile iron grate, attached with FC-1 hardware.

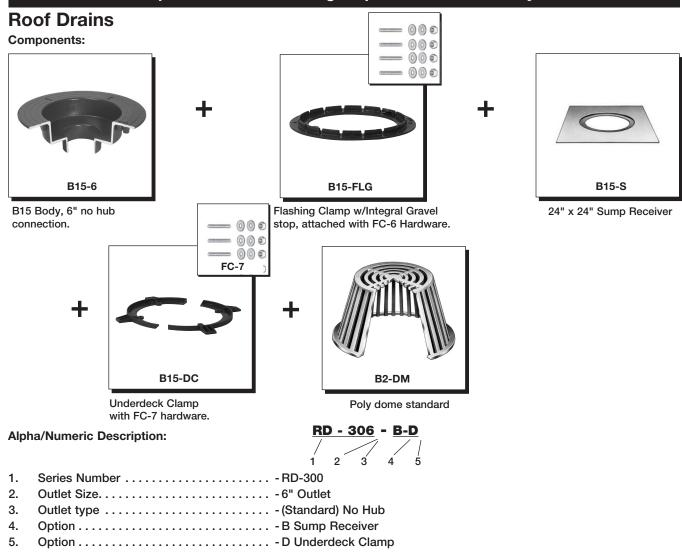
- Series Number FD-460-F 1.
- Outlet Size 4" outlet 2.
- 3. Outlet Type - Push-on

Alpha/Numeric Description

FD - 464P 2



Examples of WATTS Drainage Alpha/Numeric Suffix System



Cleanout With Adjustable Top

Components:

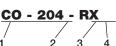



B4-34 Body 4" No Hub Connection

Alpha/Numeric Description

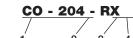


5" dia. heavy duty nickel bronze top, standard with vandal proof screws





Gas-tight gasketed brass cleanout plug



- Series Number CO-200
- Outlet Size. -4" Outlet 2.
- Outlet Type (Standard) No Hub 3.
- 4. Top - Type RX strainer



1.

Table Of Contents

- Pictorial Index
- Recommendations
- Floor Drain Selection Factors
 - **Materials**
 - **Pipe Connections**
 - Load Ratings
 - **Grate Free Area**
 - **Design Considerations**
 - **Commonly Specified Options**
- Typical Installations





Pictorial Index





Pictorial Index



WWATTS®

Pictorial Index





Pictorial Index



WWATTS®

Pictorial Index





Pictorial Index



Pictorial Index




FD-1200-L HD Square SS Strainer



FD-1200-M Square SS Strainer



TD-300 Elevator Trench Drain







Recommendations

Application	Product
Basement Areas	
Carwash & Sediment Collection Areas	
Clinical & Surgical Areas	FD-1100(-28) Series, FD-820, also see BLÜCHER
Condensate & Drip Lines (indirect waste)	FD-100-DD, FD-100-EF, FD-100-EG, FD-200-DD, FD-200-EF, FD-200-EG
Rubberized Sheet Flooring	
Rubberized Poured Flooring	FD-100-H, FD-200-H
FloatingSlabs	FD-600, FD-620
Food Preparation Areas	FD-1100 Series, also see Sanitary Floor Sinks
Garage & Service Bays	
	FD-320(-Y), FD-330(-Y), FD-340(-Y), FD-460(-F)
	,FD-530, also see Dead Level® Trench Drains
Planting Areas	FD-850, FD-860, FD-870, FD-880, see also Green Roof Drains
Parking Decks Poured	FD-490-F-4
	FD-900, FD-910, FD-920, FD-930
Prison Cells	
Sanitary Manufacturing Areas	FD-1100, FD-1200 Series, also see BLÜCHER
Shower Areas	
Stairwells	
Wood Floors	FD-380, FD-390-E-63

Floor Drain Selection Factors

Materials

Cast Iron Epoxy Coated*

Industrial grade cast iron, finished with Watts gray acid resistant coating.

<u>Note:</u> *Watts Drainage standard epoxy coating is designed for interim protection of iron components during processing, shipping, and construction. It is not intended to protect surfaces subject to traffic, or environmental conditions. Exposed iron surfaces should be expected to show surface oxidation (rusting) after a short period of time.

Nickel Bronze

Nickel Bronze alloy is homogenous, highly resistant to wear, and will not be discolored by weather or traffic. Appearance is silvery, and compliments most interior and exterior finishes.

Stainless Steel

In accordance with ASTM A-351-Grade CF8 (Type 304) standard specification. Highly durable and resistant to corrosion.

Ductile Iron Epoxy Coated*

Superior impact resistance and durability compared to standard cast iron. Watts supplies ductile iron drain grates standard, finished with gray acid resistant epoxy coating.

PVC or ABS

Most floor and area drains can be specified with optional PVC (-60) or ABS (-61) plastic bodies for direct sch. 40 solvent weld connection.

Pipe Connections

No Hub (Standard)

Butt connection using a no hub or neoprene coupling. Suitable for cast iron, plastic, and most other piping applications.

Push-on

ASTM C-564 gasket connection, with pipe stop. Suitable for no hub or service weight cast iron, sch. 40 plastic, and steel pipe. Not recommended for above grade.

Inside Caulk (-X)

Used for lead and oakum joints, pipe is inserted through a caulk ring on the drain outlet.

PVC (-60) or ABS (-61) Socket

For direct solvent weld connection to sch. 40 plastic pipe.

Threaded (THD)

Female threaded outlet for connection to IPS threaded pipe.



Floor Drain Selection Factors

Load Ratings

Load ratings are based upon maximum anticipated traffic, in accordance with American National Standards AMSE A112.21.1M. See specification pages for specific load rating data.
Light Duty (LD) - safe live load under 2000 lbs.

Medium Duty (MD) - safe live load 2000-4999 lbs. Heavy Duty (HD) - safe live load 5000-7499 lbs. Extra Heavy Duty (XHD) - safe live load 7500-10,000 lbs. Special Duty - safe live load over 10,000 lbs.

Grate Free Area

Drains should be specified with sufficient grate free area and outlet size to pass anticipated flow. For standard indoor applications, the grate free area should equal 1-1/2 times the transverse area of the connecting pipe. In exterior areas, the grate free area should be twice the transverse area of the connecting pipe. **Recommended Free Area**

Pipe Size	Transverse Sq. In.	Interior Free Area Sq. In.	Exterior Free Area Sq. In.
2"	3.14	4.71	6.28
3"	7.06	10.59	14.12
4"	12.50	18.75	25.00
5"	19.60	29.40	39.20
6"	28.30	42.45	56.60
8"	50.25	75.38	100.50

Design Considerations

Finished / Unfinished Areas

Finished area top specifications should be nickel bronze, or optional stainless steel. Ductile iron is typically used in unfinished areas, where appearance is not a primary concern.

Fixed / Adjustable Tops

Adjustable top drains enable vertical adjustment of the strainer or top assembly, to more easily match the finished floor level.

Heel Proof / ADA Grate Openings

All standard floor and area drains are supplied with heel proof, ADA compliant 5/16" grate openings. Consult product specifications for parking area drain applications.

Weep Holes / Double Drainage

All standard floor and area drains are designed with weep holes for "double drainage". Water seeping around the outside of the drain filters through the weepholes, and back into the drain sump. This protects the immediate area surrounding the drain from deterioration.

Commonly Specified Options

-5 Sediment Bucket

Catches large debris at the drain, protects the p-trap from becoming clogged with accumulated debris.

-6 Vandal Proof

Grate secured with Allen Head screws. Security screws (Torx & Pin) may be specified for high security applications.

-7 Trap Primer Tapping

Plugged 1/2" threaded inlet on drain body, for connection to trap primer valve (see Watts #LFTP300-DR).

-8 Backwater Valve (2", 3", 4" Only)

Ball float backwater valve with no hub connections, attaches to drain outlet to prevent back-up damage in low pressure applications.

-9 Hinged Grate

Available on select square top drains, provides easy access to sediment buckets or drain lines requiring regular maintenance.

-13 Galvanized

Standard zinc galvanizing, commonly specified above grade in highly corrosive coastal environments or industrial areas.

-15 Strainer Extension

For FD-100 & FD-200 Series floor drains, extends strainer to accommodate thick slabs and special applications.

-21 Secondary Strainer

Fits in bottom of drain body, secondary protection against debris that bypasses sediment bucket.

-C Membrane Clamp

Specified in floors with a waterproofing membrane. On most Watts floor and area drains, the waterproofing membrane is clamped between the drain body and bolt-on collar, so a separate membrane clamp is not required.

-F4-50, -F4-1, -F6-1 Round Funnels

4" dia. cast iron or nickel bronze, 6" dia. nickel bronze round funnels to accept single condensate lines. Bolt supplied to attach funnel through underside of the grate.

-G-50, -G-1 Oval Funnels

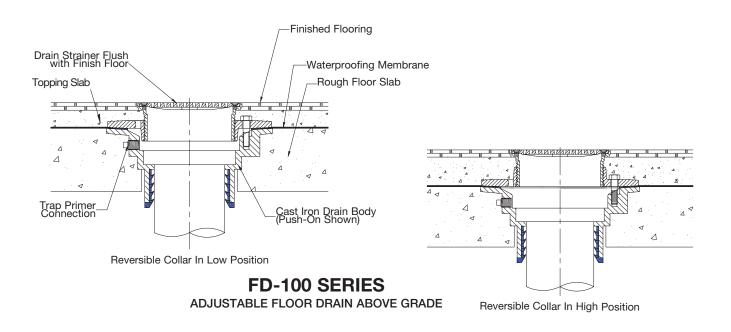
4"x9" cast iron or nickel bronze oval funnel, to accept multiple condensate lines. Bolt supplied to attach funnel through underside of the grate

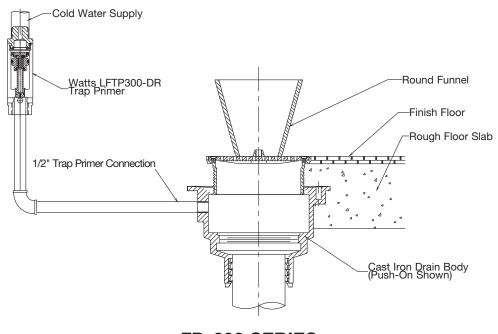
-US Buy American Compliant

Product will be supplied with minimum 51% domestic content, in compliance with FAR 52.225-9 Buy American Act



Typical Installations

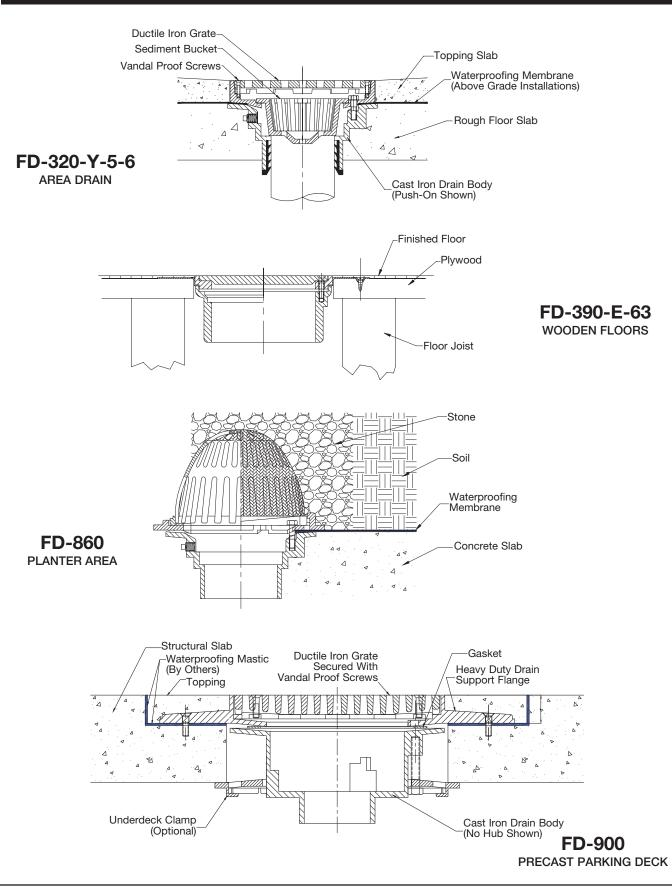


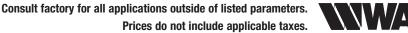


FD-200 SERIES ADJUSTABLE FLOOR DRAIN ON GRADE W/TRAP PRIMER



Typical Installations





FD-100-A Floor Drain with Round Strainer

Model Number	Weight (lbs.)	Str. Size	Pipe Size	Strainer	List Price
FD-102, 3, 4-A5	11	5"	2,3,4"	nickel bronze	\$674.50
FD-102, 3, 4-A6	12.5	6"	2,3,4"	nickel bronze	718.00
FD-102, 3, 4-A7	14	7"	2,3,4"	nickel bronze	828.50
FD-102, 3, 4-A8	16	8"	2,3,4"	nickel bronze	1,180.00
FD-102, 3, 4-A10	21	10"	2,3,4"	nickel bronze	2,501.00

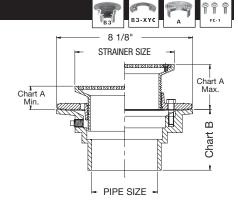




Chart A							
Strainer	Min.	Max.					
5"	13/16"	3 1/4"					
6"	7/8"	3 3/8"					
7"	11/16"	3 1/4"					
8"	7/8"	3 1/4"					
10"	1 1/4"	3 1/4"					

Chart B								
Pipe Size	No Hub	Push On	Female Thread	Inside Caulk	PVC/ Abs			
2"	3 5/8"	4 1/4"	4 1/4"	4 1/2"	4"			
3"	3 5/8"	4 1/4"	4 1/4"	4 1/2"	4"			
4"	3 5/8"	4 1/4"	4 1/4"	4 1/2"	4"			
6"	3 1/2"	-	-	-	-			

FD-100-B

Floor Drain with Round Heavy Duty Strainer

Model Number	Wt., Lbs.	Str. Size	Pipe Size	Strainer	List Price
FD-102, 3, 4-B5-4	13	5"	2,3,4"	ductile iron	\$667.00
FD-102, 3, 4-B5	11	5"	2,3,4"	nickel bronze	966.00
FD-102, 3, 4-B6	12.5	6"	2,3,4"	nickel bronze	1,116.00
FD-102, 3, 4-B8	16	8"	2,3,4"	nickel bronze	1,480.00
FD-102, 3, 4-B10	21	10"	2,3,4"	nickel bronze	2,501.00



ainer	
Chart A Min.	8 1/8" (206) Strainer Size

			1			Cha	art B		
Chart A			Pipe	Pipe No Push Female Insi					
Strainer	Min.	Max.		Size	Hub	On	Thread	Caulk	ABS
5"	13/16"	3 1/4"]	2"	3 5/8"	4 1/4"	4 1/4"	4 1/2"	4"
6"	7/8"	3 3/8"]	3"	3 5/8"	4 1/4"	4 1/4"	4 1/2"	4"
8"	7/8"	3 1/4"]	4"	3 5/8"	4 1/4"	4 1/4"	4 1/2"	4"
10"	1 1/4"	3 1/4"]	6"	3 1/2"	-	-	-	-

Options for FD-100 Series:

Suffix	Description	List Price	Suffix	Description	List Price				
None	No Hub Outlet	No Add	-15	Strainer Extension (DD-50)	\$198.50				
Р	Push-On Outlet	No Add	-60	PVC Body w/Socket Outlet (2,3,4" Only)	No Add				
Т	Threaded Outlet	\$113.50	-61	ABS Body w/Socket Outlet (2,3,4" Only)	No Add				
Х	Inside Caulk	No Add	-F4-50	4" Round Cast Iron Funnel	251.50				
None	6" Outlet No Hub Only	169.50	-F4-1	4" Round Nickel Bronze Funnel	600.00				
-5	Sediment Bucket	152.00	-F6-1	6" Round Nickel Bronze Funnel	876.50				
-6	Vandal Proof	76.50	-G-50	4x9" Oval Cast Iron Funnel	593.00				
-7	Trap Primer Tapping	No Add	-G-1	4x9" Oval Nickel Bronze Funnel	1,223.00				
-8	Ball Float Backwater Valve (2,3,4" Only)	529.00	-S0	Side Outlet (2,3,4" Only)	307.00				
-13	Galvanized Body	274.50							

Consult factory for all applications outside of listed parameters. Prices do not include applicable taxes

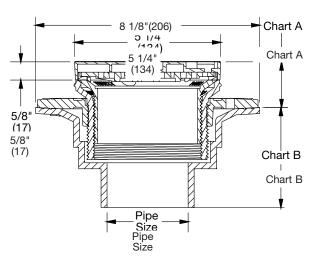
Prices do not include applicable taxes.

Adjustable Floor Drains

FD-190-PR

Pronto!® Cast Iron Adjustable Floor Drain w/Integrated Level

Model Number	Weight Lbs.	Str. Size	Outlet Size	Strainer	List Price
FD-192, 3, 4-PR5	14	5"(127)	2, 3, 4"	nickel bronze	\$817.50
FD-192, 3, 4-PR6	16	6"(152)	2, 3, 4"	nickel bronze	970.00
FD-192, 3, 4-PR7	18	7"(178)	2, 3, 4"	nickel bronze	1,192.00
FD-192, 3, 4-PR8	21	8"(203)	2, 3, 4"	nickel bronze	1,475.00
FD-196-PR5 (NH Only)	14	5"(127)	6"(152)	nickel bronze	1,955.00
FD-196-PR6 (NH Only)	16	6"(152)	6"(152)	nickel bronze	1,955.00
FD-196-PR7 (NH Only)	18	7"(178)	6"(152)	nickel bronze	1,955.00
FD-196-PR8 (NH Only)	21	8''(203)	6"(152)	nickel bronze	2,095.00





PATENTED

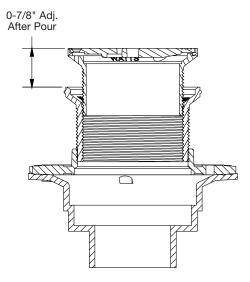


Chart A Strainer Max. Free Area Min. Load Rating Size Sq. In. 5"(127) 1 3/4"(83) 4 1/4"(108) MD 6 1/16"(154) 4 1/4"(108) 10 3/4"(273) 6"(152) 1 3/4"(83) LD 7"(178) 1 7/8"(54) 4 3/8"(111) LD 13 1/4"(337) 8"(203) 2"(51) 4 1/2"(114) MD 19"(483)

onart D									
Pipe	Std.	Р	Т	Х	60				
Size	No Push		Female	Inside	PVC				
	Hub	On	Thread	Caulk					
2"(51)	3 5/8"(92)	4 1/4"(108)	4 1/4"(108)	4 1/2"(114)	4"(102)				
3"(76)	3 5/8"(92)	4 1/4"(108)	4 1/4"(108)	4 1/2"(114)	4"(102)				
4"(102)	3 5/8"(92)	4 1/4"(108)	4 1/4"(108)	4 1/2"(114)	4"(102)				
6"(152)	3 1/2"(89)								

WWATTS[®]

Options for	Options for FD-190-PR Series									
Suffix	Description	List Price	Suffix	Description	List Price					
None	No Hub Outlet	No Add	-15	Strainer Extension (DD-50)	\$198.50					
Р	Push-On Outlet	No Add	-F4-50	4" Round Cast Iron Funnel	251.50					
Т	Threaded Outlet	\$113.50	-F4-1	4" Round Nickel Bronze Funnel	600.00					
Х	Inside Caulk	No Add	-F6-1	6" Round Nickel Bronze Funnel	876.50					
-7	Trap Primer Tapping	No Add	-G-50	4x9" Oval Cast Iron Funnel	593.00					
-8	Ball Float Backwater Valve (2, 3, 4" Only)	529.00	-G-1	4x9" Oval Nickel Bronze Funnel	1,223.00					
-13	Galvanized Body	274.50	-S0	Side Outlet (2, 3, 4" Only)	307.00					

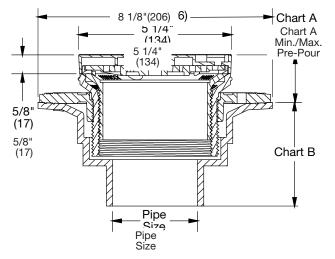
Consult factory for all applications outside of listed parameters.

Adjustable Floor Drains

FD-190-PR-60

Pronto!® PVC Adjustable Floor Drain w/Integrated Level

Model Number	Weight Lbs.	Str. Size	Outlet Size	Strainer	List Price
FD-192, 3, 4-PR5-60	5	5"(127)	2, 3, 4"	nickel bronze	\$452.50
FD-192, 3, 4-PR6-60	6	6"(152)	2, 3, 4"	nickel bronze	673.00
FD-192, 3, 4-PR7-60	7	7"(178)	2, 3, 4"	nickel bronze	759.50
FD-192, 3, 4-PR8-60	8	8"(203)	2, 3, 4"	nickel bronze	830.50







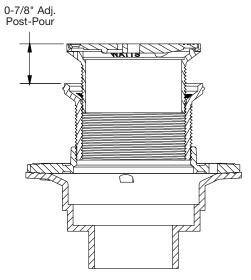


Chart A									
Strainer Size	Min.	Max.	Load Rating	Free Area Sq. In.					
5"(127)	2 1/2"(64)	4 1/4"(108)	MD	6 1/16"(154)					
6"(152)	2 1/2"(64)	4 1/4"(108)	LD	10 3/4"(273)					
7"(178)	2 5/8"(67)	4 3/8"(111)	LD	13 1/4"(337)					
8"(203)	2 3/4"(70)	4 1/2"(114)	MD	19"(483)					

Chart B					
Pipe	60				
Size	PVC				
2"(51)	4"(102)				
3"(76)	4"(102)				
4"(102)	4"(102)				

Options fo	r FD-190-PR-60 Series:				
Suffix	Description	List Price	Suffix	Description	List Price
-7	Trap Primer Tapping	No Add	-15	Strainer Extension (DD-50)	\$198.50
-8	Ball Float Backwater Valve	\$529.00	-G-1	4x9"Oval Nickel Bronze Funnel	1,223.00
-61	ABS Body w/Socket Outlet	142.00			
-F4-50	4" Round Cast Iron Funnel	251.50			
-F4-1	4" Round Nickel Bronze Funnel	600.00			
-F6-1	6" Round Nickel Bronze Funnel	876.50			
-G-50	4x9" Oval Cast Iron Funnel	593.00			

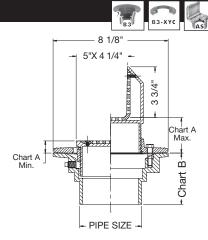


Consult factory for all applications outside of listed parameters.

Min. 13/16"

FD-100-AS		Floor Drain with Angle Strainer				
Model Number	Wt., Lbs.	Str. Size	Outlet Size	Strainer	List Price	
FD-102, 3, 4-AS	15	5"x4"	2,3,4"	nickel bronze	\$2,737.00	





îîî

9 9 9 FC-1

PD

WATTS

			Chart B								
			Pipe Size	No Hub	Push On	Female Thread	Inside Caulk	PVC/ ABS			
			2"	3 5/8"	4 1/4"	4 1/4"	4 1/2"	4"			
Chart A		3"	3 5/8"	4 1/4"	4 1/4"	4 1/2"	4"				
lin.	Max.		4"	3 5/8"	4 1/4"	4 1/4"	4 1/2"	4"			
/16"	3 1/4"		6"	3 1/2"	-	-	-	-			

FD-100-DD Floor Drain with Hub Funnel

Model Number	Weight (Lbs.)	Outlet Size	Strainer	List Price
FD-102, 3, 4-DD-50	7	2,3,4"	cast iron	\$635.50
FD-102, 3,4-DD-1	7	2,3,4"	nickel bronze	1,044.00



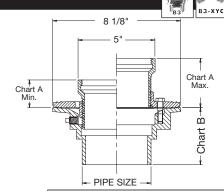
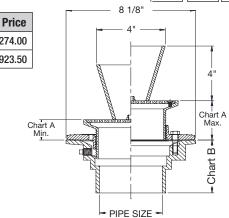


			Chart B					
		Pipe Size	No Hub	Push On	Female Thread	lnside Caulk	PVC/ ABS	
		2"	3 5/8"	4 1/4"	4 1/4"	4 1/2"	4"	
Chart A		3"	3 5/8"	4 1/4"	4 1/4"	4 1/2"	4"	
Min.	Max.	4"	3 5/8"	4 1/4"	4 1/4"	4 1/2"	4"	
1"	2 3/4"	6"	3 1/2"	-	-	-	-	

Options for FD-100 Series:									
Suffix	Description	List Price	Suffix	Description	List Price				
None	No Hub Outlet	No Add	-15	Strainer Extension (DD-50)	\$198.50				
Р	Push-On Outlet	No Add	-60	PVC Body w/Socket Outlet (2,3,4" Only)	No Add				
Т	Threaded Outlet	\$113.50	-61	ABS Body w/Socket Outlet (2,3,4" Only)	No Add				
Х	Inside Caulk	No Add	-F4-50	4" Round Cast Iron Funnel	251.50				
None	6" Outlet No Hub Only	169.50	-F4-1	4" Round Nickel Bronze Funnel	600.00				
-5	Sediment Bucket	152.00	-F6-1	6" Round Nickel Bronze Funnel	876.50				
-6	Vandal Proof	76.50	-G-50	4x9" Oval Cast Iron Funnel	593.00				
-7	Trap Primer Tapping	No Add	-G-1	4x9" Oval Nickel Bronze Funnel	1,223.00				
-8	Ball Float Backwater Valve (2,3,4" Only)	529.00	-S0	Side Outlet (2,3,4" Only)	307.00				
-13	Galvanized Body	274.50							

FD-100-EF	Flo	or Drain	with Roun	d Funnel	
Model Number	Weight (lbs.)	Str. Size	Outlet Size	Funnel	List F
		1			

FD-102, 3, 4-EF-1	9	5"	2,3,4"	nickel bronze	\$1,274.00
FD-102, 3, 4-EF-50	10	5"	2,3,4"	cast iron	923.50



111

FC-1

11

FC-

вз-хүс



		Chart B					
	Pipe Size	No Hub	Push On	Female Thread	lnside Caulk	PVC/ ABS	
	2"	3 5/8"	4 1/4"	4 1/4"	4 1/2"	4"	
	3"	3 5/8"	4 1/4"	4 1/4"	4 1/2"	4"	
Max.	4"	3 5/8"	4 1/4"	4 1/4"	4 1/2"	4"	
3 1/4"	6"	3 1/2"	-	-	-	-	

FD-100-EG

Floor Drain with Oval Funnel

Strainer Dia.

5"

Model Number	Weight (lbs.)	Str. Size	Outlet Size	Funnel	List Price
FD-102, 3, 4-EG-1	10	5"	2,3,4"	nickel bronze	\$1,897.00
FD-102, 3, 4-EG-50	10	5"	2,3,4"	cast iron	1,267.00



Chart A							
Min.	Max.						
7/8"	3 1/4"						
	Min.						

Chart A

Min.

7/8"

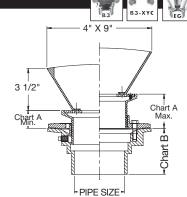


	Chart B											
Pipe Size	No Hub	Push On	Female Thread	Inside Caulk	PVC/ Abs							
2"	3 5/8"	4 1/4"	4 1/4"	4 1/2"	4"							
3"	3 5/8"	4 1/4"	4 1/4"	4 1/2"	4"							
4"	3 5/8"	4 1/4"	4 1/4"	4 1/2"	4"							
6"	3 1/2"	-	-	-	-							

Options for FD-100 Series:

Suffix	Description	List Price	Suffix	Description	List Price
None	No Hub Outlet	No Add	-13	Galvanized Body	\$274.50
Р	Push-On Outlet	No Add	-15	Strainer Extension (DD-50)	220.50
Т	Threaded Outlet	\$113.50	-60	PVC Body w/Socket Outlet (2, 3, 4" Only)	No Add
Х	Inside Caulk	No Add	-61	ABS Body w/Socket Outlet (2, 3, 4" Only)	No Add
None	6" Outlet No Hub Only	169.50	-F6-1	6" Round Nickel Bronze Funnel	876.50
-5	Sediment Bucket	152.00	-S0	Side Outlet (2, 3, 4" Only)	307.00
-6	Vandal Proof	76.50			
-7	Trap Primer Tapping	No Add			
-8	Ball Float Backwater Valve (2,3,4" Only)	529.00			



Consult factory for all applications outside of listed parameters.

FD-100-ER Floor Drai

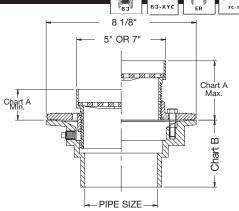
Fl	oor	Drain	with	Exten	Ided	Rim	Strai	ner
----	-----	-------	------	-------	------	-----	-------	-----

Model Number	Weight (lbs.)	Str. Size	Outlet Size	Strainer	List Price
FD-102, 3, 4-ER5	11	5"	2,3,4"	nickel bronze	\$1,455.00
FD-102, 3, 4-ER7	12	7"	2,3,4"	nickel bronze	1,564.00
FD-102, 3, 4-ER9	13	9"	2,3,4"	nickel bronze	2,193.00

E OF	

Chart A				
Strainer Dia.	Min.	Max.		
5"	1 1/2"	4"		
7"	2 1/2"	4"		
9"	2 1/2"	4"		

Chart B							
Pipe Size	No Hub	Push On	Female Thread	Inside Caulk	PVC/ Abs		
2"	3 5/8"	4 1/4"	4 1/4"	4 1/2"	4"		
3"	3 5/8"	4 1/4"	4 1/4"	4 1/2"	4"		
4"	3 5/8"	4 1/4"	4 1/4"	4 1/2"	4"		
6"	3 1/2"	-	-	-	-		



Ŷ

Ŷ

FD-10	00-FC
-------	-------

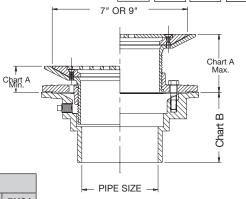
Floor Drain with Surface Membrane Clamp

Model Number	Weight (lbs.)	Str. Size	Outlet Size	Strainer	List Price
FD-102, 3, 4-FC7	15	7"	2,3,4"	nickel bronze	\$2,072.00
FD-102, 3, 4-FC9	18	9"	2,3,4"	nickel bronze	2,838.00



Chart A				
Strainer Dia.	Min.	Max.		
7"	2 1/4"	3 3/4"		
9"	2 1/4"	3 3/4"		

Chart B							
Pipe Size	No Hub	Push On	Female Thread	Inside Caulk	PVC/ ABS		
2"	3 5/8"	4 1/4"	4 1/4"	4 1/2"	4"		
3"	3 5/8"	4 1/4"	4 1/4"	4 1/2"	4"		
4"	3 5/8"	4 1/4"	4 1/4"	4 1/2"	4"		
6"	3 1/2"	-	-	-	-		

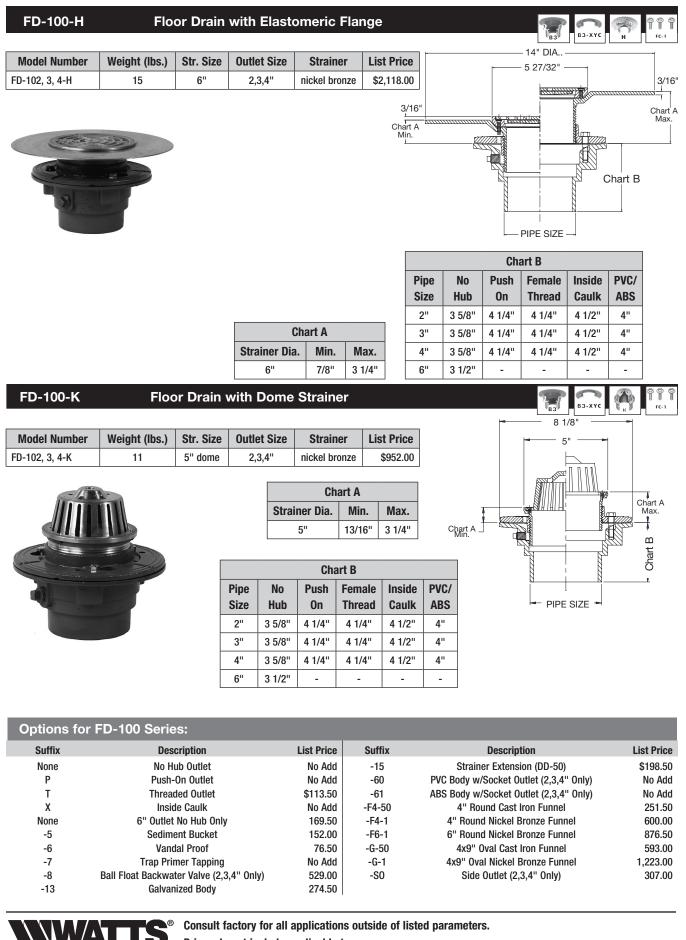


B3-XY

Options for FD-100 Series:

Suffix	Description	List Price	Suffix	Description	List Price
None	No Hub Outlet	No Add	-15	Strainer Extension (DD-50)	\$198.50
Р	Push-On Outlet	No Add	-60	PVC Body w/Socket Outlet (2,3,4" Only)	No Add
Т	Threaded Outlet	\$113.50	-61	ABS Body w/Socket Outlet (2,3,4" Only)	No Add
Х	Inside Caulk	No Add	-F4-50	4" Round Cast Iron Funnel	251.50
None	6" Outlet No Hub Only	169.50	-F4-1	4" Round Nickel Bronze Funnel	600.00
-5	Sediment Bucket	152.00	-F6-1	6" Round Nickel Bronze Funnel	876.50
-6	Vandal Proof	76.50	-G-50	4x9" Oval Cast Iron Funnel	593.00
-7	Trap Primer Tapping	No Add	-G-1	4x9" Oval Nickel Bronze Funnel	1,223.00
-8	Ball Float Backwater Valve (2,3,4" Only)	529.00	-S0	Side Outlet (2,3,4" Only)	307.00
-13	Galvanized Body	274.50			





Floor Drain with Square Heavy Duty Strainer

Model Number	Weight (lbs.)	Str. Size	Outlet Size	Strainer	List Price
FD-102, 3, 4-L5	10	5"x5"	2, 3, 4"	nickel bronze	\$1,049.00
FD-102, 3, 4-L5-4	11	5"x5"	2, 3, 4"	ductile iron	707.50
FD-102, 3, 4-L6	14	6"x6"	2, 3, 4"	nickel bronze	1,233.00
FD-102, 3, 4-L6-9	14	6"x6"	2, 3, 4"	NB hinged	1,619.00
FD-102, 3, 4-L8	16	8"x8"	2, 3, 4"	nickel bronze	1,735.00
FD-102, 3, 4-L8-9	16	8"x8"	2, 3, 4"	NB hinged	2,121.00

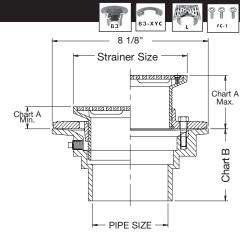




Chart A					
Strainer Min. Max.					
5"x5"	7/8"	3 1/4"			
6"x6"	1"	3 1/4"			
8"x8"	1 3/8"	3 5/8"			

Chart B						
Pipe Size	No Hub	Push On	Female Thread	Inside Caulk	PVC/ Abs	
2"	3 5/8"	4 1/4"	4 1/4"	4 1/2"	4"	
3"	3 5/8"	4 1/4"	4 1/4"	4 1/2"	4"	
4"	3 5/8"	4 1/4"	4 1/4"	4 1/2"	4"	
6"	3 1/2"	-	-	-	-	

FD-100-M

FD-100-L

Floor Drain with Square Strainer

Model Number	Weight (lbs.)	Str. Size	Outlet Size	Strainer	List Price
FD-102, 3, 4-M5	10	5"x5"	2, 3, 4"	nickel bronze	\$900.50
FD-102, 3, 4-M6	14	6"x6"	2, 3, 4"	nickel bronze	1,003.00
FD-102, 3, 4-M6-9	14	6"x6"	2, 3, 4"	NB hinged	1,392.00
FD-102, 3, 4-M8	16	8"x8"	2, 3, 4"	nickel bronze	1,460.00
FD-102, 3, 4-M8-9	16	8"x8"	2, 3, 4"	NB hinged	1,844.00



Options for FD-100 Series:

Options to	Options for FD-100 Series:							
Suffix	Description	List Price	Suffix	Description	List Price			
None	No Hub Outlet	No Add	-15	Strainer Extension (DD-50)	\$198.50			
Р	Push-On Outlet	No Add	-60	PVC Body w/Socket Outlet (2,3,4" Only)	No Add			
Т	Threaded Outlet	\$113.50	-61	ABS Body w/Socket Outlet (2,3,4" Only)	No Add			
Х	Inside Caulk	No Add	-F4-50	4" Round Cast Iron Funnel	251.50			
None	6" Outlet No Hub Only	169.50	-F4-1	4" Round Nickel Bronze Funnel	600.00			
-5	Sediment Bucket	152.00	-F6-1	6" Round Nickel Bronze Funnel	876.50			
-6	Vandal Proof	76.50	-G-50	4x9" Oval Cast Iron Funnel	593.00			
-7	Trap Primer Tapping	No Add	-G-1	4x9" Oval Nickel Bronze Funnel	1,223.00			
-8	Ball Float Backwater Valve (2,3,4" Only)	529.00	-S0	Side Outlet (2,3,4" Only)	307.00			
-13	Galvanized Body	274.50						

Chart A

Min.

7/8"

1"

1 3/8"

Max.

3 1/4'

3 1/4'

3 5/8'

Strainer

5"x5"

6"x6" 8"x8"

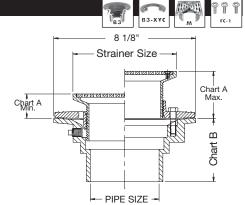
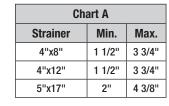


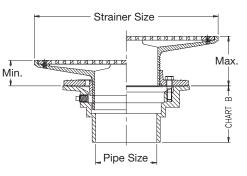
	Chart B								
PipeNoSizeHub		Push On	Female Thread	Inside Caulk	PVC/ Abs				
2"	3 5/8"	4 1/4"	4 1/4"	4 1/2"	4"				
3"	3 5/8"	4 1/4"	4 1/4"	4 1/2"	4"				
4"	3 5/8"	4 1/4"	4 1/4"	4 1/2"	4"				
6"	3 1/2"	-	-	-	-				

FD-100-RS

Floor Drain with Rectangular Strainer

Model Number List Price Weight (lbs.) Str. Size **Outlet Size** Strainer FD-102, 3, 4-RS48 12 4"x8" 2, 3, 4" nickel bronze \$1,480.00 FD-102, 3, 4-RS412 14 4"x12" 2, 3, 4" nickel bronze 1,787.00 FD-102, 3, 4-RS517 2,136.00 24 5"x17" 2, 3, 4" nickel bronze





B3

8

B3-XYC

99

F.C.

ominiume

RS



	Chart B								
Pipe Size	No Hub	Push Female On Thread		lnside Caulk	PVC/ Abs				
2"	3 5/8"	4 1/4"	4 1/4"	4 1/2"	4"				
3"	3 5/8"	4 1/4"	4 1/4"	4 1/2"	4"				
4"	3 5/8"	4 1/4"	4 1/4"	4 1/2"	4"				
6"	3 1/2"	-	-	-	-				

FD-100-VD

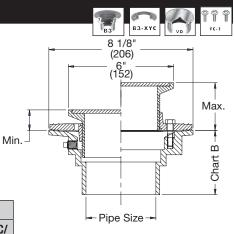
Floor Drain with Round Hinged Solid Cover

Model Number	Weight (lbs.)	Str. Size	Outlet Size	Strainer	List Price
FD-102, 3, 4-VD	15	6"	2,3,4"	nickel bronze	\$1,217.00



Chart A					
Strainer Min. Max.					
6"	13/16"	3 1/4"			

	Chart B								
Pipe Size	No Hub	Push On	Female Thread	lnside Caulk	PVC/ Abs				
2"	3 5/8"	4 1/4"	4 1/4"	4 1/2"	4"				
3"	3 5/8"	4 1/4"	4 1/4"	4 1/2"	4"				
4"	3 5/8"	4 1/4"	4 1/4"	4 1/2"	4"				
6"	3 1/2"	-	-	-	-				



Options for FD-100 Series:

Suffix	Description	List Price	Suffix	Description	List Price
None	No Hub Outlet	No Add	-15	Strainer Extension (DD-50)	\$198.50
Р	Push-On Outlet	No Add	-60	PVC Body w/Socket Outlet (2,3,4" Only)	No Add
Т	Threaded Outlet	\$113.50	-61	ABS Body w/Socket Outlet (2,3,4" Only)	No Add
Х	Inside Caulk	No Add	-F4-50	4" Round Cast Iron Funnel	251.50
None	6" Outlet No Hub Only	169.50	-F4-1	4" Round Nickel Bronze Funnel	600.00
-5	Sediment Bucket	152.00	-F6-1	6" Round Nickel Bronze Funnel	876.50
-6	Vandal Proof	76.50	-G-50	4x9" Oval Cast Iron Funnel	593.00
-7	Trap Primer Tapping	No Add	-G-1	4x9" Oval Nickel Bronze Funnel	1,223.00
-8	Ball Float Backwater Valve (2,3,4" Only)	529.00	-S0	Side Outlet (2,3,4" Only)	307.00
-13	Galvanized Body	274.50			



Consult factory for all applications outside of listed parameters.

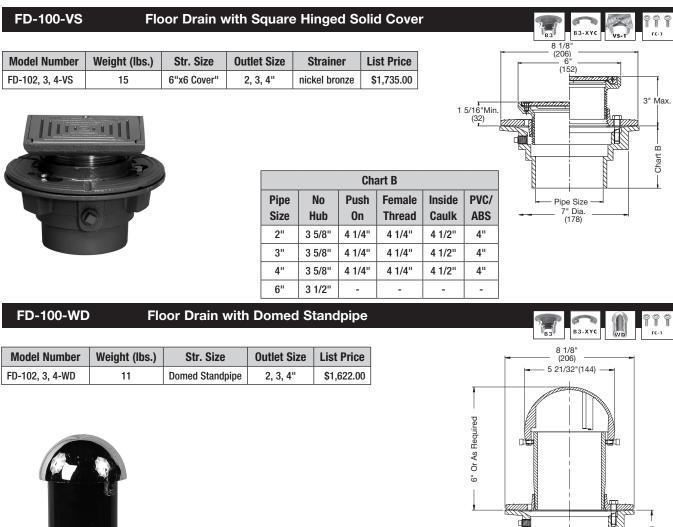




Chart B								
Pipe Size	No Hub	PushFemaleOnThread		lnside Caulk	PVC/ Abs			
2"	3 5/8"	4 1/4"	4 1/4"	4 1/2"	4"			
3"	3 5/8"	4 1/4"	4 1/4"	4 1/2"	4"			
4"	3 5/8"	4 1/4"	4 1/4"	4 1/2"	4"			
6"	3 1/2"	-	-	-	-			

Options for FD-100 Series:

Suffix	Description	List Price	Suffix	Description	List Price
None	No Hub Outlet	No Add	-15	Strainer Extension (DD-50)	\$198.50
Р	Push-On Outlet	No Add	-60	PVC Body w/Socket Outlet (2,3,4" Only)	No Add
Т	Threaded Outlet	\$113.50	-61	ABS Body w/Socket Outlet (2,3,4" Only)	No Add
Х	Inside Caulk	No Add	-F4-50	4" Round Cast Iron Funnel	251.50
None	6" Outlet No Hub Only	169.50	-F4-1	4" Round Nickel Bronze Funnel	600.00
-5	Sediment Bucket	152.00	-F6-1	6" Round Nickel Bronze Funnel	876.50
-6	Vandal Proof	76.50	-G-50	4x9" Oval Cast Iron Funnel	593.00
-7	Trap Primer Tapping	No Add	-G-1	4x9" Oval Nickel Bronze Funnel	1,223.00
-8	Ball Float Backwater Valve (2,3,4" Only)	529.00	-S0	Side Outlet (2,3,4" Only)	307.00
-13	Galvanized Body	274.50			

Consult factory for all applications outside of listed parameters. Prices do not include applicable taxes.

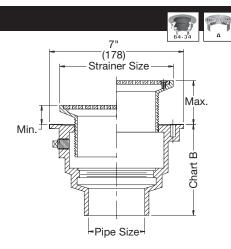


- Pipe Size

Chart B

FD-200-A Floor Drain with Round Strainer

Model Number	Weight (lbs.)	Str. Size	Outlet Size	Strainer	List Price
FD-202, 3, 4-A5	8	5"	2, 3, 4"	nickel bronze	\$602.00
FD-202, 3, 4-A6	9.5	6"	2, 3, 4"	nickel bronze	738.00
FD-202, 3, 4-A7	12	7"	2, 3, 4"	nickel bronze	865.00
FD-202, 3, 4-A8	16	8"	2, 3, 4"	nickel bronze	1,309.00
FD-202, 3, 4-A10	20	10"	2, 3, 4"	nickel bronze	1,635.00



PVC/ ABS 4" 4" 4"



Chart A						
Strainer	Min.	Max.			Cha	rt B
5"	7/16"	2 1/4"		Pipe	No	Push
6"	5/8"	2 1/4"		Size	Hub	On
7"	11/16"	2 1/4"		2"	4 3/4"	5 1/2"
8"	3/4"	2 3/4		3"	4 3/4"	5 1/2"
10"	1"	2 1/4		4"	4 3/4"	5 1/2"

FD)-20	0-	В
----	------	----	---

Floor Drain with Round Heavy Duty Strainer

Model Number	Weight (lbs.)	Str. Size	Outlet Size	Strainer	List Price
FD-202, 3, 4-B5-4	13	5"	2, 3, 4"	ductile iron	\$581.50
FD-202, 3, 4-B5	8	5"	2, 3, 4"	nickel bronze	743.50
FD-202, 3, 4-B6	9.5	6"	2, 3, 4"	nickel bronze	1,027.00
FD-202, 3, 4-B8	16	8"	2, 3, 4"	nickel bronze	1,392.00
FD-202, 3, 4-B10	20	10"	2, 3, 4"	nickel bronze	2,239.00



Chart A					
Strainer Min. Max.					
5"	1"	2 1/4"			
6"	1"	2 1/4"			
8"	1 7/16"	2 3/4			
10"	1"	2 1/4			

		78)	94-34 B
↓ Min. ⊥	- Pipe	Size	Max.
01	D.		

[Chart B						
	Pipe No Push PVC/ Size Hub On ABS						
ľ	2"	4 3/4"	5 1/2"	4"			
Ì	3"	4 3/4"	5 1/2"	4"			
	4"	4 3/4"	5 1/2"	4"			

Options for	Options for FD-200 Series:								
Suffix	Description	List Price	Suffix	Description	List Price				
None	No Hub Outlet	No Add	-15	Strainer Extension (DD-50)	\$198.50				
Р	Push-On Outlet	No Add	-60	PVC Body w/Socket Outlet	No Add				
Х	Inside Caulk	No Add	-61	ABS Body w/Socket Outlet	No Add				
-5	Sediment Bucket	\$152.00	-F4-50	4" Round Cast Iron Funnel	251.50				
-6	Vandal Proof	76.50	-F4-1	4" Round Nickel Bronze Funnel	600.00				
-7	Trap Primer Tapping	No Add	-F6-1	6" Round Nickel Bronze Funnel	876.50				
-8 -13	Ball Float Backwater Valve (2,3,4" Only) Galvanized Body	529.00 274.50	-G-50 -G-1	4x9" Oval Cast Iron Funnel 4x9" Oval Nickel Bronze Funnel	593.00 1,223.00				

Consult factory for all applications outside of listed parameters. Prices do not include applicable taxes

Adjustable Floor Drains

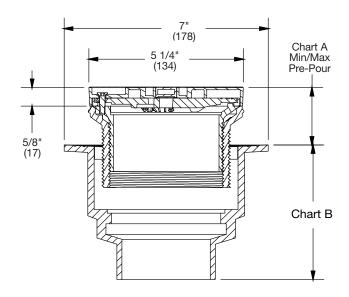
FD-290-PR

Pronto![®] Cast Iron Adjustable Floor Drain w/Integrated Level

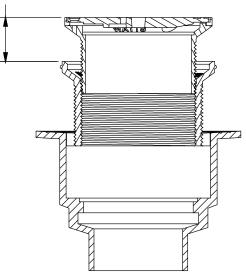
Model Number	Weight Lbs.	Str. Size	Outlet Size	Strainer	List Price
FD-292, 3, 4-PR5	13	5"(127)	2, 3, 4"	nickel bronze	\$734.00
FD-292, 3, 4-PR6	15	6''(152)	2, 3, 4"	nickel bronze	885.50
FD-292, 3, 4-PR7	17	7"(178)	2, 3, 4"	nickel bronze	1,109.00
FD-292, 3, 4-PR8	20	8"(203)	2, 3, 4"	nickel bronze	1,390.00











TS[®]

Chart A							
Strainer Size	Min.	Max.	Load Rating	Free Area Sq. In			
5"(127)	1 1/2"(38)	3 1/4"(83)	MD	6 1/16"(154)			
6"(152)	1 1/2"(38)	3 1/4"(83)	LD	10 3/4"(273)			
7"(178)	1 9/16"(40)	3 5/16"(84)	LD	13 1/4"(337)			
8''(203)	1 11/16"(43)	3 7/16"(87)	MD	19"(483)			

Chart	В

Pipe Size	Std. No Hub	P Push On	60/61 PVC/ ABS
2"(51)	4 1/2"(114)	5 1/2"(140)	4"(102)
3"(76)	4 1/2"(114)	5 1/2"(140)	4"(102)
4"(102)	4 1/2"(114)	5 1/2"(140)	4"(102)

Options for FD-290-PR Series							
Suffix	Description	List Price	Suffix	Description	List Price		
None	No Hub Outlet	No Add	-15	Strainer Extension (DD-50)	\$198.50		
Р	Push-On Outlet	No Add	-F4-50	4" Round Cast Iron Funnel	251.50		
Т	Threaded Outlet	\$113.50	-F4-1	4" Round Nickel Bronze Funnel	600.00		
Х	Inside Caulk	No Add	-F6-1	6" Round Nickel Bronze Funnel	876.50		
None	6" Outlet No Hub Only	169.50	-G-50	4x9" Oval Cast Iron Funnel	593.00		
-7	Trap Primer Tapping	No Add	-G-1	4x9" Oval Nickel Bronze Funnel	1,223.00		
-8	Ball Float Backwater Valve (2, 3, 4" Only)	529.00					
-13	Galvanized Body	274.50					

Adjustable Floor Drains

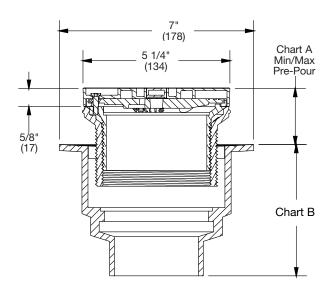
FD-290-PR-60

Pronto!® PVC Adjustable Floor Drain w/Integrated Level

Model Number	Weight Lbs.	Str. Size	Outlet Size	Strainer	List Price
FD-292, 3, 4-PR5-60	4	5"(127)	2, 3, 4"	nickel bronze	\$416.00
FD-292, 3, 4-PR6-60	5	6"(152)	2, 3, 4"	nickel bronze	603.00
FD-292, 3, 4-PR7-60	6	7"(178)	2, 3, 4"	nickel bronze	714.00
FD-292, 3, 4-PR8-60	7	8"(203)	2, 3, 4"	nickel bronze	774.00







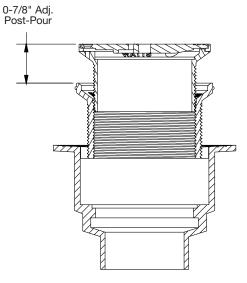


Chart A						
Strainer Size			Load Rating	Free Area Sq. In		
5"(127)	1 1/2"(38)	3 1/4"(83)	MD	6 1/16"(154)		
6"(152)	1 1/2"(38)	3 1/4"(83)	LD	10 3/4"(273)		
7"(178)	1 9/16"(40)	3 5/16"(84)	LD	13 1/4"(337)		
8''(203)	1 11/16"(43)	3 7/16"(87)	MD	19"(483)		

Chart I	B
---------	---

Pipe Size	60 PVC
2"(51)	4 1/2"(114)
3"(76)	4 1/2"(114)
4''(102)	4 1/2"(114)

Options for	FD-290-PR-60 Series				
Suffix	Description	List Price	Suffix	Description	List Price
-7	Trap Primer Tapping	No Add	-G-1	4x9" Oval Nickel Bronze Funnel	\$1,223.00
-8	Ball Float Backwater Valve	\$529.00			
-61	ABS Body w/Socket Outlet	142.00			
-F4-50	4" Round Cast Iron Funnel	251.50			
F4-1	4" Round Nickel Bronze Funnel	600.00			
-F6-1	6" Round Nickel Bronze Funnel	876.50			
-G-50	4x9" Oval Cast Iron Funnel	593.00			
-15	Strainer Extension (DD-50)	198.50			



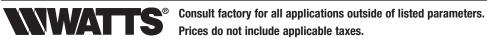
®

Consult factory for all applications outside of listed parameters.

FD-200-AS	i Fl	oor Drai	n with An	gle Strainer								
Model Number	Weight (lbs.)	Str. Size	Outlet Size	Strainer	List Price				-	(17	B)	B4-34 4AS
FD-202, 3, 4-AS	8	5"x4"	2, 3, 4"	nickel bronze	\$2,649.0					-5"x4 1/4	["] -	
								Min		Pipe S	Size -	3 3/4" (94) Max.
								Charl	B			
						Р	ipe I	No	Push	PVC/		
			Char	+ A				lub	On	ABS		
			Min.	Max					5 1/2" 5 1/2"	4" 4"		
			13/16"	3 1/4"		-			5 1/2"	4"		
FD-200-DD	EV	Drai	n with Hul	- Funnal						J		
FD-200-DD		Jor Drail		5 Funner								B4-34
Model Number	Weight (lbs.)) Str. Size	e Outlet Siz	e Strainer	List Pr	ice		-		— 7"(178)		-
FD-202, 3, 4-DD-5 FD-202, 3, 4-DD-1		N/A N/A	2, 3, 4" 2, 3, 4"	cast iron	\$547 e 955					—5"(127 —)	
							1"(2: 1"(2:	5) 222 22				2 3/4"(70)
						Cha	art B			Pipe Siz	e 🛏	
					Pipe Size	No Hub	Push On	PVC ABS				
			Char			4 3/4"	_	-	_			
			Min. 13/16"	Max 3 1/4"		1 3/4" 1 3/4"	-	-	_			
			13/10	5 1/4		r J/4	51/2	4				
Options for	r FD-200 Sei	ries:										
Suffix		escription		List Price	Suffix				Descri	-		List Price
None P		Hub Outlet sh-On Outlet		No Add No Add	-15 -60					sion (DD- locket Ou		\$198.50 No Add
Р Х		side Caulk		No Add	-60 -61					ocket Ou Socket Ou		No Ado No Ado
-5	Sedi	iment Bucke	t	\$152.00	-F4-50			4" Rou	ind Cas	t Iron Fun	nel	251.50
-6		andal Proof		76.50	-F4-1					Bronze F		600.00
-7 -8	I rap I Ball Float Back	Primer Tappii water Valve (No Add 529.00	-F6-1 -G-50		6			Bronze F t Iron Fun		876.50 593.00
-13	Galv	anized Body		274.50	-G-1		4 Sted par	x9" Ova	al Nicke	l Bronze I		1,223.00

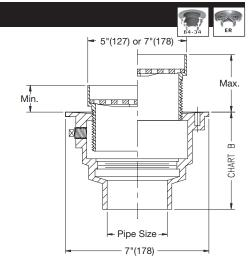
Consult factory for all applications outside of listed parameters. Prices do not include applicable taxes.

FD-200-EF	Flo	or Drain	with Rour	nd Funnel						7" 84.34
Model Number	Weight (lbs.)	Str. Size	Outlet Size	Funnel	List Price	•			-	(178) 4" (102)
FD-202, 3, 4-EF-1	9	5"	2, 3, 4"	nickel bronze	\$1,186.00	_				
FD-202, 3, 4-EF-50	10	5"	2, 3, 4"	nickel bronze	835.50	-				
								یا Min. ^{_1}		Pipe Size =-
	A. C. A.				[Cha	rt B		
						Pipe	No	Push	PVC/	
						Size	Hub	On	ABS	
				Chart A		2"	4 3/4"	5 1/2"	4"	
			Strainer D		Max.	3"	4 3/4"	5 1/2"	4"	
			5"	7/16"	1 5/8"	4"	4 3/4"	5 1/2"	4"	
FD-200-EG	Flo	or Drain	with Oval	Funnel						B4-34 EG
Model Number	Weight (lbs.)) Str. Size	Outlet Size	Funnel	List Pric	ce				- 4" x 9"
D-202, 3, 4-EG-1	10	5"	2, 3, 4"	nickel bronz	e \$1,809.	00				
								3 1/2" (89)		Max.
3										→ Pipe Size
3							Cha	rt B		
						Pipe	No	Push	PVC/	7"
				Chart A		Size	No Hub	Push On	PVC/ ABS	7"
			Strainer D	Chart A ia. Min.	Max	-	No Hub 4 3/4"	Push 0n 5 1/2"	PVC/	7"
			Strainer D 5"	ia. Min.	Max. 1 5/8"	Size 2"	No Hub	Push On	PVC/ ABS 4"	7"
Options for	FD-200 Seri	es:		ia. Min.		Size 2" 3"	No Hub 4 3/4" 4 3/4"	Push 0n 5 1/2" 5 1/2"	PVC/ ABS 4" 4"	7"
Options for Suffix		es: scription		ia. Min.		Size 2" 3"	No Hub 4 3/4" 4 3/4"	Push 0n 5 1/2" 5 1/2"	PVC/ ABS 4" 4"	7"
Suffix None	De: No H	scription Hub Outlet		ia. Min. 7/16" List Price No Add	1 5/8" Suffix -15	Size 2" 3"	No Hub 4 3/4" 4 3/4" 4 3/4" 5 3/4"	Push 0n 5 1/2" 5 1/2" 5 1/2" 5 1/2" Description Description	PVC/ ABS 4" 4" 4" stion	7" (178) List Pri -50) \$198.
Suffix None P	De: No H Push	scription Hub Outlet 1-On Outlet		ia. Min. 7/16" List Price No Add No Add	1 5/8" Suffix -15 -60	Size 2" 3"	No Hub 4 3/4" 4 3/4" 4 3/4" 4 3/4" Strain PVC	Push 0n 5 1/2" 5 1/2" 5 1/2" 5 1/2" Description Description Body w/S	PVC/ ABS 4" 4" 4" stion sion (DD oocket Ou	7" (178) List Pri -50) \$198. rtlet No A
Suffix None P X	De: No H Push Insi	scription Hub Outlet n-On Outlet ide Caulk		ia. Min. 7/16" List Price No Add No Add No Add	1 5/8" Suffix -15 -60 -61	Size 2" 3"	No Hub 4 3/4" 4 3/4" 4 3/4" 4 3/4" Strain PVC ABS	Push On 5 1/2" 5 1/2" 5 1/2" Description Description Body w/S Body w/S	PVC/ ABS 4" 4" 4" stion sion (DD ocket Ou ocket Ou	7" (178) List Pri -50) \$198. Itlet No A Itlet No A
Suffix None P	De No H Push Insi Sedin	scription Hub Outlet 1-On Outlet		ia. Min. 7/16" List Price No Add No Add	1 5/8" Suffix -15 -60	Size 2" 3"	No Hub 4 3/4" 4 3/4" 4 3/4" 4 3/4" Strain PVC ABS	Push 0n 5 1/2" 5 1/2" 5 1/2" 5 1/2" Description Description Body w/S	PVC/ ABS 4" 4" 4" stion sion (DD ocket Ou ocket Ou	7" (178) List Pri -50) \$198. Itlet No A Itlet No A
Suffix None P X -5	De No H Push Insi Sedin Van	scription Hub Outlet n-On Outlet ide Caulk nent Bucket ndal Proof	5"	ia. Min. 7/16" List Price No Add No Add No Add \$152.00	1 5/8" Suffix -15 -60 -61	Size 2" 3"	No Hub 4 3/4" 4 3/4" 4 3/4" 4 3/4" Strain PVC ABS	Push On 5 1/2" 5 1/2" 5 1/2" Description Description Body w/S Body w/S	PVC/ ABS 4" 4" 4" stion sion (DD ocket Ou ocket Ou	7" (178) List Pri -50) \$198. Itlet No A Itlet No A
Suffix None P X -5 -6	De No H Push Ins Sedin Van Trap Pr Ball Float Backw	scription Hub Outlet n-On Outlet ide Caulk nent Bucket ndal Proof rimer Tapping	5"	ia. Min. 7/16" List Price No Add No Add No Add \$152.00 76.50	1 5/8" Suffix -15 -60 -61	Size 2" 3"	No Hub 4 3/4" 4 3/4" 4 3/4" 4 3/4" Strain PVC ABS	Push On 5 1/2" 5 1/2" 5 1/2" Description Description Body w/S Body w/S	PVC/ ABS 4" 4" 4" stion sion (DD ocket Ou ocket Ou	7" (178) List Pri -50) \$198. Itlet No A Itlet No A



Floor Drain with Extended Rim Strainer

Model Number	Weight (lbs.)	Str. Size	Outlet Size	Strainer	List Price
FD-202, 3, 4-ER5	11	5"	2, 3, 4"	nickel bronze	\$1,367.00
FD-202, 3, 4-ER7	12	7"	2, 3, 4"	nickel bronze	1,476.00
FD-202, 3, 4, ER9	13	9"	2, 3, 4"	nickel bronze	1,881.00





FD-200-ER

				, c		
rt A			Pipe N Size H			
Min.	Max.					
1 3/4"	3"		2"	4 3/		
1 3/4"	3"		3"	4 3/		
1 3/4"	3"		4"	4 3/		
	Min. 1 3/4" 1 3/4"	Min. Max. 1 3/4" 3" 1 3/4" 3"	Min. Max. 1 3/4" 3" 1 3/4" 3"	Min. Max. 1 3/4" 3" 1 3/4" 3"		

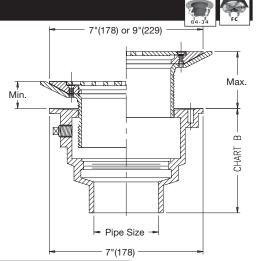
	Chart B						
Pipe Size	No Hub						
2"	4 3/4"	5 1/2"	4"				
3"	4 3/4"	5 1/2"	4"				
4"	4 3/4"	5 1/2"	4"				

Chart B

FD-200-FC

Floor Drain with Surface Membrane Clamp

Model Number	Weight (lbs.)	Str. Size	Outlet Size	Strainer	List Price
FD-202, 3, 4-FC7	15	7"	2, 3, 4"	nickel bronze	\$1,983.00
FD-202, 3, 4-FC9	16	9"	2, 3, 4"	nickel bronze	2,750.00



PVC/ ABS

4"

4"

4"

Cha]	Pipe Size	No Hub	Push On		
Strainer Dia.	Min.	Max.		2"	4 3/4"	5 1/2"
7"	1 1/2"	2 3/4"		3"	4 3/4"	5 1/2"
9"	1 1/2"	2 3/4"		4"	4 3/4"	5 1/2"

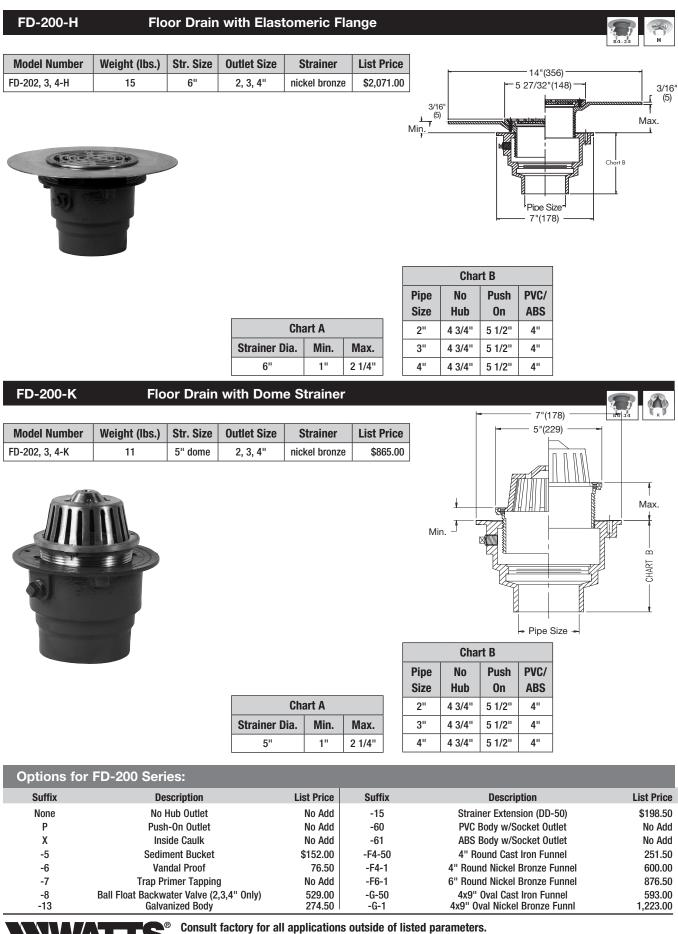
Options for FD-200 Series:

Sales and

Suffix	Description	List Price	Suffix	Description	List Price
None	No Hub Outlet	No Add	-15	Strainer Extension (DD-50)	\$198.50
Р	Push-On Outlet	No Add	-60	PVC Body w/Socket Outlet	No Add
Х	Inside Caulk	No Add	-61	ABS Body w/Socket Outlet	No Add
-5	Sediment Bucket	\$152.00	-F4-50	4" Round Cast Iron Funnel	251.50
-6	Vandal Proof	76.50	-F4-1	4" Round Nickel Bronze Funnel	600.00
-7	Trap Primer Tapping	No Add	-F6-1	6" Round Nickel Bronze Funnel	876.50
-8	Ball Float Backwater Valve (2,3,4" Only)	529.00	-G-50	4x9" Oval Cast Iron Funnel	593.00
-13	Galvanized Body	274.50	-G-1	4x9" Oval Nickel Bronze Funnl	1,223.00

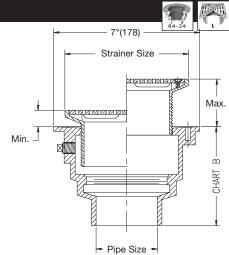
Consult factory for all applications outside of listed parameters.





FD-200-L Floor Drain with Square Heavy Duty Strainer

Model Number	Weight (lbs.)	Str. Size	Outlet Size	Strainer	List Price
FD-202, 3, 4-L5	10	5" Sq.	2, 3, 4"	nickel bronze	\$961.50
FD-202, 3, 4-L5-4	11	5" Sq.	2, 3, 4"	ductile iron	621.50
FD-202, 3, 4-L6	14	6" Sq.	2, 3, 4"	nickel bronze	1,146.00
FD-202, 3, 4-L6-9	14	6" Sq.	2, 3, 4"	NB hinged	1,532.00
FD-202, 3, 4-L8	16	8" Sq.	2, 3, 4"	nickel bronze	1,497.00
FD-202, 3, 4-L8-9	16	8" Sq.	2, 3, 4"	NB hinged	2,033.00





Pipe		art A	Ch
Size	Max.	Min.	Strainer Dia.
2"	2 5/16"	1 1/2"	5"x5"
3"	2 5/16"	1 1/2"	6"x6"
4"	2 3/4"	1 1/2"	8"x8"

1	Chart B						
	Pipe Size	No Hub	Push On	PVC/ Abs			
	2"	4 3/4"	5 1/2"	4"			
	3"	4 3/4"	5 1/2"	4"			
	4"	4 3/4"	5 1/2"	4"			

FD-200-M

Floor Drain with Square Strainer

Model Number	Weight (lbs.)	Str. Size	Outlet Size	Strainer	List Price
FD-202, 3, 4-M5	10	5" Sq.	2, 3, 4"	nickel bronze	\$900.50
FD-202, 3, 4-M6	14	6" Sq.	2, 3, 4"	nickel bronze	1,003.00
FD-202, 3, 4-M6-9	14	6" Sq.	2, 3, 4"	NB hinged	1,132.00
FD-202, 3, 4-M8	16	8" Sq.	2, 3, 4"	nickel bronze	1,460.00
FD-202, 3, 4-M8-9	16	8" Sq.	2, 3, 4"	NB hinged	1,844.00

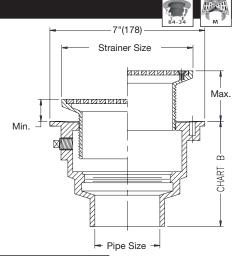




				Chart B			
Ch	Chart A				No	Push	PVC/
Strainer Dia.	Min.	Max.		Size	Hub	On	ABS
5"x5"	1 1/2"	2 5/16"		2"	4 3/4"	5 1/2"	4"
6"x6"	1 1/2"	2 5/16"		3"	4 3/4"	5 1/2"	4"
8"x8"	1 1/2"	2 3/4"		4"	4 3/4"	5 1/2"	4"

0	otions	for I	FD-2	00	Series:
-					

Options for PD-200 Series.								
Suffix	Description	List Price	Suffix	Description	List Price			
None	No Hub Outlet	No Add	-15	Strainer Extension (DD-50)	\$198.50			
Р	Push-On Outlet	No Add	-60	PVC Body w/Socket Outlet	No Add			
Х	Inside Caulk	No Add	-61	ABS Body w/Socket Outlet	No Add			
-5	Sediment Bucket	\$152.00	-F4-50	4" Round Cast Iron Funnel	251.50			
-6	Vandal Proof	76.50	-F4-1	4" Round Nickel Bronze Funnel	666.00			
-7	Trap Primer Tapping	No Add	-F6-1	6" Round Nickel Bronze Funnel	876.50			
-8 -13	Ball Float Backwater Valve (2,3,4" Only) Galvanized Body	529.00 274.50	-G-50 -G-1	4x9" Oval Cast Iron Funnel 4x9" Oval Nickel Bronze Funnl	593.00 1,223.00			

Consult factory for all applications outside of listed parameters.

On-Grade Finished Area Floor Drains

FD-200-RS Floor Drain with Rectangular Strainer RS **Model Number** Weight (lbs.) Str. Size **Outlet Size** Strainer **List Price** Strainer Size FD-202, 3, 4-RS48 12 4"x8" 2, 3, 4" nickel bronze \$1,392.00 априяния 1,699.00 FD-202, 3, 4-RS412 14 4"x12" 2, 3, 4" nickel bronze Канинини Max. FD-202, 3, 4-RS517 24 5"x17" 2, 3, 4" nickel bronze 2,048.00 Min. × ģ CHART //[[=]] [[=]] \ - Pipe Size -7"(178) **Chart B Chart A** Pipe No Push PVC/ Hub 0n ABS Min. Size Strainer Max. 4 3/4" 4" 4"x8" 1 1/2" 2 3/4" 2" 5 1/2" 4"x12" 1 1/2" 3" 3" 4 3/4" 5 1/2" 4" 5"x17" 1 1/2" 4" 4 3/4" 5 1/2" 4" 3 1/2" FD-200-VD Floor Drain with Round Hinged Solid Cover 7"(178) **Model Number** Weight (lbs.) Str. Size **Outlet Size** Strainer **List Price** 6"(152) FD-202, 3, 4-VD 15 6" cover 2, 3, 4" nickel bronze \$1,128.00 Лах. ľ Chart B



WWATTS®

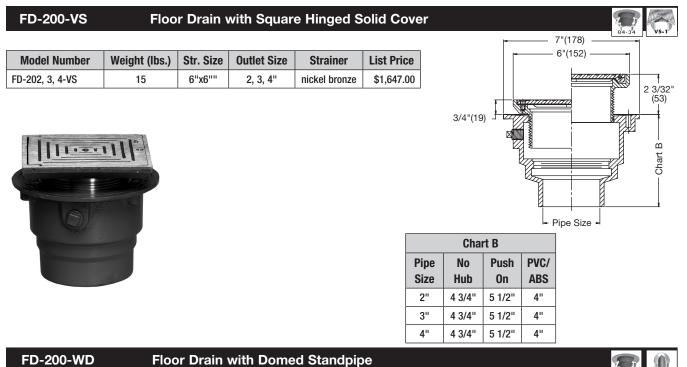
Min.
Chart B

Glidit D						
Pipe	No	Push	PVC/			
Size	Hub	On	ABS			
2" 4 3/4"		5 1/2"	4"			
3"	4 3/4"	5 1/2"	4"			
4"	4 3/4"	5 1/2"	4"			

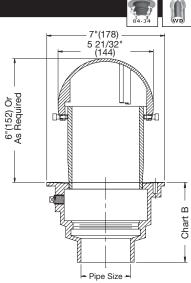
Options for	or FD-200 Series:				
Suffix	Description	List Price	Suffix	Description	List Price
None	No Hub Outlet	No Add	-15	Strainer Extension (DD-50)	\$198.50
Р	Push-On Outlet	No Add	-60	PVC Body w/Socket Outlet	No Add
Х	Inside Caulk	No Add	-61	ABS Body w/Socket Outlet	No Add
-5	Sediment Bucket	\$152.00	-F4-50	4" Round Cast Iron Funnel	251.50
-6	Vandal Proof	76.50	-F4-1	4" Round Nickel Bronze Funnel	666.00
-7	Trap Primer Tapping	No Add	-F6-1	6" Round Nickel Bronze Funnel	876.50
-8 -13	Ball Float Backwater Valve (2,3,4" Only) Galvanized Body	529.00 274.50	-G-50 -G-1	4x9" Oval Cast Iron Funnel 4x9" Oval Nickel Bronze Funnl	593.00 1,223.00

Consult factory for all applications outside of listed parameters.

On-Grade Finished Area Floor Drains



Model Number	Weight (lbs.)	Strainer Type	Outlet Size	List Price
FD-202, 3, 4-WD	11	domed standpipe	2, 3, 4"	\$1,448.00



	Cha	rt B	
Pipe	No	Push	PVC/
Size	Hub	On	ABS
2"	4 3/4"	5 1/2"	4"
3"	4 3/4"	5 1/2"	4"
4"	4 3/4"	5 1/2"	4"

Options for	or FD-200 Series:				
Suffix	Description	List Price	Suffix	Description	List Price
None	No Hub Outlet	No Add	-15	Strainer Extension (DD-50)	\$198.50
Р	Push-On Outlet	No Add	-60	PVC Body w/Socket Outlet	No Add
Х	Inside Caulk	No Add	-61	ABS Body w/Socket Outlet	No Add
-5	Sediment Bucket	\$152.00	-F4-50	4" Round Cast Iron Funnel	251.50
-6	Vandal Proof	76.50	-F4-1	4" Round Nickel Bronze Funnel	666.00
-7	Trap Primer Tapping	No Add	-F6-1	6" Round Nickel Bronze Funnel	876.50
-8	Ball Float Backwater Valve (2,3,4" Only)	529.00	-G-50	4x9" Oval Cast Iron Funnel	593.00
-13	Galvanized Body	274.50	-G-1	4x9" Oval Nickel Bronze Funnl	1,223.00

Consult factory for all applications outside of listed parameters.

On-Grade Finished Area Floor Drains

FD-230-A

Combined Floor Drain/Cleanout with Integral Trap

Model Number	Weight (lbs.)	Str. Size	Outlet Size	Strainer	List Price
FD-232, 3, 4-A5	57	5"	2, 3, 4"	nickel bronze	\$2,486.00
FD-232, 3, 4-A6	58	6"	2, 3, 4"	nickel bronze	2,640.00
FD-232, 3, 4-A7	60	7"	2, 3, 4"	nickel bronze	2,779.00
FD-232, 3, 4-M5	60	5"	2, 3, 4"	nickel bronze	2,591.00
FD-232, 3, 4-M6	60	6"	2, 3, 4"	nickel bronze	2,529.00

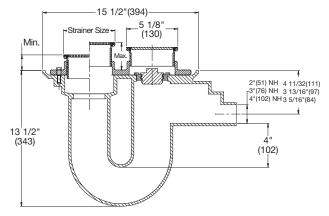




Chart A							
Str. Size Min. Max.							
5" Dia.	1 7/16"	2 1/4"					
6" Dia.	1 9/16"	2 3/8"					
7" Dia.	11/16"	3 1/4"					
5" Sq.	7/8"	3 1/4"					
6" Sq.	1"	3 1/4"					

Options for	Options for FD-230 Series:							
Suffix	Description	List Price	Suffix	Description	List Price			
-7	Trap Primer Tapping	\$211.00	-F6-1	6" Round Nickel Bronze Funnel	\$876.50			
-15 -F4-50 -F4-1	Strainer Extension (DD-50) 4" Round Cast Iron Funnel 4" Round Nickel Bronze Funnel	198.50 251.50 600.00	-G-50 -G-1	4x9" Oval Cast Iron Funnel 4x9" Oval Nickel Bronze Funnl	593.00 1,223.00			

FD-240 Prison Cell Floor Drain

Model Number	Weight (lbs.)	Str. Size	Outlet Size	Strainer	List Price
FD-242	15	4"	2"	nickel bronze	\$1,409.00
FD-243	14	4"	3"	nickel bronze	1,572.00



1 3/16"(30) Max. 0.0" Min.	
6 1/4"	

Options for FD-240 Series				
Suffix	Description	List Price		
-7	Trap Primer Tapping	\$211.50		
-CP	Chrome Plated Top	363.50		



Consult factory for all applications outside of listed parameters.

Model Number	Weight	Grate	Outlet	Grate	List
	(lbs.)	Size	Size		Price
FD-302, 3, 4	13	7"	2,3,4"	ductile iron	\$660.50
FD-302, 3, 4-1	18	7"	2,3,4"	nickel bronze	1,473.00

Area Drain with 7" Adjustable Top



FD-310

FD-300

Options for F	D-300 Series	
Suffix	Description	List Price
-C	Membrane Clamp	\$204.00

Area Drain with 7" Fixed Top

Model Number	Weight (lbs.)	Grate Size	Outlet Size	Grate	List Price
FD-312, 3, 4	13	7"	2,3,4"	ductile iron	\$612.50
FD-312, 3, 4-1	18	7"	2,3,4"	nickel bronze	1,468.00



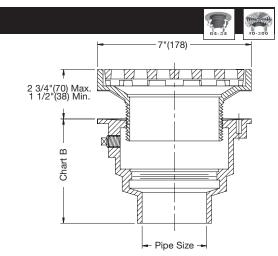
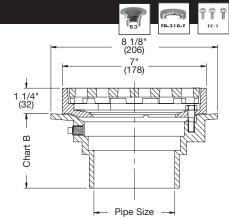


Chart B							
Pipe Size	No Hub	Push On	PVC/ Abs				
2"	4 3/4"	5 1/2"	4"				
3"	4 3/4"	5 1/2"	4"				
4"	4 3/4"	5 1/2"	4"				



NWATTS[®]

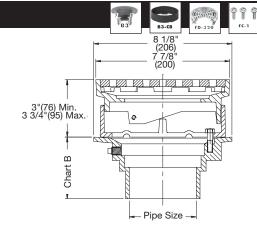
	Cha				
Pipe Size	No Hub	Push On	Female Thread	lnside Caulk	PVC/ ABS
2"	3 5/8""	3 5/8""	4 1/4"	4 1/4"	2 3/4"
3"	3 5/8""	4"	4 1/4"	4 1/4"	3 5/8"
4"	3 5/8""	4"	4 1/4"	4 1/4"	3 7/8"
6"	3 1/2"	-	-	-	-

Options for FD-300, 310, 320, 330 Series:

Suffix	Description	List Price	Suffix	Description	List Price
None	No Hub	No Add	-34	Closure Plug	\$170.50
Р Т	Push-On Threaded Outlet	No Add \$113.50	-60 -61	PVC Body w/Socket Outlet (2,3,4" only) ABS Body w/Socket Outlet (2,3,4" only)	No Add No Add
X None	Inside Caulk Outlet 6" Outlet - No Hub Only	No Add 169.50	-F4-50 -F4-1	4" Round Cast Iron Funnel 4" Round Nickel Bronze Funnel	251.50 600.00
-5	Sediment Bucket	194.50	-F6-1	6" Round Nickel Bronze Funnel	876.50
-6	Vandal Proof	206.50	-G-50	4x9" Oval Cast Iron Funnel	593.00
-7	Trap Primer Tapping	No Add	-G-1	4x9" Oval Nickel Bronze Funnel	1,223.00
-8 -13	Ball Float Backwater Valve (2,3,4" Only) All Galvanized (unless other top specified)	529.00 596.00	-S0	Side Outlet (2, 3, 4" only)	307.00
-21	Secondary Strainer	95.25			

Area Drain with 8" Adjustable Top

Model Number	Weight	Grate	Outlet	Grate	List
	(lbs.)	Size	Size		Price
FD-322, 3, 4	19	8"	2, 3, 4"	ductile iron	\$997.00
FD-322, 3, 4-1	20	8"	2, 3, 4"	nickel bronze	1,754.00



	Ch				
Pipe Size	No Hub	Push On	Female Thread	Inside Caulk	PVC/ ABS
2"	3 5/8"	3 5/8"	4 1/4"	4 1/4"	2 3/4"
3"	3 5/8"	4"	4 1/4"	4 1/4"	3 5/8"
4"	3 5/8"	4"	4 1/4"	4 1/4	3 7/8"
6"	3 1/2"	-	-	-	-

FD-320-SET

FD-320

Area Drain with 8" Adjustable Top, Grate Supported by Bucket

Model Number	Weight (lbs.)	Grate Size	Outlet Size	Grate	List Price
FD-322, 3, 4-Set	19	8"	2, 3, 4"	ductile iron	\$1,162.00
FD-322, 3, 4-Set-1	19	8"	2, 3, 4"	nickel bronze	2,705.00

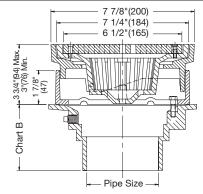


	Chart B								
Pipe Size	No Hub	Push On	Female Thread	Inside Caulk	PVC/ ABS				
2"	3 5/8"	3 5/8"	4 1/4"	4 1/4"	2 3/4"				
3"	3 5/8"	4"	4 1/4"	4 1/4"	3 5/8"				
4"	3 5/8"	4"	4 1/4"	4 1/4	3 7/8"				
6"	3 1/2"	-	-	-	-				

Options for FD-300, 310, 320, 330 Series:

-					
Suffix	Description	List Price	Suffix	Description	List Price
None	No Hub	No Add	-34	Closure Plug	\$170.50
P T	Push-On Threaded Outlet	No Add \$113.50	-60 -61	PVC Body w/Socket Outlet (2,3,4" only) ABS Body w/Socket Outlet (2,3,4" only)	No Add No Add
X None	Inside Caulk Outlet 6" Outlet - No Hub Only	No Add 169.50	-F4-50 -F4-1	4" Round Cast Iron Funnel 4" Round Nickel Bronze Funnel	251.50 600.00
-5	Sediment Bucket	194.50	-F6-1	6" Round Nickel Bronze Funnel	876.50
-6	Vandal Proof	206.50	-G-50	4x9" Oval Cast Iron Funnel	593.00
-7	Trap Primer Tapping	No Add	-G-1	4x9" Oval Nickel Bronze Funnel	1,223.00
-8 -13	Ball Float Backwater Valve (2,3,4" Only) All Galvanized (unless other top specified)	529.00 596.00	-S0	Side Outlet (2, 3, 4" only)	307.00
-21	Secondary Strainer	95.25			

Consult factory for all applications outside of listed parameters.

Model Number	Weight	Grate	Outlet	Grate	List
	(lbs.)	Size	Size		Price
FD-322, 3, 4-Y	19	8"	2, 3, 4"	ductile iron	\$712.00
FD-322, 3, 4-Y-1	20	8"	2, 3, 4"	nickel bronze	1,539.00

Area Drain with 8" Fixed Top



FD-320-Y

	-	0 (203)	-
1 1/4" (32)			
(32)			
4	100		HUTT
	- .		
Chart B	Ľ-Ŋ		N
art			
5	N	1	Ν
0	N		N
1	N		N
†	N		N
		L	
	-	 Pipe Size 	

B3 FD-320-Y

Options for FD-320-Y Series						
Suffix	Description	List Price				
-5SS 1	Type 304 Stainless Steel Sediment Bucket	\$482.00				
-28	All Type 304 Stainless Steel	1,371.00				

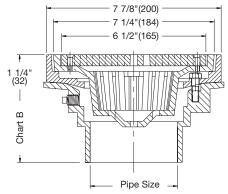
Chart B								
Pipe Size	No Hub	Push On	Female Thread	Inside Caulk	PVC/ Abs			
2"	3 5/8"	3 5/8"	4 1/4"	4 1/4"	2 3/4"			
3"	3 5/8"	4"	4 1/4"	4 1/4"	3 5/8"			
4"	3 5/8"	4"	4 1/4"	4 1/4	3 7/8"			
6"	3 1/2"	-	-	-	-			

FD-320-Y-SET

Area Drain with 8" Fixed Top, Grate Supported by Bucket

Model Number	Weight (lbs.)	Grate Size	Outlet Size	Grate	List Price
FD-322, 3, 4-Y-SET	19	8"	2, 3, 4"	ductile iron	\$838.50
FD-322, 3, 4-Y-SET-1	19	8"	2, 3, 4"	nickel bronze	2,046.00





	Ch				
Pipe Size	No Hub	PushFemaleOnThread		Inside Caulk	PVC/ ABS
2"	3 5/8"	3 5/8"	4 1/4"	4 1/4"	2 3/4"
3"	3 5/8"	4"	4 1/4"	4 1/4"	3 5/8"
4"	3 5/8"	4"	4 1/4"	4 1/4	3 7/8"
6"	3 1/2"	-	-	-	-

Options for FD-300, 310, 320, 330 Series:

Suffix	Description	List Price	Suffix	Description	List Price
None	No Hub	No Add	-34	Closure Plug	\$170.50
Р Т	Push-On Threaded Outlet	No Add \$113.50	-60 -61	PVC Body w/Socket Outlet (2,3,4" only) ABS Body w/Socket Outlet (2,3,4" only)	No Add No Add
X None	Inside Caulk Outlet 6" Outlet - No Hub Only	No Add 169.50	-F4-50 -F4-1	4" Round Cast Iron Funnel 4" Round Nickel Bronze Funnel	251.50 600.00
-5	Sediment Bucket	194.50	-F6-1	6" Round Nickel Bronze Funnel	876.50
-6	Vandal Proof	206.50	-G-50	4x9" Oval Cast Iron Funnel	593.00
-7	Trap Primer Tapping	No Add	-G-1	4x9" Oval Nickel Bronze Funnel	1,223.00
-8 -13	Ball Float Backwater Valve (2,3,4" Only) All Galvanized (unless other top specified)	529.00 596.00	-S0	Side Outlet (2, 3, 4" only)	307.00
-21	Secondary Strainer	95.25			



Area Drain with 8" x 8" Adjustable Top

Model Number	Weight (lbs.)	Grate Size	Outlet Size	Grate	List Price
FD-332, 3, 4	22	8" Sq.	2, 3, 4"	ductile iron	\$1,455.00
FD-332, 3, 4-1	23	8" Sq.	2, 3, 4"	nickel bronze	2,446.00



FD-330

Options for FI	D-330 Series	
Suffix	Description	List Price
-9	Hinged Grate	\$363.50

FD-330-Y

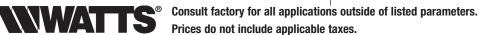
Area Drain with 8" x 8" Fixed Top

Model Number	Weight (lbs.)	Grate Size	Outlet Size	Grate	List Price
FD-332, 3, 4-Y	22	8" Sq.	2, 3, 4"	ductile iron	\$1,163.00
FD-332, 3, 4-Y-1	23	8" Sq.	2, 3, 4"	nickel bronze	2,022.00



Options for FD-330-Y Series				
Suffix	Description	List Price		
-9	Hinged Grate	\$363.50		

Options fo	or FD-300, 310, 320, 330 Series:				
Suffix	Description	List Price	Suffix	Description	List Price
None	No Hub	No Add	-34	Closure Plug	\$170.50
Р Т	Push-On Threaded Outlet	No Add \$113.50	-60 -61	PVC Body w/Socket Outlet (2,3,4" only) ABS Body w/Socket Outlet (2,3,4" only)	No Add No Add
X None	Inside Caulk Outlet 6" Outlet - No Hub Only	No Add 169.50	-F4-50 -F4-1	4" Round Cast Iron Funnel 4" Round Nickel Bronze Funnel	251.50 600.00
-5	Sediment Bucket	194.50	-F6-1	6" Round Nickel Bronze Funnel	876.50
-6	Vandal Proof	206.50	-G-50	4x9" Oval Cast Iron Funnel	593.00
-7	Trap Primer Tapping	No Add	-G-1	4x9" Oval Nickel Bronze Funnel	1,223.00
-8	Ball Float Backwater Valve (2,3,4" Only)	529.00	-S0	Side Outlet (2, 3, 4" only)	307.00
-13	All Galvanized (unless other top specified)	596.00			
-21	Secondary Strainer	95.25			



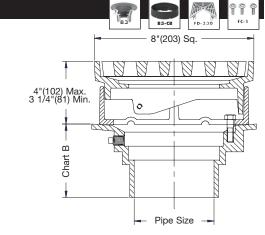


Chart B								
Pipe Size	No Hub	Push On	Female Thread	Inside Caulk	PVC/ Abs			
2"	3 5/8"	3 5/8"	4 1/4"	4 1/4"	2 3/4"			
3"	3 5/8"	4"	4 1/4"	4 1/4"	3 5/8"			
4"	3 5/8"	4"	4 1/4"	4 1/4	3 7/8"			
6"	3 1/2"	-	-	-	-			

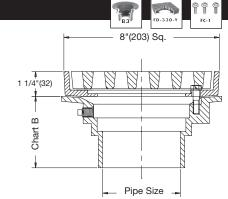
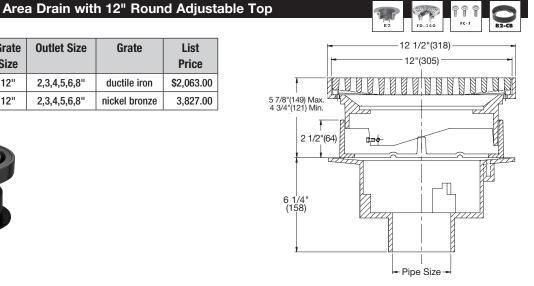


Chart B								
Pipe Size	No Hub	Push On	Female Thread	Inside Caulk	PVC/ ABS			
2"	3 5/8"	3 5/8"	4 1/4"	4 1/4"	2 3/4"			
3"	3 5/8"	4"	4 1/4"	4 1/4"	3 5/8"			
4"	3 5/8"	4"	4 1/4"	4 1/4	3 7/8"			
6"	3 1/2"	-	-	-	-			

Model Number	Weight	Grate	Outlet Size	Grate	List
	(lbs.)	Size			Price
FD-342,3,4,5,6,8	62	12"	2,3,4,5,6,8"	ductile iron	\$2,063.00
FD-342,3,4,5,6,8-1	62	12"	2,3,4,5,6,8"	nickel bronze	3,827.00



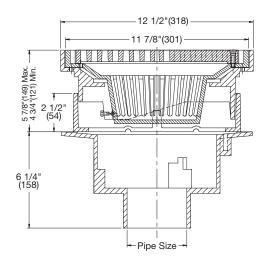


FD-340

FD-340-SET Area Drain with 12" Round Adjustable Top, Grate Supported By Bucket

Model Number	Weight (lbs.)	Grate Size	Outlet Size	Grate	List Price
FD-342,3,4,5,6,8-SET	62	12"	2,3,4,5,6,8"	ductile iron	\$2,494.00
FD-342,3,4,5,6,8-1-SET	62	12"	2,3,4,5,6,8"	nickel bronze	3,544.00





TS[®]

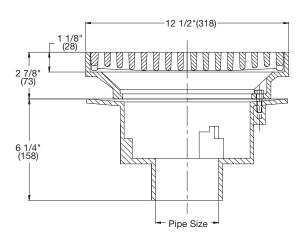
Options	for FD-340, FD-340-SET Series:				
Suffix	Description	List Price	Suffix	Description	List Price
None	No Hub	No Add	-34	Closure Plug	\$170.50
P T	Push-On Outlet (2,3,4,6" only) Threaded Outlet (2,3,4,6" only)	No Add \$113.50	-60 -61	PVC Body w/Socket Outlet (2,3,4" only) ABS Body w/Socket Outlet (2,3,4" only)	No Add No Add
X -5	Inside Caulk Outlet (2,3,4,6" only) Sediment Bucket	No Add 360.00	-F4-50 -F4-1	4" Round Cast Iron Funnel 4" Round Nickel Bronze Funnel	251.50 600.00
-6	Vandal Proof	206.50	-F6-1	6" Round Nickel Bronze Funnel	876.50
-7	Trap Primer Tapping	211.50	-G-50	4x9" Oval Cast Iron Funnel	593.00
-8	Ball Float Backwater Valve (2,3,4" only)	529.00	-G-1	4x9" Oval Nickel Bronze Funnel	1,223.00
-13 -21	All Galvanized (unless other top specified) Secondary Strainer	1,131.00 95.25	-S0	Side Outlet (2, 3, 4" only)	471.50

Area Drain with 12" Round Fixed Top

Model Number	Weight (lbs.)	Grate Size	Outlet Size	Grate	List Price
FD-342,3,4,5,6,8-Y	60	12"	2,3,4,5,6,8"	ductile iron	\$1,551.00
FD-342,3,4,5,6,8-Y-1	60	12"	2,3,4,5,6,8"	nickel bronze	3,062.00



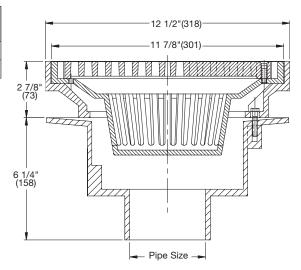
FD-340-Y



Ŷ

FD-340-Y-SET Area Drain with 12" Round Fixed Top Grate Supported By Bucket

Model Number	Weight (lbs.)	Grate Size	Outlet Size	Grate	List Price
FD-342,3,4,5,6,8-Y-SET	60	12"	2,3,4,5,6,8"	ductile iron	\$2,108.00
FD-342,3,4,5,6,8-Y-1-SET	60	12"	2,3,4,5,6,8"	nickel bronze	3,687.00





Options f	or FD-340, FD-340-Y Series:				
Suffix	Description	List Price	Suffix	Description	List Price
None	No Hub	No Add	-34	Closure Plug	\$170.50
Р Т	Push-On Outlet (2,3,4,6" only) Threaded Outlet (2,3,4,6" only)	No Add \$113.50	-60 -61	PVC Body w/Socket Outlet (2,3,4" only) ABS Body w/Socket Outlet (2,3,4" only)	No Add No Add
X -5	Inside Caulk Outlet (2,3,4,6" only) Sediment Bucket	No Add 360.00	-F4-50 -F4-1	4" Round Cast Iron Funnel 4" Round Nickel Bronze Funnel	251.50 600.00
-6	Vandal Proof	206.50	-F6-1	6" Round Nickel Bronze Funnel	876.50
-7	Trap Primer Tapping	211.50	-G-50	4x9" Oval Cast Iron Funnel	593.00
-8	Ball Float Backwater Valve (2,3,4" only)	529.00	-G-1	4x9" Oval Nickel Bronze Funnel	1,223.00
-13 -21	All Galvanized (unless other top specified) Secondary Strainer	1,131.00 95.25	-\$0	Side Outlet (2, 3, 4" only)	471.50

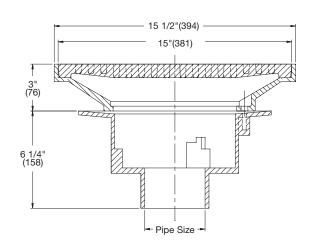


Consult factory for all applications outside of listed parameters.

FD-360		Area I	Drain with	15" Round	d Adjusta	
Model Number	Weight	Grate	Outlet	Grate	List	15 1/2"(394) 15"(381)
	(lbs.)	Size	Size		Price	
FD-362,3,4,5,6,8	110	15"	2,3,4,5,6,8"	ductile iron	\$4,633.00	
FD-362,3,4,5,6,8-1	110	15"	2,3,4,5,6,8"	nickel bronze	7,022.00	6 3/8"(162) Max.
						5 1/4"(133) Min. 2 1/2"(64) 6 1/4" (158) - Pipe Size -

FD-360-Y Area Drain with 15" Round Fixed Top

Model Number	Weight (lbs.)	Grate Size	Outlet Size	Grate	List Price
FD-362,3,4,5,6,8-Y	110	15"	2,3,4,5,6,8"	ductile iron	\$4,011.00
FD-362,3,4,5,6,8-Y-1	110	15"	2,3,4,5,6,8"	nickel bronze	6,219.00



P P P FC-1

NWATTS[®]

0



Options f	or FD-360, FD-360-Y Series:				
Suffix	Description	List Price	Suffix	Description	List Price
None	No Hub	No Add	-34	Closure Plug	\$170.50
P T	Push-On (2,3,4,6" Only) Threaded Outlet (2,3,4,6" Only)	No Add \$113.50	-60 -61	PVC Body w/Socket Outlet (2,3,4,6" Only) ABS Body w/Socket Outlet (2,3,4" Only)	No Add No Add
X -5	Inside Caulk Outlet (2,3,4,6" Only) Sediment Bucket	No Add 360.00	-F4-50 -F4-1	4" Round Cast Iron Funnel 4" Round Nickel Bronze Funnel	251.50 600.00
-6	Vandal Proof	206.50	-F6-1	6" Round Nickel Bronze Funnel	876.50
-7	Trap Primer Tapping	211.50	-G-50	4x9" Oval Cast Iron Funnel	593.00
-8	Ball Float Backwater Valve (2,3,4" only)	529.00	-G-1	4x9" Oval Nickel Bronze Funnel	1,223.00
-13 -21	All Galvanized (unless other top specified) Secondary Strainer	2,748.00 95.25	-\$0	Side Outlet (2, 3, 4" Only)	471.50

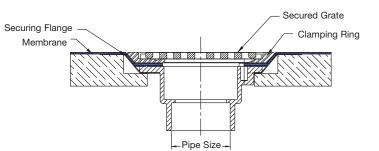
Specialty Drains

FD-370

Wood Deck Drain w/Surface Membrane Clamp

Model	Weight	Grate	Outlet	Grate	List
Number	(lbs.)	Size	Size		Price
FD-372	4	5"	2" ABS	aluminum	\$573.50



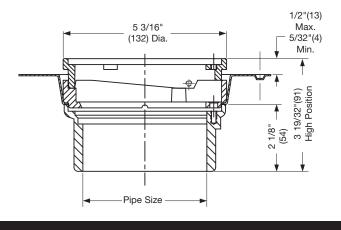


Typical Installation

Options for FD	0-370 Series:	
Suffix	Description	List Price
-6	Vandal Proof	\$71.00
FD-380	Adjustable Woo	d Floor Drain

Model Number	Weight (lbs.)	Grate Size	Outlet Size	Grate	List Price
FD-382,3,4	7	5"	2,3,4"	nickel bronze	\$857.50

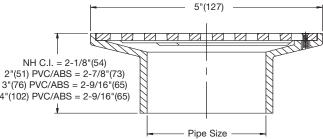




FD-390-E

General Purpose Floor Drain

Model Number	Weight (lbs.)	Grate Size	Outlet Size	Grate	List Price
FD-392,3,4-E	5	5"	2,3,4"	ductile iron	\$264.50
FD-392,3,4-E-1	5	5"	2,3,4"	nickel bronze	326.50







3"(76) PVC/ABS = 2-9/16"(65) 4"(102) PVC/ABS = 2-9/16"(65) Pipe Size

Options for FD-380 Series:

Suffix	Description	List Price	Suffix	Description	List Price
None	No Hub	No Add	-F4-1	4" Round Bronze Funnel	\$600.00
-6	Vandal Proof	\$76.50	-F6-1	6" Round Nickel Bronze Funnel	876.50
-60	PVC Body w/Socket Outlet (2,3,4,6" Only)	No Add	G-50	4x9"Oval Cast Iron Funnel	593.00
-61	ABS Body w/Socket Outlet	No Add	G-1	4x9" Oval Nickel Bronze Funnel	1,223.00
-E	5/16 Stackable Strainer Extension	116.50			
-F4-50	4" Round Cast Iron Funnel	307.00			



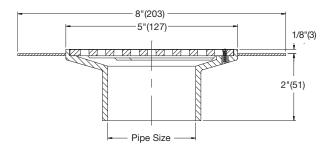
Consult factory for all applications outside of listed parameters.

Specialty Drains

FD-390-E-63 Floor Drain for Wooden Floors

Model Number	Weight (lbs.)	Grate Size	Outlet Size	Grate	List Price
FD-392,3,4-E-63	7	5"	2,3,4"	nickel bronze	\$623.00

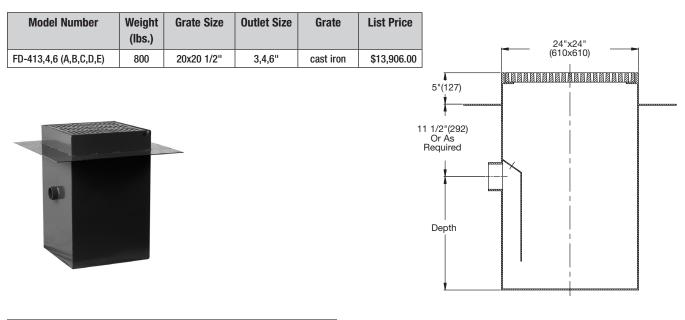




Options for	Options for FD-390-E, FD-390-E-63 Series									
Suffix	Description	List Price	Suffix	Description	List Price					
-None	No Hub	No Add	-F4-1	4" Round Nickel Bronze Funnel	\$600.00					
-6	Vandal Proof	\$76.50	-F6-1	6" Round Nickel Bronze Funnel	876.50					
-60	PVC Body w/Socket Outlet	No Add	-G-50	4x9" Oval Cast Iron Funnel	593.00					
-61 -F4-50	ABS Body w/Socket Outlet 4" Round Cast Iron Funnel	No Add 251.50	-G-1	4X9" Oval Nickel Bronze Funnel	1,223.00					

FD-410

Large Capacity Bottom Outlet Offset Parking Area Drain



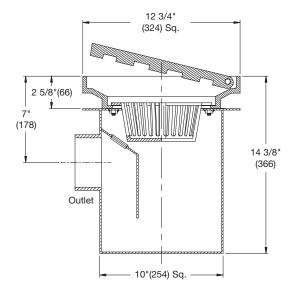
Options for FD-410 Series							
Suffix	Description	List Price					
-6	Vandal Proof	\$262.00					
-Q	Special Dimension	P.0.A.					
-SI	Side Inlet Connection	867.00					
-ST	Solid Top	No Add					
-T	Threaded Outlet	373.50					



Side Outlet Area Drain with Hinged Grate FD-430

Model Number	Weight (lbs.)	Grate Size	Outlet Size	Grate	List Price
FD-432,3,4	63	12 1/2" Sq.	2,3,4"	ductile iron	\$3,063.00
FD-432,3,4-1	63	12 1/2" Sq.	2,3,4"	nickel bronze	4,585.00

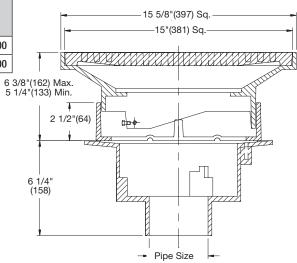




Options for FD-430 Series						
Suffix	Description	List Price				
-6	Vandal Proof	\$206.50				
-T	Threaded Outlet	373.50				

FD-450	Area Drain with 15" x 15" Adjustable Top						
Model Number	Weight	Grate Size	Outlet Size	Grate	List		
FD-452,3,4,5,6,8	(lbs.) 120	15"(381) Sq.	2,3,4,5,6,8"	ductile iron	Price \$4,040.00		
FD-452,3,4,5,6,8-1	120	15 1/2"(394) Sq.	2,3,4,5,6,8"	nickel bronze	6,468.00		





99

B2-CB

FC-1

B2

FD-450

Options for FD-450. FD-450-F Series

options											
Suffix	Description	List Price	Suffix	Description	List Price						
None	No Hub	No Add	-34	Closure Plug	\$170.50						
P T	Push-On (2,3,4,6" Only) Threaded Outlet (2,3,4,6" Only)	No Add \$113.50	-60 -61	PVC Body w/Socket Outlet (2,3,4,6" Only) ABS Body w/Socket Outlet (2,3,4" Only)	No Add No Add						
X -5	Inside Caulk Outlet (2,3,4,6" Only) Sediment Bucket	No Add 360.00	-F4-50 -F4-1	4" Round Cast Iron Funnel 4" Round Nickel Bronze Funnel	251.50 600.00						
-6	Vandal Proof	206.50	-F6-1	6" Round Nickel Bronze Funnel	876.50						
-7	Trap Primer Tapping	211.50	-G-50	4x9" Oval Cast Iron Funnel	593.00						
-8	Ball Float Backwater Valve (2,3,4" only)	529.00	-G-1	4x9" Oval Nickel Bronze Funnel	1,223.00						
-9	Hinged Grate	383.50	-S0	Side Outlet	471.50						
-13 -21	All Galvanized (unless other top specified) Secondary Strainer	2,748.00 95.25									

Consult factory for all applications outside of listed parameters.

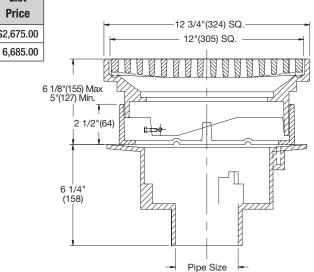
Area Drain with 15" x 15" Fixed Top FD-450-F 99 Ŷ **Model Number** Weight **Grate Size Outlet Size** Grate List (lbs.) Price FD-452,3,4,5,6,8-F 120 15"(381) Sq. \$3,450.00 2,3,4,5,6,8" ductile iron 15 5/8"(397) Sq. FD-452,3,4,5,6,8-1-F 120 15 1/2"(394) Sq. 2,3,4,5,6,8" nickel bronze 4,974.00 15"(381) Sq. 2 3/4"(70) 6 1/4"(158) -Pipe Size

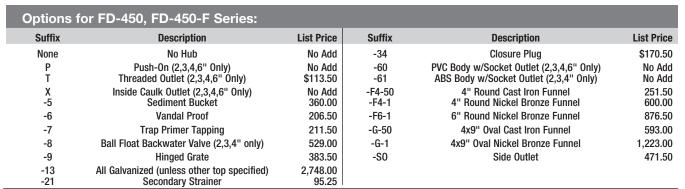
FD-400		Alea Dialli with 12 Square Aujustable i				
Model Number	Weight (lbs.)	Grate Size	Outlet Size	Grate	List Price	
FD-462,3,4,5,6,8	70	12"(305)	2,3,4,5,6,8"	ductile iron	\$2,675.00	

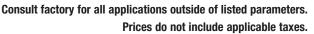
2,3,4,5,6,8"

nickel bronze

12 1/2"(318).



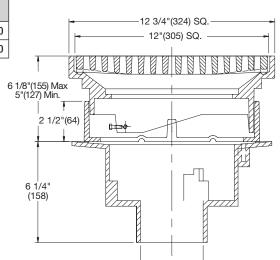






70

FD-462,3,4,5,6,8-1



FD-460

FC-1

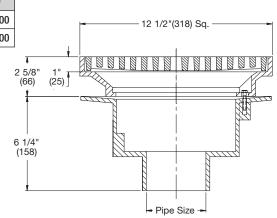
B2

Area Drain with 12" Square Fixed Top

Model Number	Weight	Grate Size	Outlet Size	Grate	List
	(lbs.)				Price
FD-462,3,4,5,6,8-F	85	12"(305) Sq.	2,3,4,5,6,8"	ductile iron	\$2,088.00
FD-462,3,4,5,6,8-F-1	85	12 1/2"(318) Sq.	2,3,4,5,6,8"	nickel bronze	3,888.00



FD-460-F



111 B2

-

999

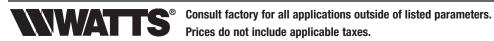
Options for FD-460, 460-F Series:

-					
Suffix	Description	List Price	Suffix	Description	List Price
None	No Hub	No Add	-34	Closure Plug	\$170.50
P T	Push-On (2,3,4,6" Only) Threaded Outlet (2,3,4,6" Only)	No Add \$113.50	-60 -61	PVC Body w/Socket Outlet (2,3,4,6" Only) ABS Body w/Socket Outlet (2,3,4" Only)	No Add No Add
X -5	Inside Caulk Outlet (2,3,4,6" Only) Sediment Bucket	No Add 360.00	-F4-50 -F4-1	4" Round Cast Iron Funnel 4" Round Nickel Bronze Funnel	251.50 600.00
-6	Vandal Proof	206.50	-F6-1	6" Round Nickel Bronze Funnel	876.50
-7	Trap Primer Tapping	211.50	-G-50	4x9" Oval Cast Iron Funnel	593.00
-8	Ball Float Backwater Valve (2,3,4" only)	529.00	-G-1	4x9" Oval Nickel Bronze Funnel	1,223.00
-9	Hinged Grate	383.50	-S0	Side Outlet (2,3,4" Only)	471.50
-13 -21	All Galvanized (unless other top specified) Secondary Strainer	1,244.00 95.25			

FD-530

Large Capacity Bottom Outlet Offset Parking Area Drain

Model Number	Weight (lbs.)	Grate Size	Outlet Size	Grate	List Price
-533,4,6,8	400	24" Sq.	3,4,6,8" NH	ductile iron	\$8,547.00
					8" (203) 10" 254)
Options for	r FD-530) Series			
Suffix		Description		List Price	
-5		Sediment Bucket		\$1,196.00	
-6		Vandal Proof Grat		640.50	
-38 -C	,	Solids Retaining Ba Membrane Clamp		813.00 1,533.00	
-0 -T		Threaded Outlet		373.50	



Isolation Drains

Model Number	Weight (lbs.)	Strainer Size	Pipe Size	Strainer	List Price
FD-602, 3, 4-A5	17	5"	2,3,4"	nickel bronze	\$1,855.00
FD-602, 3, 4-A6	17.5	6"	2,3,4"	nickel bronze	2,005.00
FD-602, 3, 4-A8	23	8"	2,3,4"	nickel bronze	2,372.00

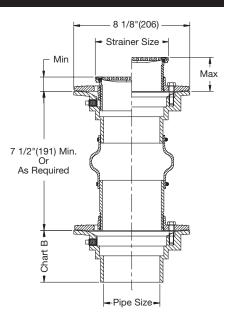
Isolation Floor Drain



FD-600

Chart A							
Str. Dia.	Min.	Max.					
5"	13/16"	3 1/4"					
6"	7/8"	3 3/8"					
8""	7/8"	3 3/4"					

	Chart B									
Pipe Size	No Push Hub On		Female Thread	Inside Caulk	PVC/ Abs					
2"	3 5/8"	3 5/8"	4 1/4"	4 1/4"	3 3/4"					
3"	3 5/8"	4"	4 1/4"	4 1/4"	3 5/8"					
4"	3 5/8"	4"	4 1/4"	4 1/4"	3 7/8"					



See FD-100 Options on page 17.

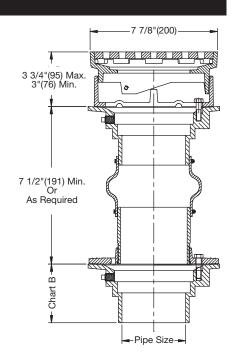
FD-620

Isolation Area Drain

Model Number	Weight (lbs.)	Str. Size	Pipe Size	Strainer	List Price
FD-622, 3, 4	25	8"	2, 3, 4"	ductile iron	\$2,360.00
FD-622, 3, 4-1	25	8"	2, 3, 4"	nickel bronze	3,116.00



Pipe Size	No Hub	Push On	Female Thread	Inside Caulk	PVC/ ABS
2"	3 5/8"	3 5/8"	4 1/4"	4 1/4"	3 3/4"
3"	3 5/8"	4"	4 1/4"	4 1/4"	3 5/8"
4"	3 5/8"	4"	4 1/4"	4 1/4"	3 7/8"



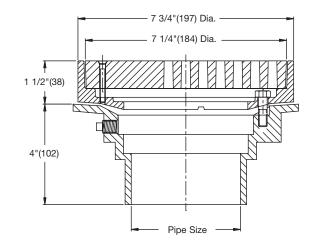
See FD-320 Options on page 40.



PVC Area Drain with 7" Fixed Top FD-660

Model Number	Weight (lbs.)	Str. Size	Pipe Size	Strainer	List Price
FD-662, 3, 4	7	7"	2,3,4"	PVC	\$714.00





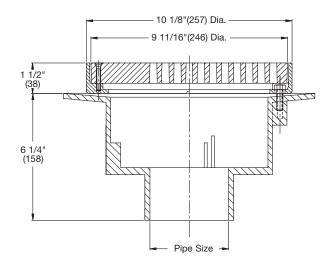
Options for FD-660 Series:								
Suffix	Description	List Price	Suffix	Description	List Price			
-5	Sediment Bucket	\$194.50	-F4-50	4" Round CI Funnel	\$251.50			
-6 -7	Vandal Proof Trap Primer Tapping	No Add No Add	-F4-1 -F6-1	4" Round NB Funnel 6" Round NB Funnel	600.00 876.50			
-34 -61 -150	Closure Plug ABS Body w/Socket Outlet (2, 3, 4" only) 1/2 Grate	170.50 No Add No Add	-G-50 -G-1	4x9" Oval CI Funnel 4x9" Oval NB Funnel	593.00 1,223.00			

FD-670

PVC Area Drain with 10" Fixed Top

Model Number	Weight (lbs.)	Str. Size	Pipe Size	Strainer	List Price
FD-672, 3, 4	8	10"	2,3,4"	PVC	\$1,192.00





Options for FD- 670 Series:								
Suffix	Description	List Price	Suffix	Description	List Price			
-5	Sediment Bucket	\$289.50	-F4-1	4" Round NB Funel	\$600.00			
-6	Vandal Proof	No Add	-F6-1	6" Round NB Funnel	876.50			
-34	Closure Plug	170.50	-G-50	4x9" Oval Cast Iron Funnel	593.00			
-61	ABS Body w/Socket Outlet (2, 3, 4" Only)	No Add	-G-1	4x9" Oval Funnel	1,223.00			
-150	1/2 Grate	No Add						
-F4-50	4" Round CI Funel	251.50						



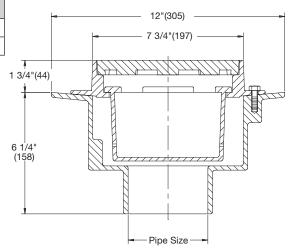
Consult factory for all applications outside of listed parameters.

Model Number	Weight (lbs.)	Str. Size	Pipe Size	Strainer	List Price
FD-812, 3, 4, 5, 6, 8	14	8"	2, 3, 4, 5, 6, 8"	ductile iron	\$1,701.00
FD-812, 3, 4, 5, 6, 8-1	15	8"	2, 3, 4, 5, 6, 8"	nickel bronze	2,457.00

Iowa Garage Drain



FD-810



Options for FD-810 Series						
Suffix	Description	List Price				
None	No Hub	No Add				
Р	Push-On Outlet (2,3,4,6" only)	No Add.				
Т	Threaded Outlet (2,3,4,6" only)	\$113.50				
Х	Inside Caulk Outlet (2,3,4,6" only)X	No Add				
-6	Vandal Proof	206.50				
-7	Trap Primer Tapping	211.50				
-60	PVC Body w/Socket Outlet (2,3,4,6" only)	No Add				
-61	ABS Body w/Socket Outlet (2,3,4" only)	No Add				

FD-820

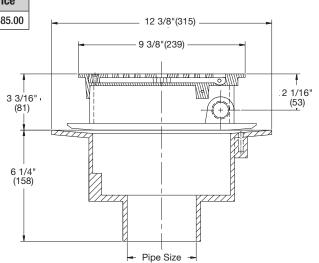
ļ

Flushing Rim Floor Drain

Model Number	Weight (lbs.)	Str. Size	Pipe Size	Strainer	List Price
FD-822, 3, 4	30	9 1/2"	2, 3, 4"	nickel bronze	\$3,585.00



Options for FD-820 Series						
Suffix	Description	List Price				
None	No Hub	No Add				
Р	Push-On Outlet (2,3,4,6" only)	No Add.				
Т	Threaded Outlet (2,3,4,6" only)	\$113.50				
Х	Inside Caulk Outlet (2,3,4,6" only)	No Add				
-5	Sediment Bucket	360.00				
-6	Vandal Proof	206.50				



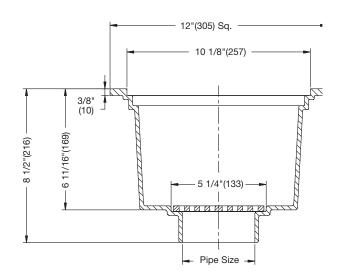


Model Number	Weight (lbs.)	Str. Size	Pipe Size	Material	List Price
FD-832, 3, 4	27	5 1/4"	2,3,4"	cast iron	\$1,126.00

Hopper Drain



FD-830



Opti	es	
Suffix	Description	List Price
-1	Nickel Bronze Top	\$559.00
-5	Sediment Bucket	335.50
-7 -TG	Trap Primer Tapping Top Grate - Ductile Iron	211.50 273.00

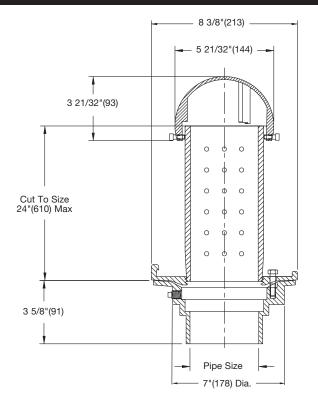
FD-850

Planting Area Drain with Dome Cap

Model Number	Weight (lbs.)	Str. Type	Pipe Size	List Price
FD-852, 3, 4	11	Domed Standpipe	2,3,4"	\$1,771.00



Options for FD-850 Series							
Suffix	Description	List Price					
Р	Push On	No Add					
-13	All Galvanized (unless other top specifed)	\$548.50					
-60	PVC Body w/Socket Outlet	No Add					
-61	ABS Body w/Socket Outlet	No Add					
-B	Sump Receiver	360.000					
-D -F	Underdeck Clamp	209.00					
	Deck Flange/Adj. Extension	700.00					
-S0	Side Outlet	307.00					
-T	Threaded Outlet	113.50					





Consult factory for all applications outside of listed parameters.

FD-860

Planting Area Drain with Screened Dome

Model Number	Weight (lbs.)	Str. Size	Pipe Size	Strainer	List Price
FD-862, 3, 4	25	8 1/2" Dome	2,3,4"	alum. w/SS mesh	\$1,305.00



Chart B							
Pipe Size	No Hub	Push On	Female Thread	Inside Caulk	PVC/ ABS		
2"	3 5/8"	3 5/8"	4 1/4"	4 1/4"	2 3/4"		
3"	3 5/8"	4"	4 1/4"	4 1/4"	3 5/8"		
4"	3 5/8"	4"	4 1/4"	4 1/4	3 7/8"		
6"	3 1/2"	-	-	-	-		

alum. w/SS mesh

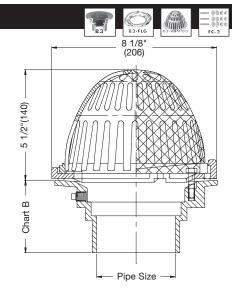


Chart B								
Pipe Size	No Hub	Push On	Female Thread	Inside Caulk	PVC/ ABS			
2"	3 5/8"	3 5/8"	4 1/4"	4 1/4"	2 3/4"			
3"	3 5/8"	4"	4 1/4"	4 1/4"	3 5/8"			
4"	3 5/8"	4"	4 1/4"	4 1/4	3 7/8"			
6"	3 1/2"	-	-	-	-			

FD-870		Large F	Planting	Area Drain wi	ith Scree	ened Dome	
	Model Number	Weight (lbs.)	Str. Size	Pipe Size	Dome	List Price	

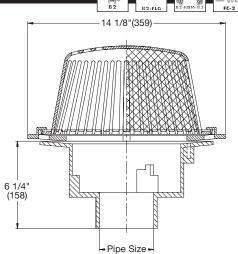
2,3,4"



50

8 1/2" Dome

FD-872, 3, 4, 6



Option	s for FD-860/870 Series:				
Suffix	Description	List Price	Suffix	Description	List Price
None	No Hub	No Add	-13	Galvanized Body and Clamp	\$548.50
P T X -6	Push-On Outlet Threaded Outlet Inside Caulk Outlet Vandal Proof Dome	No Add \$113.50 No Add 161.00	-60 -61 -81 -S0	PVC Body w/Socket Outlet (2,3,4,6" only) ABS Body w/Socket Outlet (2,3,4" only) Bronze Dome Side Outlet	No Add No Add 1,026.00 471.50

\$1,528.00



Ground Water Containment Drain

Model Number	Weight (lbs.)	Str. Size	Pipe Size	Strainer	List Price	
FD-882, 3, 4,	34	8"	2,3,4"	ductile iron	\$2,108.00	Heavy Duty Grate
FD-882, 3, 4-1	34	8"	2, 3, 4"	nickel bronze	2,864.00	1 1/4"(32)
Options fo	or FD-88	30 Ser	ies:			l ← 8 1/2"(216) →
Suffix	De	scription	1	List Price	Suffix	Description List P

Options	s for FD-880 Series:				
Suffix	Description	List Price	Suffix	Description	List Price
None	No Hub	No Add	-6	Vandal Proof	\$206.50
Р	Push-On Outlet	No Add	-7	Trap Primer Tapping	No Add
Т	Threaded Outlet	\$113.50	-21	Secondary Strainer	95.25
Х	Inside Caulk Outlet	No Add	-S0	Side Outlet (2,3,4" only)	307.00
-5	Sediment Bucket	194.50			

FD-890

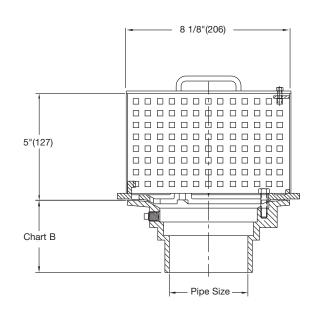
FD-880

Planter Drain with Removable Cover

Model Number	Weight (lbs.)	Pipe Size	Cover	List Price
FD-892, 3, 4,	14	2,3,4"	Stainless Steel	\$1,964.00



Opti	Options for FD-890 Series					
Suffix	Description	List Price				
None P T X -13 -S0	No Hub Outlet Push-On Outlet Threaded Outlet Inside Caulk Galvanized Body and Clamp Side Outlet	No Add No Add \$113.50 No Add 275.50 307.00				

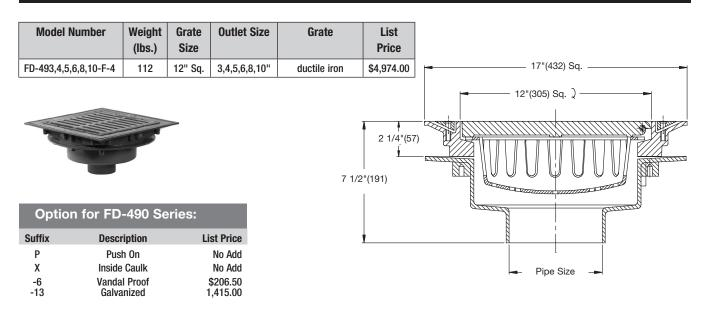




Consult factory for all applications outside of listed parameters. Prices do not include applicable taxes Prices do not include applicable taxes.

Parking Deck Drains

FD-490-F-4 Parking Structure Drain with Heavy Duty Grate and Bucket

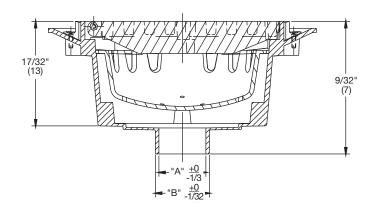


FD-490-F-80 Aluminum Parking Structure Drain with Heavy Duty Grate and Bucket

Model Number	Weight (lbs.)	Grate Size	Outlet Size	Grate	List Price
FD-493, 4, 6, 8,-F-80	112	12" Sq.	3,4,6,8,"	aluminum	\$5,076.00



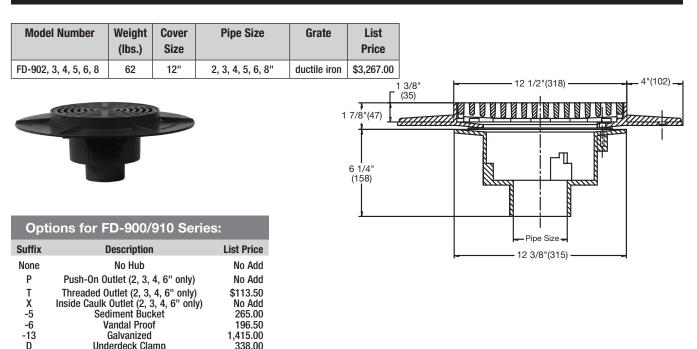
Option for FD-490 Series:					
Suffix	Description	List Price			
-6 -13	Vandal Proof Galvanized	\$206.50 1.415.00			





Parking Deck Drains

Parking Deck Drain for Precast Slabs FD-900



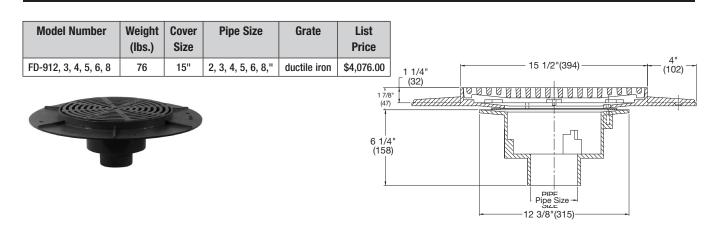
FD-910	Parking Deck Drain For Precast Slabs

Vandal Proof

Galvanized Underdeck Clamp 265.00 196.50

1,415.00

338.00



Opt	ions for FD-900/910 Series	s:
Suffix	Description	List Price
None	No Hub	No Add
Р	Push-On Outlet (2, 3, 4, 6" only)	No Add
Т	Threaded Outlet (2, 3, 4, 6" only)	\$113.50
Х	Inside Caulk Outlet (2, 3, 4, 6" only)	No Add
-5	Sediment Bucket	265.00
-6	Vandal Proof	206.50
-13	Galvanized	1,415.00
D	Underdeck Clamp	338.00

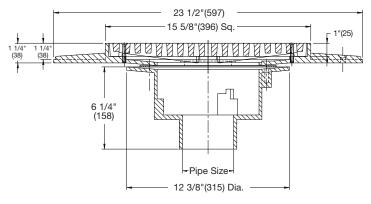


Parking Deck Drains

Parking Deck Drain For Precast Slabs FD-920 **Model Number List Price** Weight Cover **Pipe Size** Grate (lbs.) Size FD-922, 3, 4, 5, 6, 8 48 10" 2, 3, 4, 5, 6, 8," ductile iron \$1,572.00 4" (102) 10 7/16"(265) 1 7/32"(30) Ø Ð 1 3/4"(44) ¥77777777 Л 6 1/4" (158) - Pipe Size -12-3/8"(314)

FD-93	30	Parking Deck Drain For Precast Slabs				
Model N	umber	Weight	Cover	Pipe Size	Grate	List
		(lbs.)	Size			Price
FD-932, 3, 4	l, 5, 6, 8	85	15" Sq.	2, 3, 4, 5, 6, 8,"	ductile iron	\$4,283.00





Options for FD-930 Series:					
Suffix	Description	List Price			
None	No Hub	No Add			
Р	Push-On Outlet (2, 3, 4, 6" only)	No Add			
Т	Threaded Outlet (2, 3, 4, 6" only)	\$113.50			
Х	Inside Caulk Outlet (2, 3, 4, 6" only)	No Add			
-5	Sediment Bucket	265.00			
-6	Vandal Proof	206.50			
-13	Galvanized	1,415.00			
D	Underdeck Clamp	338.00			



Floor Drains with Stainless Steel Strainers

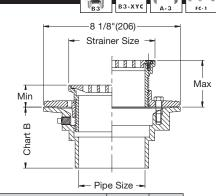
FD-1100-A

Floor Drain with Round Stainless Steel Strainer

Model Number	Weight (lbs.)	Str. Size	Pipe Size	Strainer	List Price
FD-1102,3,4-A5	11	5"	2,3,4"	stainless steel	\$1,002.00
FD-1102,3,4-A6	12.5	6"	2,3,4"	stainless steel	1,211.00
FD-1102,3,4-A8	16	8"	2,3,4"	stainless steel	1,661.00



Chart A						
Strainer	Min.	Max.				
5"	13/16"	3 1/4"				
6"	7/8"	3 3/8"				
8"	7/8"	3 1/4"				



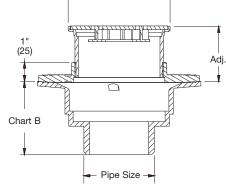
Ŷ

	Ch				
Pipe Size	No Hub	Push On	Female Thread	Inside Caulk	PVC/ Abs
2"	3 5/8"	4 1/4"	4 1/4"	4 1/2"	4"
3"	3 5/8"	4 1/4"	4 1/4"	4 1/2"	4"
4"	3 5/8"	4 1/4"	4 1/4"	4 1/2"	4"
6"	3 1/2"	-	-	-	-

FD-1100-A-LR

Floor Drain with Ligature Resistant Round Strainer

Model Number	Weight (lbs.)	Str. Size	Pipe Size	Strainer	List Price
FD-1102, 3, 4-A5-LR	11	5"	2,3,4"	stainless steel	\$3,260.00
FD-1102, 3, 4-A6-LR	12.5	6"	2,3,4"	stainless steel	3,521.00
FD-1102, 3, 4-A8-LR	16	8"	2,3,4"	stainless steel	5,081.00



5"(127)

Chart A						
Strainer Min. Ma						
13/16"	2 1/2"					
7/8"	2 3/4"					
7/8"	3 1/4"					
	13/16" 7/8"					

Chart B									
Pipe No Size Hub		Push Female On Thread		Inside Caulk	PVC/ ABS				
2"(51)	3 5/8"(92)	4 1/4"(108)	4 1/4"(108)	4 1/2"(114)	4"(102)				
3"(76)	3 5/8"(92)	4 1/4"(108)	4 1/4"(108)	4 1/2"(114)	4"(102)				
4"(102)	3 5/8"(92)	4 1/4"(108)	4 1/4"(108)	4 1/2"(114)	4"(102)				
6"(152)	3 1/2"(89)	-	-	-	-				

Options for FD-1100-A / FD-1100-A-LR Series:

®

Suffix	Description	List Price	Suffix	Description	List Price
None	No Hub Outlet	No Add	-60	PVC Body w/Socket Outlet (2,3,4" only)	No Add
P T	Push-On Outlet Threaded Outlet	No Add \$113.50	-61 -F4-3	ABS Body w/Socket Outlet (2,3,4" only) 4" Round SS Funnel (FD-1100-A Only)	No Add \$766.50
Х	Inside Caulk	No Add	-F4-50	4" Round Cast Iron Funnel (FD-1100-A Only)	251.50
None	6" Outlet No Hub Only	169.50	-F4-1	4" Round Nickel Bronze Funnel (FD-1100-A Only)	600.00
-5	Sediment Bucket	152.00	-F6-1	6" Round Nickel Bronze Funnel (FD-1100-A Only)	876.50
-6	Vandal Proof	76.50	-G-50	4x9" Oval Cast Iron Funnel (FD-1100-A Only)	593.00
-7	Trap Primer Tapping	No Add	-G-1	4x9" Oval Nickel Bronze Funnel (FD-1100-A Only)	1,223.00
-8	Ball Float Backwater Valve (2,3,4" only)	529.00	-S0	Side Outlet (2,3,4" only)	307.00
-13	Galvanized Body	271.50			
-15	Strainer Extension (DD-50)	198.50			
-28	304 SS Body and Collar (No Hub Only)	1,276.00			



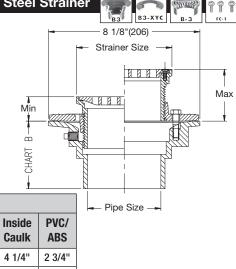
Consult factory for all applications outside of listed parameters.

FD-1100-B

Floor Drain with Heavy Duty Round Stainless Steel Strainer

Model Number	Weight (lbs.)	Str. Size	Pipe Size	Strainer	List Price
FD-1102,3,4-B5	11	5"	2,3,4"	stainless steel	\$1,138.00
FD-1102,3,4-B6	12.5	6"	2,3,4"	stainless steel	1,351.00
FD-1102,3,4-B8	16	8"	2,3,4"	stainless steel	1,661.00





2					C	hart B		
Chart A			Pipe Size	No Hub	Push On	Female Thread	Inside Caulk	PVC/ ABS
Strainer	Min.	Max.	2"	3 5/8"	3 5/8"	4 1/4"	4 1/4"	2 3/4"
5"	13/16"	2 1/2"	3"	3 5/8"	4"	4 1/4"	4 1/4"	3 5/8"
6"	7/8"	2 3/4"	4"	3 5/8"	4"	4 1/4"	4 1/4"	3 7/8"
8"	7/8"	3 1/4"	6"	3 1/2"	-	-	-	-

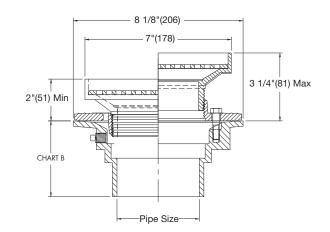
FD-1100-ER

Floor Drain with Stainless Steel Extended Rim Strainer

Model Number	Weight (lbs.)	Str. Size	Pipe Size	Strainer	List Price
FD-1102,3,4-ER7	11	7"	2,3,4"	stainless steel	\$1,796.00



Pipe Size	No Hub	Push On	PVC/ Abs
2"	4 3/4"	5 1/2"	4"
3"	4 3/4"	5 1/2"	4"
4"	4 3/4"	5 1/2"	4"



Options for FD-1100 Series:								
Suffix	Description	List Price	Suffix	Description	List Price			
None	No Hub Outlet	No Add	-60	PVC Body w/Socket Outlet (2,3,4" only)	No Add			
Р Т	Push-On Outlet Threaded Outlet	No Add \$113.50	-61 -F4-3	ABS Body w/Socket Outlet (2,3,4" only) 4" Round SS Funnel	No Add \$766.50			
X -5 -6 -7 -8 -13 -15	Inside Caulk 6" Outlet No Hub Only Sediment Bucket Vandal Proof Trap Primer Tapping Ball Float Backwater Valve (2,3,4" only) Galvanized Body Strainer Extension (DD-50)	No Add 169.50 152.00 76.50 No Add 529.00 271.50 198.50	-F4-50 -F4-1 -F6-1 -G-50 -G-1 -S0	4" Round Cast Iron Funnel 4" Round Nickel Bronze Funnel 6" Round Nickel Bronze Funnel 4x9" Oval Cast Iron Funnel 4x9" Oval Nickel Bronze Funnel Side Outlet (2,3,4" only)	251.50 600.00 876.50 593.00 1,223.00 307.00			



FD-1100-L

Floor Drain with Heavy Duty Square Stainless Steel Strainer

Model Number	Weight (lbs.)	Str. Size	Pipe Size	Strainer	List Price
FD-1102,3,4-L5	10	5"x5"	2,3,4"	stainless steel	\$1,223.00
FD-1102,3,4-L6	14	6"x6"	2,3,4"	stainless steel	1,482.00
FD-1102,3,4-L8	16	8"x8"	2,3,4"	stainless steel	1,897.00



B3 B3-XYC L-3	FC-1
 8 1/8"(2Ö6)── -	
Strainer Size	
Min Hereitararara Min Hereitarararara Ho Hereitarararararara Hereitararararararararararararararararararar	Max
nside PVC/	

6

999

99

//P

				Chart B						
			Pipe	No	Push	Female	Inside	PVC/		
C	Chart A		Size	Hub	On	Thread	Caulk	ABS		
Strainer	Min.	Max.	2"	3 5/8"	3 5/8"	4 1/4"	4 1/4"	2 3/4"		
5"x5"	7/8"	3 1/4"	3"	3 5/8"	4"	4 1/4"	4 1/4"	3 5/8"		
6"x6"	1"	3 1/4"	4"	3 5/8"	4"	4 1/4"	4 1/4"	3 7/8"		
8"x8"	1 3/8"	3 5/8"	6"	3 1/2"	-	-	-	-		

FD-1100-M

Floor Drain with Square Stainless Steel Strainer

Model Number	Weight (lbs.)	Str. Size	Pipe Size	Strainer	List Price
FD-1102,3,4-M5	11	5"x5"	2,3,4"	stainless steel	\$1,106.00
FD-1102,3,4-M6	12.5	6"x6"	2,3,4"	stainless steel	1,482.00
FD-1102,3,4-M8	16	8"x8"	2,3,4"	stainless steel	1,663.00



-	8 1/8"(206)	
Min	Strainer Size	Max
CHART B		
	l ◄— Pipe Size —►	

B3-XYC

Optic	ons for FD-1100 Series:				
Suffix	Description	List Price	Suffix	Description	List Price
None P T	No Hub Outlet Push-On Outlet Threaded Outlet	No Add No Add \$113.50	-60 -61 -F4-3	PVC Body w/Socket Outlet (2,3,4" only) ABS Body w/Socket Outlet (2,3,4" only) 4" Round SS Funnel	No Add No Add \$766.50
X None -5 -6 -7 -8 -13 -15 -28	Inside Caulk 6" Outlet No Hub Only Sediment Bucket Vandal Proof Trap Primer Tapping Ball Float Backwater Valve (2,3,4" only) Galvanized Body Strainer Extension (DD-50) 304 SS Body and Collar (No Hub Only)	No Add 169.50 76.50 No Add 529.00 271.50 198.50 1.276.00	-F4-50 -F4-1 -F6-1 -G-50 -G-1 -S0	4" Round Cast Iron Funnel 4" Round Nickel Bronze Funnel 6" Round Nickel Bronze Funnel 4x9" Oval Cast Iron Funnel 4x9" Oval Nickel Bronze Funnel Side Outlet (2,3,4" only)	251.50 600.00 876.50 593.00 1,223.00 307.00



[®] Consult factory for all applications outside of listed parameters.

FD-1100-M-LR

Floor Drain with Ligature Resistant Square Strainer

Model Number	Weight (lbs.)	Str. Size	Pipe Size	Strainer	List Price
FD-1102, 3, 4-M5-LR	11	5"	2,3,4"	stainless steel	\$3,514.00
FD-1102, 3, 4-M6-LR	12.5	6"	2,3,4"	stainless steel	3,637.00
FD-1102, 3, 4-M8-LR	16	8"	2,3,4"	stainless steel	4,538.00



Chart A							
Strainer	Min.	Max.					
5"	13/16"	2 1/2"					
6"	7/8"	2 3/4"					
8"	1 3/8"	3 5/8"					

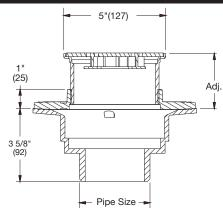


	Chart B								
Pipe Size	No Hub	Push On	Female Thread	Inside Caulk	PVC/ ABS				
2"(51)	3 5/8"(92)	4 1/4"(108)	4 1/4"(108)	4 1/2"(114)	4"(102)				
3"(76)	3 5/8"(92)	4 1/4"(108)	4 1/4"(108)	4 1/2"(114)	4"(102)				
4"(102)	3 5/8"(92)	4 1/4"(108)	4 1/4"(108)	4 1/2"(114)	4"(102)				
6"(152)	3 1/2"(89)	-	-	-	-				


Options for FD-1100-M-LR Series:

Suffix	Description	List Price	Suffix	Description	List Price
None	No Hub Outlet	No Add	-60	PVC Body w/Socket Outlet (2,3,4" only)	No Add
P T	Push-On Outlet Threaded Outlet	No Add \$113.50	-61 -F4-3	ABS Body w/Socket Outlet (2,3,4" only) 4" Round SS Funnel	No Add \$766.50
Х	Inside Caulk	No Add	-F4-50	4" Round Cast Iron Funnel	251.50
None	6" Outlet No Hub Only	169.50	-F4-1	4" Round Nickel Bronze Funnel	600.00
-5	Sediment Bucket	152.00	-F6-1	6" Round Nickel Bronze Funnel	876.50
-6	Vandal Proof	76.50	-G-50	4x9" Oval Cast Iron Funnel	593.00
-7	Trap Primer Tapping	No Add	-G-1	4x9" Oval Nickel Bronze Funnel	1,223.00
-8	Ball Float Backwater Valve (2,3,4" only)	529.00	-S0	Side Outlet (2,3,4" only)	307.00
-13	Galvanized Body	271.50			
-15	Strainer Extension (DD-50)	198.50			
-28	304 SS Body and Collar (No Hub Only)	1,276.00			

FD-1160

Chemical Resistant Floor Drain

lodel Number	Weight (lbs.)	Str. Size	Pipe Size	Strainer	List Price				203) — — —	
D-1162,3,4	6	6 1/2"	2,3,4"	PVC	\$623.00			0 1/2	(105)	
Options fo	r FD-11	60 Ser	ies:		3	<mark>↓</mark> 3/4"(19) ¥				3"(76)
Suffix	Descript	tion	Lis	t Price						
-5	Sediment E		\$	152.00			1			
-6	Vandal P			76.50						
-F4-1 4" Rou -F6-1 6" Rou	rap Primer und Nickel B und Nickel B Ival Nickel E	Bronze Fui Bronze Fui	nnel nnel	No Add 600.00 876.50 223.00			ļ	Pipe	Size —	



FD-1190-PR

Pronto![®] Cast Iron Adjustable Floor Drain w/Integrated Level

Model Number	Weight Lbs.	Str. Size	Outlet Size	Strainer	List Price
FD-1192, 3, 4-PR5	14	5"(127)	2, 3, 4"	stainless steel	\$1,121.00
FD-1192, 3, 4-PR6	16	6"(152)	2, 3, 4"	stainless steel	908.00
FD-1192, 3, 4-PR7	18	7"(178)	2, 3, 4"	stainless steel	1,484.00
FD-1192, 3, 4-PR8	21	8''(203)	2, 3, 4"	stainless steel	2,099.00
FD-1196-PR5	14	5"(127)	6"	stainless steel	2,137.00
FD-1196-PR6	16	6"(152)	6"	stainless steel	2,137.00
FD-1196-PR7	18	7"(178)	6"	stainless steel	2,277.00
FD-1196-PR8	21	8''(203)	6"	stainless steel	2,277.00

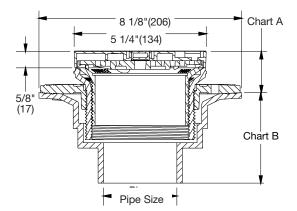


Chart A

Str. Size	Min.	Max.	Load Rating	Free Area Sq. In
5"(127)	1 3/4"(44)	4 1/4"(108)	MD	6 1/16"(154)
6"(152)	1 3/4"(44)	4 1/4"(108)	LD	10 3/4"(273)
7"(178)	1 7/8"(48)	4 3/8"(111)	LD	13 1/4"(337)
8''(203)	2"(51)	4 1/2"(114)	MD	19"(483)

	Chart B									
Pipe Size	Std. No Hub	P Push On	T Female Thread	X Inside Caulk	60 PVC					
2"(51)	3 5/8"(92)	4 1/4"(108)	4 1/4"(108)	4 1/2"(114)	4''(102)					
3"(76)	3 5/8"(92)	4 1/4"(108)	4 1/4"(108)	4 1/2"(114)	4''(102)					
4''(102)	3 5/8"(92)	4 1/4"(108)	4 1/4"(108)	4 1/2"(114)	4''(102)					
6"(152)	3 1/2"(89)									

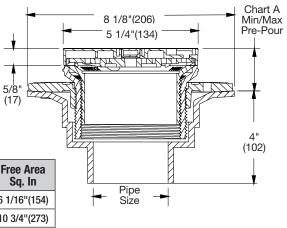
FD-1190-PR-60

Pronto[®] PVC Adjustable Floor Drain w/Integrated Level

Model Number	Weight Lbs.	Str. Size	Outlet Size	Strainer	List Price
FD-1192, 3, 4-PR5-60	5	5"(127)	2, 3, 4"	stainless steel	\$754.00
FD-1192, 3, 4-PR6-60	6	6"(152)	2, 3, 4"	stainless steel	908.00
FD-1192, 3, 4-PR7-60	7	7"(178)	2, 3, 4"	stainless steel	1,276.00
FD-1192, 3, 4-PR8-60	8	8''(203)	2, 3, 4"	stainless steel	1,961.00

CHIES SHIT	Γ
A B	
6.8.	

Chart A									
Strainer Size	Min.	Max.	Load Rating	Free Area Sq. In					
5"(127)	2 1/2"(64)	4 1/4"(108)	MD	6 1/16"(154)					
6"(152)	2 1/2"(64)	4 1/4"(108)	LD	10 3/4"(273)					
7"(178)	2 5/8"(67)	4 3/8"(111)	LD	13 1/4"(337)					
8"(203)	2 3/4"(70)	4 1/2"(114)	MD	19"(483)					
		· · · · · · · · · · · · · · · · · · ·		·					



Options for FD-1190-PR/FD-1190-PR-60 Series:

Suffix	Description	List Price	Suffix	Description	List Price
None	No Hub Outlet (FD-1190-PR 2, 3, 4" Only)	No Add	-15	Strainer Extension (DD-50)	\$170.50
None	No Hub Outlet (FD-1190-PR 6"Only)	\$144.50	-61	ABS Body w/Socket Outlet (FD-1190-PR Only)	121.00
Р	Push-On Outlet (FD-1190-PR Only)	No Add	-F4-50	4" Round Cast Iron Funnel	215.50
Т	Threaded Outlet (FD-1190-PR Only)	96.75	-F4-1	4" Round Nickel Bronze Funnel	513.50
Х	Inside Caulk (FD-1190-PR Only)	No Add	-F6-1	6" Round Nickel Bronze Funnel	751.50
-7	Trap Primer Tapping	No Add	-G-50	4" x 9" Oval Cast Iron Funnel	508.50
-8	Ball Float Backwater Valve (2, 3, 4" Only)	453.50	-G-1	4" x 9 Oval Nickel Bronze Funnel	1,048.00
-13	Galvanized Body (FD-1190-PR Only)	235.50	-S0	Side Outlet (FD-1190-PR 2, 3, 4" Only)	262.50

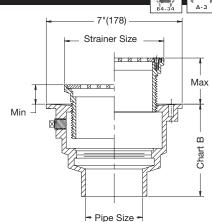
Consult factory for all applications outside of listed parameters.

On-Grade Floor Drains with Stainless Steel Strainers

FD-1200-A

Floor Drain with Heavy Duty Round Stainless Steel Strainer

Model Number	Weight (lbs.)	Str. Size	Pipe Size	Strainer	List Price
FD-1202,3,4-A5	8	5"	2,3,4"	stainless steel	\$823.00
FD-1202,3,4-A6	9.5	6"	2,3,4"	stainless steel	929.50
FD-1202,3,4-A8	16	8"	2,3,4"	stainless steel	1,615.00





C	hart A	
Str. Dia.	Min.	Max.
5"	7/16"	2 1/4"
6"	5/8"	2 1/4"
8"	3/4"	2 3/4"

Pipe Size	No Hub	Push On	PVC/ ABS
2"	4 3/4"	5 1/2"	4"
3"	4 3/4"	5 1/2"	4"
4"	4 3/4"	5 1/2"	4"

Min

FD-1200-B

Floor Drain with Heavy Duty Round Stainless Steel Strainer

Model Number	Weight (lbs.)	Str. Size	Pipe Size	Strainer	List Price
FD-1202,3,4-B5	11	5"	2,3,4"	stainless steel	\$1,048.00
FD-1202,3,4-B6	12.5	6"	2,3,4"	stainless steel	1,199.00
FD-1202,3,4-B8	16	8"	2,3,4"	stainless steel	2,140.00



	B4-34	B-3
	- 7"(178) -	
	- Strainer Size	
		•
-		Max
+		_
. –		
		В
		Chart B
	- Pipe Size	

WWATTS®

				Chart B			
Chart A				Pipe	No	Push	PVC/
Str. Dia.	Min.	Max.		Size	Hub	On	ABS
5"	7/16"	2 1/4"		2"	4 3/4"	5 1/2"	4"
6"	5/8"	2 1/4"		3"	4 3/4"	5 1/2"	4"
8"	3/4"	2 3/4"		4"	4 3/4"	5 1/2"	4"

Options for FD-1200 Series:

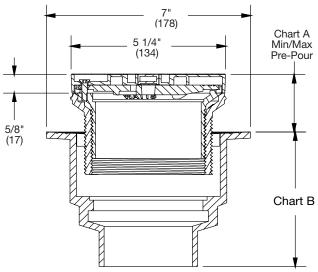
Suffix	Description	List Price	Suffix	Description	List Price
None	No Hub	No Add	-28	304SS Body & Collar w/BW Connection (No Hub Only)	\$1,276.00
Р	Push-On Outlet	No Add	-60	PVC Body w/Socket Outlet	No Add
Х	Inside Caulk	No Add	-61	ABS Body w/Socket Outlet	No Add
-5	Sediment Bucket	\$152.00	-F4-3	4" Round SS Funnel	766.50
-6	Vandal Proof	76.50	-F4-50	4" Round Cast Iron FUnnel	251.50
-7	Trap Primer Tapping	No Add	-F4-1	4" Round Nickel Bronze Funnel	600.00
-8 -13 -15	Ball Float Backwater Valve (2,3,4" Only) Galvanized Body Strainer Extension (DD-50)	529.00 274.50 198.50	-F6-1 -G-50 -G-1	6" Round Nickel Bronze Funnel 4x9" Oval Cast Iron Funnel 4x9" Oval Nickel Bronze Funnel	876.50 593.00 1,223.00

Consult factory for all applications outside of listed parameters.

FD-1290-PR

Pronto!® Cast Iron Adjustable Floor Drain w/Integrated Level

Model Number	Weight Lbs.	Str. Size	Outlet Size	Strainer	List Price
FD-1292, 3, 4-PR5	13	5"(127)	2, 3, 4"	stainless steel	\$975.50
FD-1292, 3, 4-PR6	15	6"(152)	2, 3, 4"	stainless steel	1,099.00
FD-1292, 3, 4-PR7	17	7"(178)	2, 3, 4"	stainless steel	1,458.00
FD-1292, 3, 4-PR8	20	8"(203)	2, 3, 4"	stainless steel	2,072.00





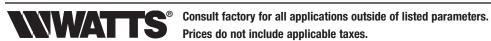
	í í
0-7/8" Adj. Post-Pour	
2 3/8" (61)	
_ t	

Chart A								
Strainer Size	Min.	Max.	Load Rating	Free Area Sq. In				
5"(127)	1 1/2"(38)	3 1/4"(83)	MD	6 1/16"(154)				
6"(152)	1 1/2"(38)	3 1/4"(83)	LD	10 3/4"(273)				
7"(178)	1 9/16"(40)	3 5/16"(84)	LD	13 1/4"(337)				
8"(203)	1 11/16"(43)	3 7/16"(87)	MD	19"(483)				

Cha		D
Ulla	ſι	D

Pipe Size	Std. No Hub	P Push On	60/61 PVC/ ABS
2"(51)	4 1/2"(114)	5 1/2"(140)	4"(102)
3"(76)	4 1/2"(114)	5 1/2"(140)	4"(102)
4"(102)	4 3/4"(121)	5 1/2"(140)	4"(102)

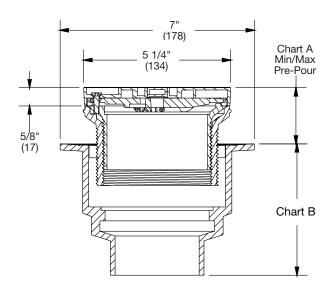
Options f	or FD-1290-PR Series				
Suffix	Description	List Price	Suffix	Description	List Price
None	No Hub Outlet	No Add	-15	Strainer Extension (DD-50)	\$198.50
Р	Push-On Outlet	No Add	-F4-50	4" Round Cast Iron Funnel	251.50
Т	Threaded Outlet	\$113.50	-F4-1	4" Round Nickel Bronze Funnel	600.00
Х	Inside Caulk	No Add	-F6-1	6" Round Nickel Bronze Funnel	876.50
-7	Trap Primer Tapping	No Add	-G-1	4x9" Oval Nickel Bronze Funnel	1,223.00
-8	Ball Float Backwater Valve (2, 3, 4" Only)	529.00			
-13	Galvanized Body	274.50			



FD-1290-PR-60

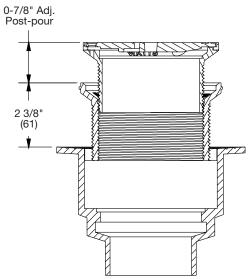
Prontol® PVC Adjustable Floor Drain w/Integrated Level

Model Number	Weight Lbs.	Str. Size	Outlet Size	Strainer	List Price
FD-1292, 3, 4-PR5-60	4	5"(127)	2, 3, 4"	stainless steel	\$725.50
FD-1292, 3, 4-PR6-60	5	6"(152)	2, 3, 4"	stainless steel	880.00
FD-1292, 3, 4-PR7-60	6	7"(178)	2, 3, 4"	stainless steel	1,248.00
FD-1292, 3, 4-PR8-60	7	8"(203)	2, 3, 4"	stainless steel	1,932.00









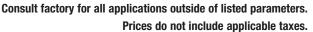
Strainer Size	Min.	Load Rating	Free Area Sq. In	
5"(127)	1 1/2"(38)	3 1/4"(83)	MD	6 1/16"(154)
6"(152)	1 1/2"(38)	3 1/4"(83)	LD	10 3/4"(273)
7"(178)	1 9/16"(40)	3 5/16"(84)	LD	13 1/4"(337)
8''(203)	1 11/16"(43)	3 7/16"(87)	MD	19"(483)

. .

Chart	B
-------	---

Pipe Size	60 PVC
2"(51)	4 1/2"(114)
3"(76)	4 1/2"(114)
4"(102)	4 1/2"(114)

Options for	r FD-1290-PR-60 Series				
Suffix	Description	List Price	Suffix	Description	List Price
-7	Trap Primer Tapping	No Add	-G-1	4x9" Oval Nickel Bronze Funnel	\$1,163.00
-8	Ball Float Backwater Valve	\$529.00			
-61	ABS Body w/Socket Outlet	14200			
-F4-50	4" Round Cast Iron Funnel	251.50			
F4-1	4" Round Nickel Bronze Funnel	600.00			
-F6-1	6" Round Nickel Bronze Funnel	876.50			
-G-50	4x9" Oval Cast Iron Funnel	593.00			
-15	Strainer Extension (DD-50)	198.50			



On-Grade Floor Drains with Stainless Steel Strainers

Floor Drain with Heavy Duty Square Stainless Steel Strainer



Floor Drain with Stainless Steel Extended Rim Strainer

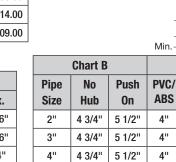
Model Number	Weight (lbs.)	Str. Size		pe ze	Strainer		List Price	
FD-1202,3,4-ER7	11	7"	2,3	2,3,4" stainless ste			\$1,706.00	
			Pipe Size		Pus On			
0)				2"	4 3/4"	5 1/2	2" 4"	
				3"	4 3/4"	5 1/2	2" 4"	
				4"	4 3/4"	5 1/2	2" 4"	



Model Number	Weight (lbs.)	Str. Size	Pipe Size	Strainer	List Price
FD-1202,3,4-L5	10	5x5""	2,3,4"	stainless steel	\$1,133.00
FD-1202,3,4-L6	14	6x6"	2,3,4"	stainless steel	1,414.00
FD-1202,3,4-L8	16	8x8"	2,3,4"	stainless steel	1,809.00



Chart A					
Strainer	Min.	Max.			
5"x5"	1 1/2"	2 5/16"			
6"x6"	1 1/2"	2 5/16"			
8"x8"	3/4"	2 3/4"			



FD-1200-M

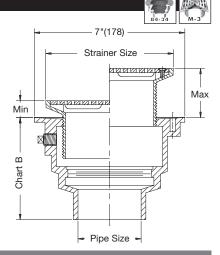
Floor Drain with Square Stainless Steel Strainer

Model Number	Weight (lbs.)	Str. Size	Pipe Size	Strainer	List Price
FD-1202,3,4-M5	10	5"x5"	2,3,4"	stainless steel	\$1,036.00
FD-1202,3,4-M6	12.5	6"x6"	2,3,4"	stainless steel	1,414.00
FD-1202,3,4-M8	16	8"x8"	2,3,4"	stainless steel	1,649.00



(Chart A	
Strainer	Min.	Max.
5"x5"	1 1/2"	2 5/16"
6"x6"	1 1/2"	2 5/16"
8"x8"	1 1/2"	2 3/4"

Pipe Size	No Hub	Push On	PVC/ Abs
2"	4 3/4"	5 1/2"	4"
3"	4 3/4"	5 1/2"	4"
4"	4 3/4"	5 1/2"	4"



- Pipe Size

7"(178)

Pipe Size

anananan

7"(178) Strainer Size

aqaaaa,

Max.

ш Chart

2 7/16"(62) Max 1 11/16"(42) Min

Chart B

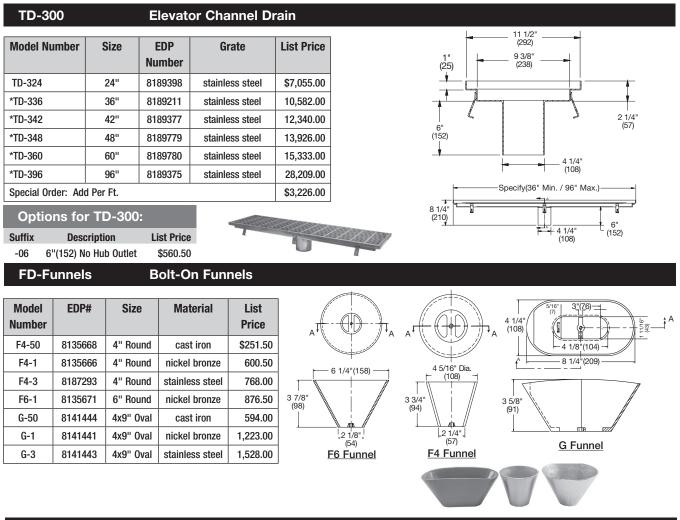
Options for FD-1200 Series:

WWATTS®

SuffixDescriptionList PriceSuffixDescriptionList PriceNoneNo HubNo Add-28304SS Body & Collar w/BW Connection (No Hub only)\$1,276.00PPush-On OutletNo Add-60PVC Body w/Socket OutletNo AddXInside CaulkNo Add-61ABS Body w/Socket OutletNo Add-5Sediment Bucket\$152.00-F4-34" Round SS Funnel766.50-6Vandal Proof76.50-F4-504" Round Cast Iron FUnnel251.50-7Trap Primer TappingNo Add-F6-16" Round Nickel Bronze Funnel600.00-8Ball Float Backwater Valve (2,3,4" Only)529.00-F6-16" Round Nickel Bronze Funnel876.50-13Galvanized Body274.50-G-504x9" Oval Cast Iron Funnel593.00-15Strainer Extension (DD-50)198.50-G-14x9" Oval Nickel Bronze Funnel1,223.00						
PPush-On OutletNo Add-60PVC Body w/Socket OutletNo AddXInside CaulkNo Add-61ABS Body w/Socket OutletNo Add-5Sediment Bucket\$152.00-F4-34" Round SS Funnel766.50-6Vandal Proof76.50-F4-504" Round Cast Iron FUnnel251.50-7Trap Primer TappingNo Add-F4-14" Round Nickel Bronze Funnel600.00-8Ball Float Backwater Valve (2,3,4" Only)529.00-F6-16" Round Nickel Bronze Funnel876.50-13Galvanized Body274.50-G-504x9" Oval Cast Iron Funnel593.00	Suffix	Description	List Price	Suffix	Description	List Price
XInside CaulkNo Add-61ABS Body w/Socket OutletNo Add-5Sediment Bucket\$152.00-F4-34" Round SS Funnel766.50-6Vandal Proof76.50-F4-504" Round Cast Iron FUnnel251.50-7Trap Primer TappingNo Add-F4-14" Round Nickel Bronze Funnel600.00-8Ball Float Backwater Valve (2,3,4" Only)529.00-F6-16" Round Nickel Bronze Funnel876.50-13Galvanized Body274.50-G-504x9" Oval Cast Iron Funnel593.00	None	No Hub	No Add	-28	304SS Body & Collar w/BW Connection (No Hub only)	\$1,276.00
-5 Sediment Bucket \$152.00 -F4-3 4" Round SS Funnel 766.50 -6 Vandal Proof 76.50 -F4-50 4" Round Cast Iron FUnnel 251.50 -7 Trap Primer Tapping No Add -F4-1 4" Round Nickel Bronze Funnel 600.00 -8 Ball Float Backwater Valve (2,3,4" Only) 529.00 -F6-1 6" Round Nickel Bronze Funnel 876.50 -13 Galvanized Body 274.50 -G-50 4x9" Oval Cast Iron Funnel 593.00	Р	Push-On Outlet	No Add	-60	PVC Body w/Socket Outlet	No Add
-6 Vandal Proof 76.50 -F4-50 4" Round Cast Iron FUnnel 251.50 -7 Trap Primer Tapping No Add -F4-1 4" Round Nickel Bronze Funnel 600.00 -8 Ball Float Backwater Valve (2,3,4" Only) 529.00 -F6-1 6" Round Nickel Bronze Funnel 876.50 -13 Galvanized Body 274.50 -G-50 4x9" Oval Cast Iron Funnel 593.00	Х	Inside Caulk	No Add	-61	ABS Body w/Socket Outlet	No Add
-7Trap Primer TappingNo Add-F4-14" Round Nickel Bronze Funnel600.00-8Ball Float Backwater Valve (2,3,4" Only)529.00-F6-16" Round Nickel Bronze Funnel876.50-13Galvanized Body274.50-G-504x9" Oval Cast Iron Funnel593.00	-5	Sediment Bucket	\$152.00	-F4-3	4" Round SS Funnel	766.50
-8 Ball Float Backwater Valve (2,3,4" Only) 529.00 -F6-1 6" Round Nickel Bronze Funnel 876.50 -13 Galvanized Body 274.50 -G-50 4x9" Oval Cast Iron Funnel 593.00	-6	Vandal Proof	76.50	-F4-50	4" Round Cast Iron FUnnel	251.50
-13 Galvanized Body 274.50 -G-50 4x9" Oval Cast Iron Funnel 593.00	-7	Trap Primer Tapping	No Add	-F4-1	4" Round Nickel Bronze Funnel	600.00
	-					
-15 Strainer Extension (DD-50) 198.50 -G-1 4x9" Oval Nickel Bronze Funnel 1,223.00	-13		274.50	-G-50	4x9" Oval Cast Iron Funnel	593.00
	-15	Strainer Extension (DD-50)	198.50	-G-1	4x9" Oval Nickel Bronze Funnel	1,223.00



Channel Drains/Accessories

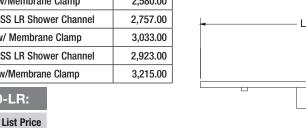


WSC-300-LR

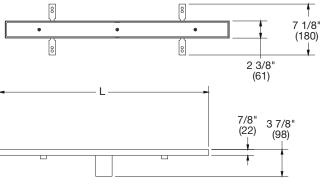
Ligature Resistant Waterline Shower Channel

Model Number	Pipe Size	Top Size	List Price		
WSC-312-LR	2"	12" SS LR Shower Channel	\$1,654.00		
WSC-312-LR-FC	2"	w/Membrane Clamp	1,820.00		
WSC-324-LR	2"	24" SS LR Shower Channel	1,930.00		
WSC-324-LR-FC	2"	w/Membrane Clamp	2,024.00		
WSC-330-LR	2"	30" SS LR Shower Channel	2,112.00		
WSC-330-LR-FC	2"	w/Membrane Clamp	2,212.00		
WSC-336-LR	2"	36" SS LR Shower Channel	2,288.00		
WSC-336-LR-FC	2"	w/Membrane Clamp	2,393.00		
WSC-342-LR	2"	42" SS LR Shower Channel	2,465.00		
WSC-342-LR-FC	2"	w/Membrane Clamp	2,580.00		
WSC-348-LR	2"	48" SS LR Shower Channel	2,757.00		
WSC-348-LR-FC	2"	w/ Membrane Clamp	3,033.00		
WSC-360-LR	2"	60" SS LR Shower Channel	2,923.00		
WSC-360-LR-FC	2"	w/Membrane Clamp	3,215.00		
Options for WSC-300-LR:					

No Add









Consult factory for all applications outside of listed parameters. Prices do not include applicable taxes.

Suffix

-E0

Description

End Outlet

Sanitary Floor Sinks

Table Of Contents

- Pictorial Index
- Recommendations
- Floor Sink Selection Factors **Materials Pipe Connections** Load Ratings **Design Considerations Commonly Specified Options Option Configurations**
- Typical Installations





Sanitary Floor Sinks

Pictorial Index





Recommendations

Watts Sanitary Floor Sinks are recommended for indirect waste reception, generally in food handling or preparation areas. Sanitary floor sinks are constructed of porcelain enamel coated cast iron, or type 304 stainless steel. The smooth interior and rounded corners eliminate areas where pockets of waste and bacteria might otherwise accumulate.

Floor Sink Selection Factors

Materials

Porcelain enamel coated cast iron

White, glasslike inorganic coating common in sanitary plumbing applications. Corrosion proof and easy to clean, in compliance with strict sanitation standards. Stainless steel

14 ga, in accordance with ASTM-351-Grade CF8 (Type 304) standard specification, Highly durable and resistant to corrosion.

PVC

Standard sch. 40 PVC, corrosion resistant, for direct solvent weld connection.

Pipe Connections

No hub (standard)

Butt connection using a no hub or neoprene coupling. Suitable for cast iron, plastic, and most other piping applications.

Push-on (-P)

ASTM C-564 gasket connection, with pipe stop. Suitable for no hub or service weight cast iron, sch. 40 plastic, and steel pipe. Not recommended for above grade.

Inside caulk

Used for lead and oakum joints, pipe is inserted through a caulk ring on the drain outlet.

Load Ratings

Floor sinks are not designed for traffic, and generally should not be specified in areas where traffic may occur. Please consult Watts technical support before specifying Sanitary Floor Sinks in an area subject to foot or other traffic.

Design Considerations

Porcelain grating

Porcelain floor sink grates are specifically designed to maximize flow through the grate.

Note: Porcelain grating is slippery and unstable, and cannot accept any foot or other traffic.

Above grade installation

Above grade floor sinks must be specified with a flange (option -F) to prevent water from seeping around the sink, and leaking through the floor. If the floor is properly waterproofed with a membrane, option -FC (flange and clamp) should be specified.



Floor Sink Selection Factors

Commonly Specified Options

-F Flange with Weepholes

Anchors the sink in above grade applications. Water seeping around the outside of the sink will stop at the flange, and return to the sink through the weepholes.

-FC Flange with Weepholes and Flashing Clamp

Flange and flashing clamp secure a waterproofing membrane in above grade applications.

-1 Nickel Bronze Rim & Grate

Finished area top assembly for porcelain enamel coated sinks.

-3 Stainless Steel Rim & Grate

Finished area top assembly for porcelain enamel coated sinks.

-5 Sediment Bucket

Catches debris at the drain to prevent it from collecting and blocking the p-trap.

-6 Vandal Proof

Grate secured with Allen Head screws. Security screws (Torx and Pin, Allen and Pin) may be specified for high security applications.

-7 Trap Primer Tapping

Plugged 1/2" threaded inlet on drain body, for connection to trap primer valve (see Watts #LFTP300-DR).

-9 Hinged Grate

Available on square top floor sinks with optional nickel bronze (-1) or stainless steel (-3) top assemblies. Provides easy

access to sediment buckets and drain lines requiring regular maintenance.

-21 Secondary Strainer

Fits in bottom of drain body, secondary protection against debris that bypasses sediment bucket.

-33 Less Grate

Grate removed for indirect waste reception.

-128 Grate with 2-1/2" Center Opening

For indirect waste line.

-150 1/2 Grate

Commonly specified under refrigeration cases. Receives indirect waste from back side, while grate covers exposed area.

-175 3/4 Grate

For indirect waste line.

-F4-1, -F6-1 Round Funnels

4" or 6" dia. nickel bronze round funnels to accept single condensate lines. Bolt supplied to attach funnel through underside of grate.

-G-1 Oval Funnel

4"x9" nickel bronze oval funnel, to accept multiple condensate lines. Bolt supplied to attach funnel through underside of grate.

-US Buy American Compliant

Product will be supplied with minimum 51% domestic content, in compliance with FAR 52.225-9 Buy American Act.

Option Configurations



-5 Sediment Bucket



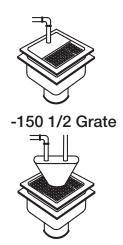
-175 3/4 Grate



-33 Less Grate



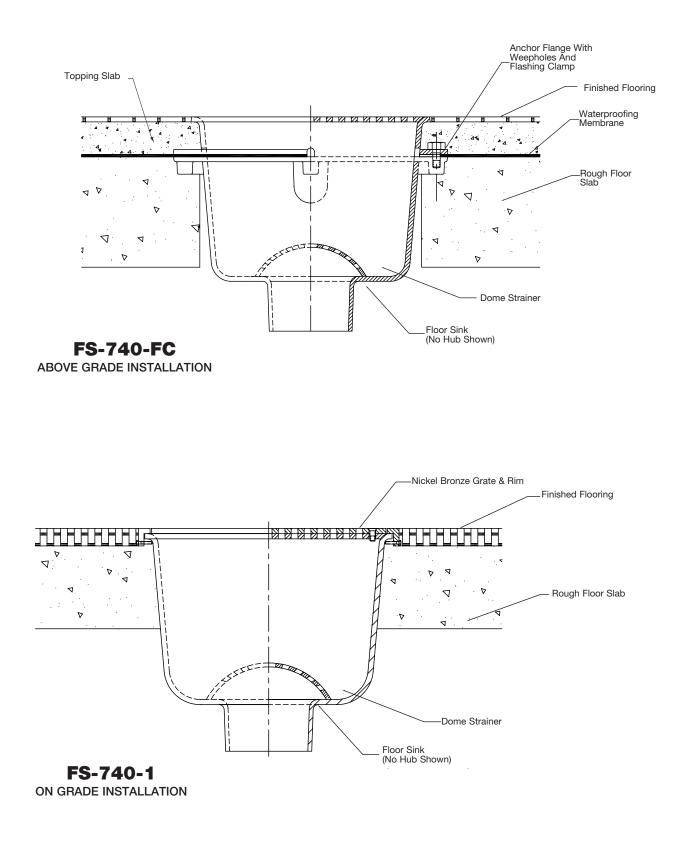




-G-1 NB Oval Funnel



Typical Installations



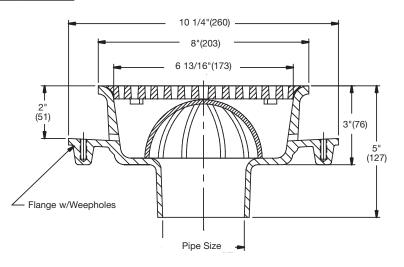


8" Round x 3" Deep Sanitary Floor Sink

Model Number	Weight (lbs.)	Top Size	Outlet Size	Тор	List Price	
FS-702, 3, 4	14	8" Round	2,3,4"	porcelain	\$1,923.00	
FS-702, 3, 4-1	20	8" Round	2,3,4"	nickel bronze	2,526.00	



FS-700



Options for FS-700 Series									
Suffix	Description	List Price	Suffix	Description	List Price				
None	No Hub	No Add	-150	1/2 Grate	No Add				
Р	Push-On Outlet	No Add	-175	3/4 Grate	No Add				
FC	Flange w/Weepholes & Flashing Clamp	\$262.00	-F4-1	4" Round Nickel Bronze Funnel	\$600.00				
-5	Sediment Bucket	312.00	-F6-1	6" Round Nickel Bronze Funnel	876.50				
-6	Vandal Proof (-1 Ony)	108.00	-G-1	4x9" Oval Nickel Bronze Funnel	1,223.00				
-7	Trap Primer Tapping	269.50							
-9 -21 -33	Hinged Grate (FS-710-1, -3 Only) Secondary Strainer Less Grate	492.50 95.25 -363.50							

Consult factory for all applications outside of listed parameters. Prices do not include applicable taxes.

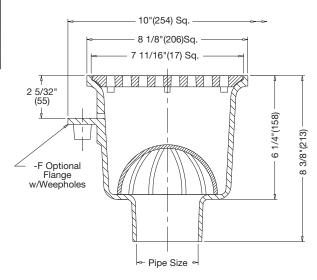


I

FS-710 8" Square x 6" Deep Sanitary Floor Sink

Model Number	Weight (lbs.)	Top Size	Outlet Size	Тор	List Price
FS-712, 3, 4	20	8" Sq.	2,3,4"	porcelain	\$2,202.00
FS-712, 3, 4-1	20	8" Sq.	2,3,4"	nickel bronze	2,806.00

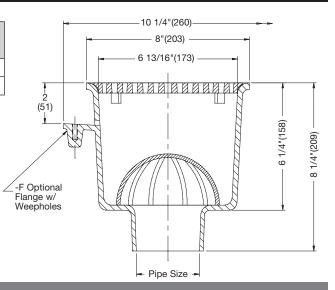




8" Round x 6" Deep Sanitary Floor Sink

Model Number	(lbs.)		Outlet Size	Тор	List Price
FS-722, 3, 4	16	8" Round	2,3,4"	porcelain	\$2,022.00
FS-722, 3, 4-1	16	8" Round	2,3,4"	nickel bronze	2,624.00





Options for FS-710/720 Series

Suffix	Description	List Price	Suffix	Description	List Price
None	No Hub	No Add	-21	Secondary Strainer	\$95.25
Р	Push-On Outlet	No Add	-33	Less Grate	-363.50
Х	Inside Caulk Outlet	No Add	-150	1/2 Grate	No Add
-F	Flange w/Weepholes	\$259.50	-175	3/4 Grate	No Add
-FC	Flange w/Weepholes & Flashing Clamp	521.00	-F4-1	4" Round Nickel Bronze Funnel	600.00
-3	Stainless Steel (Rim & Grate) (FS-710 Only)	826.50	-F6-1	6" Round Nickel Bronze Funnel	876.50
-5	Sediment Bucket	311.50	-G-1	4x9" Oval Nickel Bronze Funnel	1,223.00
-6	Vandal Proof (-1,-3 Only)	108.00			
-7	Trap Primer Tapping	269.50			
-9	Hinged Grate (FS-710-1, -3 Only)	492.50			



Consult factory for all applications outside of listed parameters.

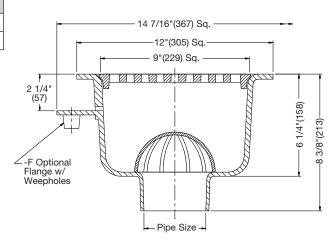
Prices do not include applicable taxes.

12" Square x 6" Deep Sanitary Floor Sink

Model Number	Weight Top (lbs.) Size		Outlet Size	Тор	List Price	
FS-732, 3, 4	32	12" Sq.	2,3,4"	porcelain	\$2,961.00	
FS-732, 3, 4-1	32	12" Sq.	2,3,4"	nickel bronze	4,011.00	

FS-730

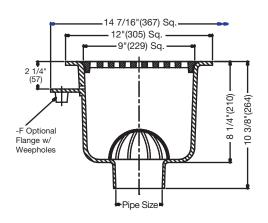




FS-740	12" Square x 8" Deep Sanitary Floor Sink

Model Number	er Weight Top (lbs.) Size		Outlet Size	Тор	List Price	
FS-742, 3, 4	34	12" Sq.	2,3,4"	porcelain	\$3,117.00	
FS-742, 3, 4-1	34	12" Sq.	2,3,4"	nickel bronze	4,168.00	





Options for FS-730 / FS-740 / FS-750 Series

Options i	01 F3-730 / F3-740 / F3-750 36	nes			
Suffix	Description	List Price	Suffix	Description	List Price
None	No Hub	No Add	-9	Hinged Grate (-1, -3 Only)	\$492.50
Р	Push-On Outlet	No Add	-21	Secondary Strainer	95.25
Х	Inside Caulk Outlet	No Add	-33	Less Grate	-363.50
-F	Flange w/Weepholes	\$542.50	-128	Grate with 2 1/2" Center Opening	251.50
-FC	Flange w/Weepholes & Flashing Clamp	813.00	-150	1/2 Grate	No Add
-3	Stainless Steel (Rim & Grate)	1,258.00	-175	3/4 Grate	No Add
-5	Sediment Bucket	447.00	-F4-1	4" Round Nickel Bronze Funnel	600.00
-6	Vandal Proof (-1,-3 Only)	108.00	-F6-1	6" Round Nickel Bronze Funnel	876.50
-7	Trap Primer Tapping	269.50	-G-1	4x9" Oval Nickel Bronze Funnel	1,223.00

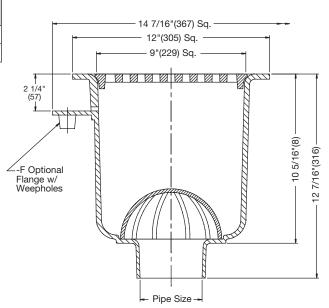


12" Square x 10" Deep Sanitary Floor Sink

Model Number	(lbs.) Size		Outlet Size	Тор	List Price	
FS-752, 3, 4	36	12" Sq.	2,3,4"	porcelain	\$3,280.00	
FS-752, 3, 4-1	36	12" Sq.	2,3,4"	nickel bronze	4,333.00	



FS-750

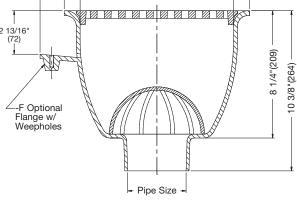


Options See Pg. 76

FS-760 12" Round x 8" Deep Sanitary Floor Sink

Model Number	Weight (lbs.)	Top Size	Outlet Size	Тор	List Price			15 1/8"(3 12"(305) 10"(254)) ———	-		
FS-762, 3, 4	32	12" Round	2,3,4"	porcelain	\$2,159.00	<u>.</u>						-
FS-762, 3, 4-1	32	12" Round	2,3,4"	nickel bronze	\$3,176.00	2 13/16"						
FS-762, 3, 4-1 32 12" Round 2,3,4" nickel bronze					(72)					1/4"	3"(264)	





Options for FS-760 Series:

Suffix	Description	List Price	Suffix	Description	List Price
None	No Hub	No Add	-21	Secondary Strainer	\$95.25
Р	Push-On Outlet	No Add	-33	Less Grate	-363.50
-F	Flange w/Weepholes	\$542.50	-150	1/2 Grate	No Add
-FC	Flange w/Weepholes & Flashing Clamp	813.00	-175	3/4 Grate	No Add
-5	Sediment Bucket	447.00	-F4-1	4" Round Nickel Bronze Funnel	600.00
-6	Vandal Proof (-1,-3 Only)	108.00	-F6-1	6" Round Nickel Bronze Funnel	876.50
-7	Trap Primer Tapping	269.50	-G-1	4x9" Oval Nickel Bronze Funnel	1,223.00



Consult factory for all applications outside of listed parameters.

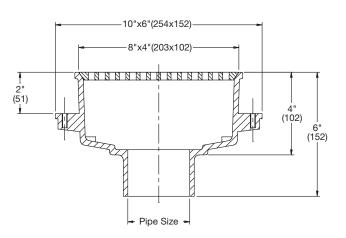
Prices do not include applicable taxes.

FS-770

8" x 4" x4" Deep Sanitary Floor Sink

Model Number	Weight (lbs.)	Top Size	Outlet Size	Тор	List Price
FS-772, 3,	16	4"x8"	2,3"	porcelain	\$2,202.00
FS-772, 3-1	16	4"x8"	2,3"	nickel bronze	2,732.00

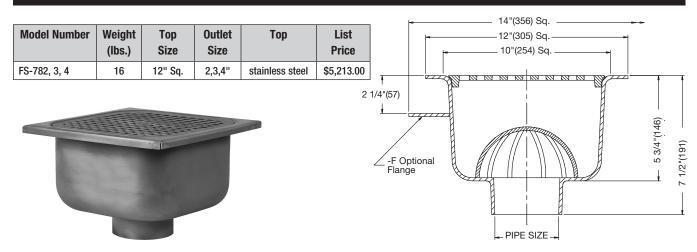




Options for FS-770 Series:								
Suffix	Description	List Price	Suffix	Description	List Price			
None	No Hub	No Add	-33	Less Grate	\$-363.50			
Р	Push-On Outlet	No Add	-150	1/2 Grate	No Add			
-FC	Flashing Clamp	\$257.00	F4-1	4" Round Nickel Bronze Funnel	600.00			
-5	Sediment Bucket	312.00	-F6-1	6" Round Nickel Bronze Funnel	876.50			
-6	Vandal Proof (-1, Only)	108.00	-G-1	4x9" Oval Nickel Bronze Funnel	1,223.00			
-7	Trap Primer Tapping	269.50						

FS-780

12" Square x 6" Deep Sanitary Floor Sink



Options f	or FS-780 Series:				
Suffix	Description	List Price	Suffix	Description	List Price
None	No Hub	No Add	-33	Less Grate	\$-1,578.00
Р	Push-On Outlet	No Add	-150	1/2 Grate	No Add
-F	Flange w/Weepholes	\$766.50	-175	3/4 Grate	No Add
-FC	Flange w/Weepholes & Flashing Clamp	1,441.00	-F4-1	4" Round Nickel Bronze Funnel	600.00
-5	Sediment Bucket	579.50	-F6-1	6" Round Nickel Bronze Funnel	876.50
-6	Vandal Proof	893.50	-G-1	4x9" Oval Nickel Bronze Funnel	1,223.00
-21	Secondary Strainer	95.25			

Consult factory for all applications outside of listed parameters.

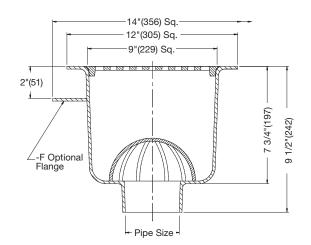
Prices do not include applicable taxes.

FS-790

12" Square x 8" Deep Stainless Steel Sanitary Floor Sink

Model Number	Weight (lbs.)	Top Size	Outlet Size	Тор	List Price
FS-792, 3, 4	18	12" Sq.	2,3,4"	stainless steel	\$5,451.00

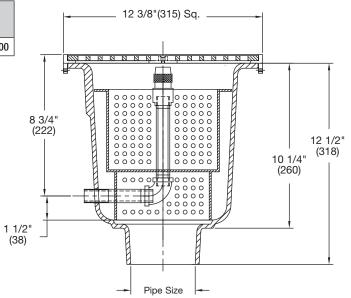




FS-800 Sanitary Can Wash

Model	Weight	Top	Outlet	Тор	List
Number	(lbs.)	Size	Size		Price
FS-804	39	12" Sq.	4"	nickel bronze	\$5,945.00

Options for FS-800 Series						
Suffix	Description	List Price				
-6	Vandal Proof	\$97.50				



Options f	or FS-780 and FS-790 Series:				
Suffix	Description	List Price	Suffix	Description	List Price
None	No Hub	No Add	-33	Less Grate	\$-1,578.00
Р	Push-On Outlet	No Add	-150	1/2 Grate	No Add
-F	Flange w/Weepholes	\$766.50	-175	3/4 Grate	No Add
-FC	Flange w/Weepholes & Flashing Clamp	1,441.00	-F4-1	4" Round Nickel Bronze Funnel	600.00
-5	Sediment Bucket	579.50	-F6-1	6" Round Nickel Bronze Funnel	876.50
-6	Vandal Proof	89350	-G-1	4x9" Oval Nickel Bronze Funnel	1,223.00
-21	Secondary Strainer	95.25			



Consult factory for all applications outside of listed parameters.

Prices do not include applicable taxes.

FS-850

16" Square x 12" Deep Sanitary Floor Sink

Model Number	Weight (lbs.)	Top Size	Outlet Size	Тор	List Price	
	(ius.)	3120	3120			18 7/8"(479)
FS-854,6	150	16" Sq.	4,6"	porcelain	\$6,556.00	16"(406) Sq
FS-854,6-1	150	16" Sq.	4,6"	nickel bronze	8,258.00	13"(330) Sq. ———
			1			2 1/4"(57) Flange w/ Weepholes Pipe Size

Options for	or ES-	850 9	Series
options ic			

Suffix	Description	List Price	Suffix	Description	List Price
-FC	Flashing Clamp	\$789.50	-150	1/2 Grate	No Add
-5	Sediment Bucket	1,159.00	-175	3/4 Grate	No Add
-6	Vandal Proof (-1 Only)	108.00	-F4-1	4" Round NB Funnel	\$600.00
-7	Trap Primer Tapping	269.50	-F6-1	6" Round NB Funnel	876.50
-9	Hinged Grate	492.50	-G-1	4x9" Oval NB Funnel	1,223.00
-33	Less Grate	-1,151.00			



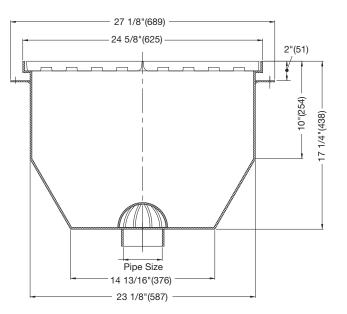
Sanitary Floor Receptor

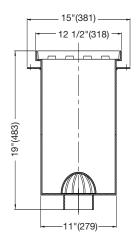
FS-900

12" x 24" x 17" Deep Floor Receptor

Model Number	Weight (lbs.)	Top Size	Outlet Size	Тор	List Price
FS-902,3,4,6	82	12"x24"	2,3,4,6"	ductile iron	\$13,275.00
FS-902,3,4,6-1	82	12"x24"	2,3,4,6"	nickel bronze	16,988.00







Options for FS-900 Series

Suffix	Description	List Price	Suffix	Description	List Price
None	No Hub	No Add	-150	1/2 Grate	No Add
Р	Push-On Outlet	No Add	-175	3/4 Grate	No Add
-FC	Flashing Clamp	\$789.50	-F4-1	4" Round Nickel Bronze Funnel	\$600.00
-5	SS Sediment Bucket	2,630.00	-F6-1	6" Round Nickel Bronze Funnel	876.50
-6	Vandal Proof	108.00	-G-1	4x9" Oval Nickel Bronze Funnel	1,223.00
-33	Less Grate	-2,957.00			



Table Of Contents

- Pictorial Index
- Dead Level[®] Features
- Design Considerations
- Gratings
- Load Classifications
- Configure & Order Dead Level
- Typical Configurations





Consult factory for all applications outside of listed parameters. Prices do not include applicable taxes.

Pictorial Index



83

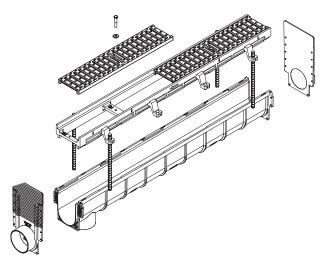
Dead Level[®] Features

Uniquely engineered,

Dead Level® installs and

performs like no other

trench drain system



Applications

Recommended for surface drainage in indoor or outdoor applications.

Superior materials

Chemical resistant, UV stabilized injection molded polypropylene channels. Standard ductile iron frames for heavy traffic, or durable polypropylene frames for moderate traffic.

Stability & structural strength

Channels lock longitudinally outside of the structural frame, and cannot pinch or fold in with the concrete pour. Concentrated and dynamic loads transfer directly from the frame to the slab, protecting channels from stress and loading failure.

Frame anchored design

Support anchors tie directly to the structural frame, not the channels. Straight, level installations are easily accomplished, with less risk of channel floating. **Solid connections**

Flanged channel, end cap, and frame connections create proper joints and alignment. Pre-molded no hub outlets guarantee a solid connection to discharge piping.

Short & corner/tee sections

1' straight and combination corner/tee sections add flexibility on uneven runs, while eliminating difficult field cutting operations.

Maximum flow

.7% sloped channels, with radiused bottom and smooth interior generate maximum hydraulic flow.

Gratings for diverse commercial applications

Ductile iron, stainless steel, galvanized, polypropylene, and bronze gratings available to meet DIN 19580 Load Classifications A through F. Check product specifications for heel proof and ADA requirements.

Shipped with construction covers

Time-saving construction covers protect the grating, and keep channels free of debris during construction.

Design Considerations

Traffic

Vehicular or equipment traffic requires higher load classifications, depending upon the specific type of loading. In general, non-pneumatic wheels and high velocity traffic create the heaviest loads. Trench drains subject to pedestrian traffic may require heel proof or ADA compliant grating. Polypropylene grating should be specified in areas with barefoot traffic, particularly around swimming pools, where chlorine can attack stainless steel grating.

Flow & Outlets

Specific flow calculations are typically used for outdoor trench drain. Indoors, flushing is usually of primary concern, particularly in sanitary environments. Pre-sloped trench drain is designed to be self-flushing, although minimal flows or long travel to an outlet will reduce flushing action. A general recommendation is minimum one outlet every 80' outdoors, every 100' indoors.

Catch Basins

Catch basins should be used as a point to trap debris, transition flow from the trench drain to discharge piping, or as a junction box receiving multiple runs. **Cosmetics**

Any cast iron or ductile iron surface should be expected to show rust, even with an applied coating. Metal grating specified in a high visibility area should be galvanized or stainless steel. Optional galvanized or stainless steel frame guards are specified to match the frame to the grating, and maintain a uniform appearance.

* See Watts Dead Level® Trench Drains catalogue for complete information.

WWATTS

Grating



Ductile Iron 8187063 DLG-DI12 12" 8187307 DLG-DI 24"



Stainless Steel Slotted

8187348 DLG-SS12 12" 8187308 DLG-SS 48" 8187368 DLG-SS24 24" 8188708 DLG-SS36 36"



Decorative Bronze 8187425 DLG-BR 24"



Galvanized Steel Slotted

8187346 DLG-GS12 12" 8187309 DLG-GS 48" 8187366 DLG-GS24 24" 8188706 DLG-GS36 36"



Stainless Steel Perforated 8187349 DLG-SP12 12" 8189435 DLG-SP40 40" 8187369 DLG-SP24 24" 8188707 DLG-SP36 36"



Galvanized Ductile Iron 8187989 DLG-GDI12 12"



Galvanized Steel Perforated

8187347 DLG-GP12 12" 8187312 DLG-GP 48" 8187358 DLG-GP24 24" 8188705 DLG-GP36 36"



Polypropylene Composite 8187370 DLG-PP12 12" 8187030 DLG-PP 24"



Ductile Iron ADA

8187611	DLG-DI12-ADA	12"
8187430	DLG-DI-ADA	24"



Solid Cast Iron 8185967 DLG-SCI 24"




Stainless Steel Brickslot

8189419 DLG-BK12 12" 8189003 DLG-BK24 24" 8189004 DLG-BK 48"




Grating



Reinforced Galvanized Steel Slotted

8187350 DLG-RGS12 12" 8188720 DLG-RGS36 36" 8187367 DLG-RGS24 24" 8187314 DLG-RGS 48"




Reinforced Galvanized Steel Perforated

8187351 DLG-RGP12 12" 8188722 DLG-RGP36 36" 8187406 DLG-RGP24 24" 8187316 DLG-RGP 48"



Reinforced Stainless Steel Slotted

8187352 DLG-RSS12 12" 8188721 DLG-RSS36 36" 8187377 DLG-RSS24 24" 8187315 DLG-RSS 48"



Reinforced Stainless Steel Perforated

8187353 DLG-RSP12 12" 8188723 DLG-RSP36 36" 8187382 DLG-RSP24 24" 8187317 DLG-RSP 48"



Load Classifications

DIN 19580 / EN 1433 Load Classifications

Load Class Description



A Pedestrian areas, pavements, bicycle lanes, square, yard improvements, individual construction.

B Individual construction, private garages, gardens and parks, artificial landscape, private car parks.



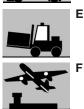
C Pedestrian areas, waysides, parking areas, garages, car service stations, territory improvements.

Load Class



D Fuel filling stations, car washes, industrial areas, transport terminals, roads and automobile enterprises.

Description



E Airports, highways, industrial companies, ports, fuel filling stations, transport terminals and storage terminals.

Airport runways, industrial areas, transport terminals, structures with extreme loads on the road surface.

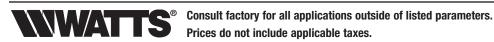
Dead Level P - Polypropylene Frame 6" Wide

Grating	Grating	Std.	DIN	ANSI	H-20	ADA	Heel	Open
Suffix	Desc.	Length	Class	Class	Compliant	Compliant	Proof	Area
BR	Decorative Bronze	24"	В	MD	N	Y	Y	30%
DI	Ductile Iron	24"	C*	HD*	N	N	N	30%
DI-ADA	Ductile Iron ADA	24"	C*	HD*	N	Y	Y	25%
GDI	Galvanized Ductile Iron	24"	C*	HD*	N	N	N	30%
PP	Polypropylene	24"	C	MD	N	Y	Y	15%
GP	Galvanized Perforated	48"	A	LD	N	Y	Y	15%
GS	Galvanized Slotted	48"	A	LD	N	Y	N	12%
RGP	Reinforced Galvanized Perforated	48"	C*	HD*	N	Y	Y	15%
RGS	Reinforced Galvanized Slotted	48"	C*	HD*	N	Y	Y	30%
SP	Stainless Steel Perforated	48"	A	LD	N	Y	Y	15%
SS	Stainless Steel Slotted	48"	Α	LD	N	Y	Y	12%
RSP	Reinforced Stainless Steel Perforated	48"	C*	HD*	N	Y	Y	15%
RSS	Reinforced Stainless Steel Slotted	48"	C*	HD*	N	Y	Y	30%
SCI	Solid Cast Iron	24"	C*	HD*	N	Y	Y	0%
SCI			-			T	1	

Load Class E / ANSI Class XHD with Frame Guards

Dead Level D, S, Z - Ductile Iron Frame 6" Wide

Grating	Grating	Std.	DIN	ANSI	H-20	ADA	Heel	Open
Suffix	Desc.	Length	Class	Class	Compliant	Compliant	Proof	Area
BR	Decorative Bronze	24"	В	MD	N	Y	Y	30%
DI	Ductile Iron	24"	F	SD	Y	N	Ν	30%
DI-ADA	Ductile Iron ADA	24"	F	SD	Y	Y	Y	25%
GDI	Galvanized Ductile Iron	24"	F	SD	Y	N	Ν	30%
PP	Polypropylene	24"	C	MD	N	Y	Y	15%
GP	Galvanized Perforated	48"	Α	LD	N	Y	Y	15%
GS	Galvanized Slotted	48"	A	LD	N	Y	N	12%
RGP	Reinforced Galvanized Perforated	48"	E	XHD	Y	Y	Y	15%
RGS	Reinforced Galvanized Slotted	48"	E	XHD	Y	Y	Y	30%
SP	Stainless Steel Perforated	48"	Α	LD	N	Y	Y	15%
SS	Stainless Steel Slotted	48"	Α	LD	N	Y	Y	12%
RSP	Reinforced Stainless Steel Perforated	48"	E	SD	Y	Y	Y	15%
RSS	Reinforced Stainless Steel Slotted	48"	E	SD	Y	Y	Y	30%
SCI	Solid Cast Iron	24"	F	SD	Y	Y	Y	0%



Prices do not include applicable taxes.

Load Classifications

DIN 19580 / EN 1433 Load Classifications

Load Class Description



A Pedestrian areas, pavements, bicycle lanes, square, yard improvements, individual construction.

B Individual construction, private garages, gardens and parks, artificial landscape, private car parks.



C Pedestrian areas, waysides, parking areas, garages, car service stations, territory improvements.

Load Class **D** Fuel filling stations, car washes, industrial areas,





enterprises. E Airports, highways, industrial companies, ports,

transport terminals, roads and automobile

Description



Airport runways, industrial areas, transport terminals, structures with extreme loads on the road surface.

Dead Level DX - Ductile Iron Frame 12" Wide

Grating	Grating	Std.	DIN	ANSI	H-20	ADA	Heel	Open
Suffix	Desc.	Length	Class	Class	Compliant	Compliant	Proof	Area
DI	Ductile Iron	24"	F	SD	Y	N	N	40%
DI-ADA	Ductile Iron ADA	24"	F	SD	Y	Y	Y	30%
GDI	Galvanized Ductile Iron	24"	F	SD	Y	Ν	Ν	40%
RGP	Reinforced Galvanized Perforated	24"	E	XHD	Y	Y	Y	15%
RGS	Reinforced Galvanized Slotted	24"	E	XHD	Y	Y	Y	30%
RSP	Reinforced Stainless Steel Perforated	24"	E	SD	Y	Y	Y	15%
RSS	Reinforced Stainless Steel Slotted	24"	E	SD	Y	Y	Y	30%
SDI	Solid Ductile Iron	24"	F	SD	Y	Y	Y	0%

Catch Basins

Grating	Grating	Std.	DIN	ANSI	H-20	ADA	Heel	Open
Suffix	Desc.	Length	Class	Class	Compliant	Compliant	Proof	Area
6x24x24	See Dead Level P or Dead Level D - Same as Trench Drain Grating							
24x24x24	Ductile Iron	24"	F	SD	Y	Y	Y	40%
24x24x24	Stainless Steel	24"	F	SD	Y	Y	Y	30%



How to Configure & Order Dead Level® Trench System

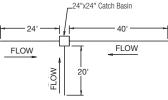
1. Sketch General Layout 6x24" Catch Basin For each separate trench configuration show length(s), position of outlet(s), 52 direction of flow(s), and position of catch basins (if required). FLOW FLOW **Ordering Code** 2. Specify Frame Ductile Iron D or DX Polypropylene Ρ 3. Specify Length in Feet (Do not Include Catch Basins) Numeric 4. Specify Outlet Straight Run End Outlet EO Straight Run Center Outlet CO Other Configuration XO 5. Specify Grating Ductile Iron DI ADA Ductile Iron DI-ADA Galvanized Ductile Iron GDI Galvanized Steel Slotted GS Galvanized Steel Perforated GP Stainless Steel Slotted SS Stainless Steel Perforated SP Reinforced Galvanized Steel Slotted RGS Reinforced Galvanized Steel Perforated RGP Reinforced Stainless Steel Slotted RSS RSP Reinforced Stainless Steel Perforated PP Polypropylene 6. Specify Catch Basin (If Required) 6x24x24" Catch Basin B6 24x24x24" Catch Basin B24 7. Specify Frame Guards (If Required) Galvanized Steel FG Stainless Steel FS 8a. Configure Straight Run (EO or CO) EX. P22-EO-RSS-B6-FS P = Polypropylene Frame6"x24" Catch Basin 22 = Trench Length in Feet 22 EO = End OutletRSS = Reinforced Stainless Steel Slotted Grates FLOW B6 = 6x24x24" Catch Basin FS = Stainless Steel Frame Guard

8b. Configure Special Run (XO)

EX.

 $\langle \langle \langle \langle \langle \rangle \rangle \rangle$

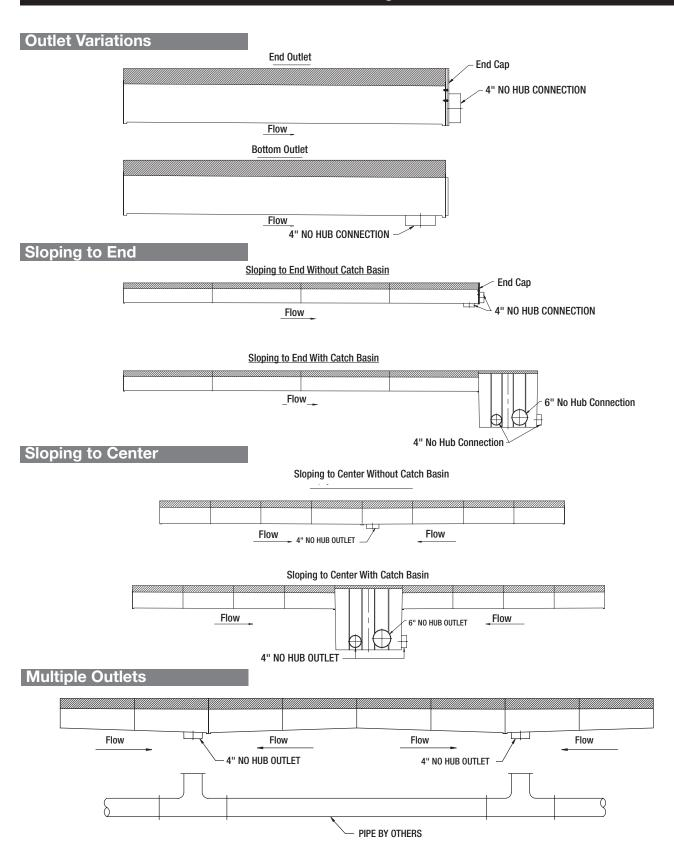




Consult factory for all applications outside of listed parameters.

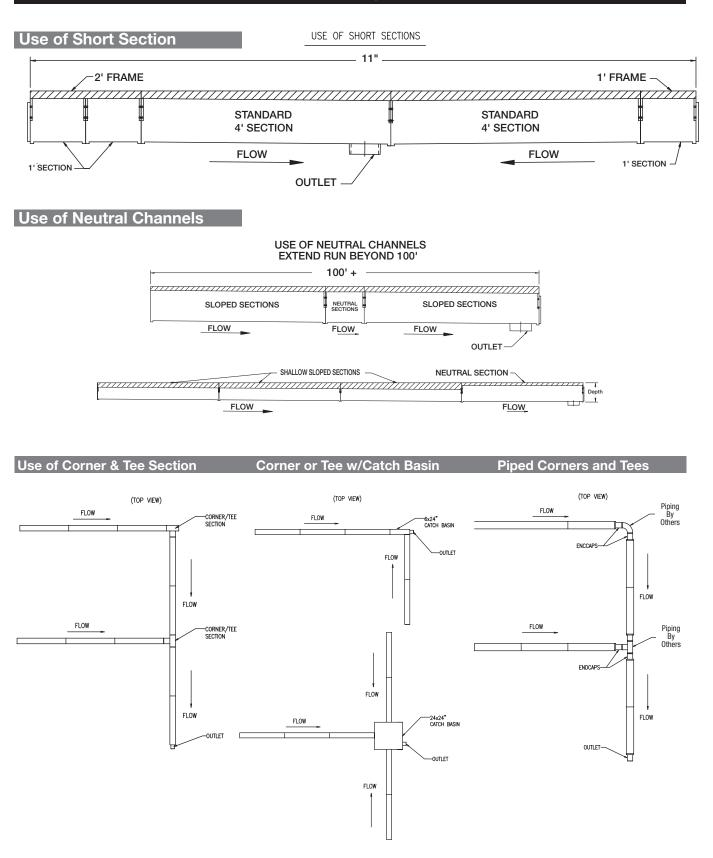
Prices do not include applicable taxes.

Standard Configurations



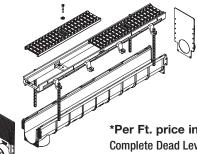


Special Configurations





Dead Level® 6" Wide Pre-Sloped Trench Drain





\$1,088.00

2,166.00

1,064.00 738.00

799.50

902.50

623.00

623.00

993.50

993.50

758.50

758.50

1,125.00

1,125.00

623.00 829.50

498.00

*Per Ft. price includes:

Complete Dead Level® System with Channels, Frames, Grates, Lockdowns, Frame Connectors, End Caps, Construction Covers, 10 Channel Clips per run and Hardware as Required. (Additional Channel Clips may be ordered. See pricing below)

System Pricing	System Pricing	
Dead Level D w/Ductile Iron Frame Grating Type	List Price Per Ft.*	Dead Level P w/Polypropylene Frame Grating Type
BK - Brickslot	\$1,216.00	BK - Brickslot
BK-AC12 Brickslot Access Cover	2,291.00	BK-AC12 Brickslot Access Cover
BR - Decorative Bronze	1,218.00	BR - Decorative Bronze
DI - Ductile Iron	893.50	DI - Ductile Iron
DI-ADA - ADA Ductile Iron	952.00	DI-ADA - ADA Ductile Iron
GDI - Galvanized Ductile Iron	1,057.00	GDI - Galvanized Ductile Iron
GS - Galvanized Slotted	775.00	GS - Galvanized Slotted
GP - Galvanized Perforated	775.00	GP - Galvanized Perforated
SS - Stainless Slotted	1,147.00	SS - Stainless Slotted
SP - Stainless Perforated	1,147.00	SP - Stainless Perforated
RGS - HD Galvanized Slotted	911.00	RGS - HD Galvanized Slotted
RGP - HD Galvanized Perforated	911.00	RGP - HD Galvanized Perforated
RSS - HD Stainless Slotted	1,278.00	RSS - HD Stainless Slotted
RSP - HD Stainless Perforated	1,278.00	RSP - HD Stainless Perforated
PP - Polypropylene	775.00	PP - Polypropylene
SCI - Solid Cast Iron	982.50	SCI - Solid Cast Iron
LG - Less Grate	647.50	LG - Less Grate

List Price	Channel Clips Order #	List Price Each
Per Ft.*	8189227	\$11.00



Catch Basins	Description	List Price Per Unit
CB-624D	6x24x24 Catch Basin w/DI Frame	\$2,293.00
CB-624P	6x24x24 Catch Basin w/PP Frame	2,293.00
CB-624D-T	6x24x24 Catch Basin w/DI Frame, Trash Basket	2,468.00
CB-624P-T	6x24x24 Catch Basin w/PP Frame, Trash Basket	2,468.00
CB-2424	24x24x24 Catch Basin w.DI Grate	6,297.00
CB-2424T	24x24x24 Catch Basin w/DI Grate, Trash Basket	7,557.00
CB-2424-RGS	24x24x24 Catch Basin w/Galv. Grate	12,478.00
CB-2424T-RGS	24x24x24 Catch Basin w/Galv. Grate, Trash Basket	13,740.00
CB-2424-SS	24x24x24 Catch Basin w/SS Grate	13,287.00
CB-2424T-SS	24x24x24 Catch Basin w/SS Grate, Trash Basket	15,340.00

Frame Guards	Description	Adder Per Ft.
FG-BR	Decorative Bronze	\$412.50
FG-GV	Galvanized Steel	112.50
FG-SS	Stainless Steel	334.00





Dead Level® DX 12" Wide Pre-Sloped Trench Drain



*Per Ft. price includes:

Complete Dead Level® System with Channels, Frames, Grates, Lockdowns, Frame Connectors, End Caps, Construction Covers, and Hardware as Required.

System Pricing			
Dead Level DX w/Ductile Iron Frame Grating Type	List Price Per Ft.*		
DI - Ductile Iron	\$1,934.00		
DI-ADA - ADA Ductile Iron	2,061.00		
GDI - Galvanized Ductile Iron	2,291.00		
RGP - HD Galvanized Perforated	2,018.00		
RGS - HD Galvanized Slotted	2,018.00		
RSP - HD Stainless Perforated	2,776.00		
RSS - HD Stainless Slotted	2,776.00		
SDI - Solid Ductile Iron	2,153.00		
LG - Less Grate	1,332.00		



Catch Basins	Description	List Price Per Unit
CB-2424	24x24x24 Catch Basin w/DI Grate	\$6,297.00
CB-2424T	24x24x24 Catch Basin w/DI Grate, Trash Basket	7,557.00
CB-2424-RGS	24x24x24 Catch Basin w/Galvanized Grate	12,478.00
CB-2424T-RGS	24x24x24 Catch Basin w/Galvanized Grate, Trash Basket	13,740.00
CB-2424-SS	24x24x24 Catch Basin w/SS Grate	13,287.00
CB-2424T-SS	24x24x24 Catch Basin w/SS Grate, Trash Basket	15,340.00

Frame Guards	Description	Adder Per Ft.
-FGX-GV	Galvanized Steel	\$112.50
-FGX-SS	Stainless Steel	334.00






Dead Level® Deck Channels

Dead Level[®] S

6" Wide Deck Channel For Cast in Place

System Pricing			
Grating Type	List Price Per Ft.*		
BK - Brickslot	\$1,216.00		
BK-AC12 Brickslot Access Cover	2,291.00		
BR - Decorative Bronze	1,218.00		
DI - Ductile Iron	893.50		
DI-ADA Ductile Iron ADA	954.00		
GDI Galvanized Ductile Iron	1,057.00		
GP Galvanized Perforated	775.00		
GS Galvanized Slotted	775.00		
SP Stainless Steel Perforated	1,147.00		
SS Stainless Steel Slotted	1,147.00		
RGP Reinforced Galvanized Perforated	913.50		
RGS Reinforced Galvanized Slotted	913.50		
RSP Reinforced Stainless Steel Perforated	1,278.00		
RSS Reinforced Stainless Steel Slotted	1,278.00		
PP Polypropylene	775.00		
SCI Solid Cast Iron	982.50		
LG Less Grate	647.50		



*Per Ft. price includes: Complete Dead Level® System with Channels, Frames, Grates, Lockdowns, Frame Connectors, End Caps, Construction Covers, and Hardware as Required.


Frame Guards	Description	Adder Per Ft.
FG-BR	Decorative Bronze	\$412.50
FG-GV	Galvanized Steel	112.50
FG-SS	Stainless Steel	334.00

Dead Level[®] Z

6" Wide Flanged Deck Channel For Precast

System Pricing			
Grating Type	List Price Per Ft.*		
DI - Ductile Iron	\$893.50		
DI-ADA Ductile Iron ADA	954.00		
GDI Galvanized Ductile Iron	1,057.00		
RGP HD Galvanized Perforated	913.50		
RGS HD Galvanized Slotted	913.50		
RSP HD Stainless Perforated	1,278.00		
RSS HD Stainless Slotted	1,278.00		

Frame Guards	Description	Adder Per Ft.
FG-BR	Decorative Bronze	\$412.50
FG-GV	Galvanized Steel	112.50
FG-SS	Stainless Steel	334.00



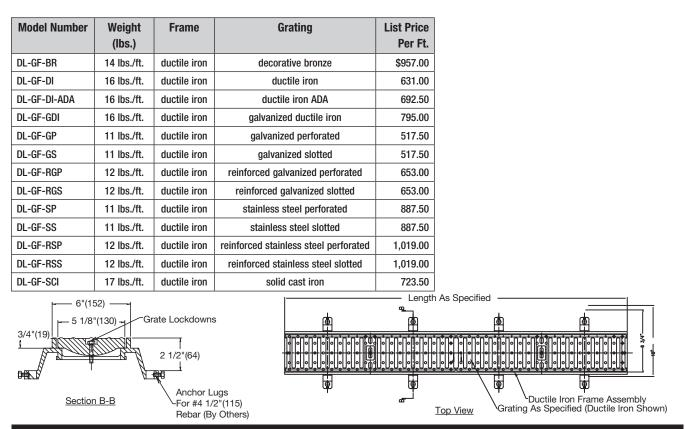
*Per Ft. price includes: Complete Dead Level® System with Channels, Frames, Grates, Lockdowns, Frame Connectors, End Caps, Construction Covers, and Hardware as Required.



Dead Level® 6" Wide Grate & Frame

DL-GF

6" Wide Ductile Iron Trench Frame & Grating



DLP-GF

6" Wide Polypropylene Trench Frame & Grating

Model Number	Weight (lbs.)	Frame	Grating	List Price Per Ft.	
DLP-GF-BR	6 lbs./ft.	polypropylene	decorative bronze	\$805.00	
DLP-GF-DI	8 lbs./ft.	polypropylene	ductile iron	481.00	
DLP-GF-DI-ADA	8 lbs./ft.	polypropylene	ductile iron ADA	540.00	
DLP-GF-GDI	8 lbs./ft.	polypropylene	galvanized ductile iron	644.00	
DLP-GF-GP	3 lbs./ft.	polypropylene	galvanized perforated	365.50	
DLP-GF-GS	3 lbs./ft.	polypropylene	galvanized slotted	365.50	3/4" +5 1/8"(130)
DLP-GF-PP	3 lbs./ft.	polypropylene	polypropylene	365.50	
DLP-GF-RGP	4 lbs./ft.	polypropylene	reinforced galvanized perforated	500.50	2 1/2"(64)
DLP-GF-RGS	4 lbs./ft.	polypropylene	reinforced galvanized slotted	616.00	
DLP-GF-SP	3 lbs./ft.	polypropylene	stainless steel perforated	735.00	Anchor Lugs Section B-B For #4 1/2"(115)
DLP-GF-SS	3 lbs./ft.	polypropylene	stainless steel slotted	735.00	Rebar (By Others)
DLP-GF-RSP	4 lbs./ft.	polypropylene	reinforced stainless steel perforated	866.00	
DLP-GF-RSS	4 lbs./ft.	polypropylene	reinforced stainless steel slotted	866.00	
DLP-GF-SCI	9 lbs./ft.	polypropylene	solid cast iron	570.50	
				q	Length As Specified
Frame Guards	Description	Adder Per	Ft.		
FG-BR	Decorative Bron	ze \$412			<u>₩₩₩₩₩₩₩₩₩₩₩₩₩₩₩₩₩₩₩₩₩₩₩₩₩₩₩₩₩₩₩₩₩₩₩₩</u>
FG-GV	Galvanized Ste	el 112	2.50	• • • • • • • • • • • • • • • • • • • •	╢╍╔┟╓╌╢╌╗┙┙┙╗┙╗╗╗╗╗╗╗╗╗╗╗╗╗╗╗╗╗╗╗╗╗╗╗╗╗╗╗╗╗╗
FG-SS	Stainless Steel	334	1.00 P	<u>, , , , , , , , , , , , , , , , , , , </u>	
			Ψ	d	Polypropylene Frame Assembly



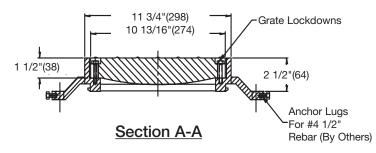
Consult factory for all applications outside of listed parameters. Prices do not include applicable taxes. Grating As Specified (Polypropylene Iron Shown)

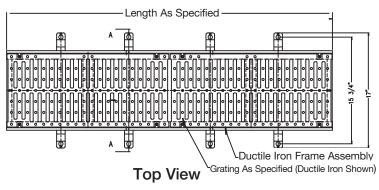
Dead Level® 12" Wide Grate & Frame

DX-GF

12" Wide Ductile Iron Trench Frame & Grating

Model Number	Weight (lbs.)	Frame	Grating	List Price Per Ft.
DX-GF-DI	32 lbs./ft.	ductile iron	ductile iron	\$1,234.00
DX-GF-DI-ADA	32 lbs./ft.	ductile iron	ductile iron ADA	1,361.00
DX-GF-GDI	32 lbs./ft.	ductile iron	galvanized ductile iron	1,593.00
DX-GF-RGP	22 lbs./ft.	ductile iron	reinforced galvanized perforated	1,316.00
DX-GF-RGS	22 lbs./ft.	ductile iron	reinforced galvanized slotted	1,316.00
DX-GF-RSP	22 lbs./ft.	ductile iron	reinforced stainless steel perforated	2,077.00
DX-GF-RSS	22 lbs./ft.	ductile iron	reinforced stainless steel slotted	2,077.00
DX-GF-SCI	33 lbs./ft.	ductile iron	solid ductile iron	1,455.00





Frame Guards	Description	Adder Per Ft.
FG-BR	Decorative Bronze	\$412.50
FG-GV	Galvanized Steel	112.50
FG-SS	Stainless Steel	334.00



Table Of Contents

- Pictorial Index
- Recommendations
- Green Roof Drainage **Placement & Sizing Materials Pipe Connections Commonly Specified Options Typical Installations**





Pictorial Index





Recommendations

Application	Product
Extensive Area Primary	GRD-650, GRD-610
Intensive Area Primary	
Maintenance Walkway	GRD-680
Multi-Level	GRD-650, GRD-730
Overflow	GRD-610-W, GRD-640
Planting Area Primary	GRD-610, GRD-670
Plaza Area	GRD-620

Green Roof Drainage

Drainage is a critical aspect of green roof design and construction. Excessive accumulation of water in planting mediums can add considerable weight to a roof structure, creating a potentially hazardous condition.

Extensive green roof systems are comprised of grasses and vegetation requiring minimum or no maintenance. These systems typically have a soil depth of approx. 6", and an overall build-up of 12" or less above the structural roof.

Intensive green roof systems generally have a much deeper soil depth, and can incorporate bushes, trees, shrubs, and other decorative plants. Extensive green roof systems are designed to be regularly visited and maintained. Properly designed drainage is critical to ensure efficient water removal, and keep vegetation from interfering with drains.

Placement & Sizing

Refer to standard Roof Drain Placement & Sizing on p.100.

Materials

Cast iron epoxy coated*

Industrial grade cast iron, finished with Watts gray acid resistant epoxy coating.

Note: * Watts Drainage standard epoxy coating is designed for interim protection of iron components during processing, shipping, and construction. It is not intended to protect surfaces subject to traffic, or environmental conditions. Exposed iron surfaces should be expected to show surface oxidation (rusting) after a short period of time.

Domes

Standard non-rusting aluminum, covered with type 304 stainless steel mesh.

Perforated ABS

Standard 4" sch. 40 pipe size with 1/2" dia. perforations.

Perforated stainless steel

20 gauge, 3/8" dia. perforations, in accordance with ASTM-351-Grade CF8 (Type 304) standard specification.

Pipe Connections

No hub (standard)

Butt connection using a no hub or neoprene coupling. Suitable for cast iron, plastic, and most other piping applications.

Push-on (-P)

ASTM C-564 gasket connection, with pipe stop. Suitable for no hub service weight cast iron, sch. 40 plastic, and steel pipe. Not recommended for above grade.

Inside caulk (-X)

Used for lead and oakum joints, pipe is inserted through a caulk ring on the drain outlet.

PVC (-60) or ABS (-61) socket

For direct solvent weld connection to sch. 40 plastic pipe.

Threaded (-THD)

Female threaded outlet for connection to IPS threaded pipe.



Green Roof Drainage

Commonly Specified Options

-13 Galvanized body and flashing clamp

Standard zinc galvanizing, typically specified in coastal environments.

-B Sump Receiver

Receives roof drain flange for installation flush with the roof deck, eliminating stress on the roofing membrane, and potential puddling around the drain.

-D Underdeck Clamp

Install on the underside of the roof deck, securely fastens the roof drain to the deck.

-F Deck Flange / Adjustable Extension

10 ga. zinc plated steel flange creates a structurally sound mounting surface over the roof penetration, and enables the drain to be elevated to the insulation height. Note: a separate sump receiver is not required when a drain is specified with -F Deck Flange / Adjustable Extension.

-L Vandal Proof Dome

Dome secured with Allen head bolts.

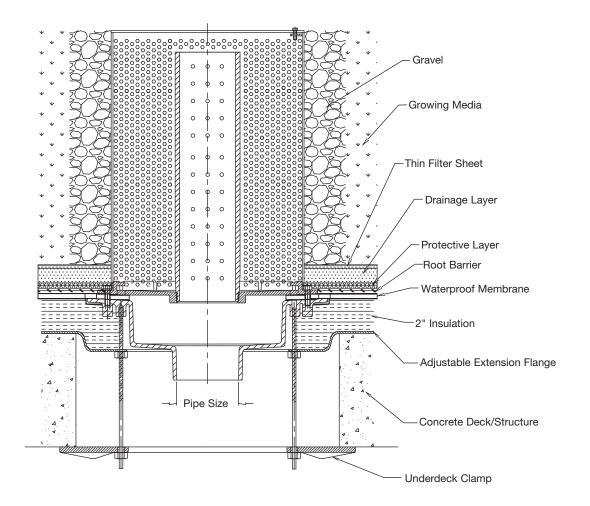
-US Buy American Compliant

Product will be supplied with minimum 51% domestic content, in compliance with FAR 52.225-9 Buy American Act.

Typical Installations

GRD-630

INTENSIVE AREA

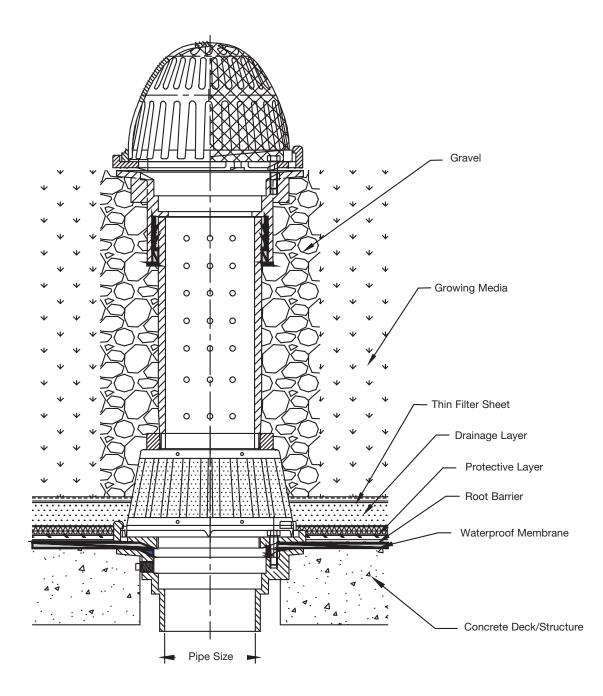




Typical Installations

GRD-650

MULTI-LEVEL PLANTING AREA





Consult factory for all applications outside of listed parameters. Prices do not include applicable taxes Prices do not include applicable taxes.

GRD-610 Green Roof Large Planter Drain

Model Number	Outlet Size	WT., Ibs.	List Price
GRD-612, 3, 4, 5, 6, 8, 10	2,3,4,5,6,8,10"	32	\$3,324.00



Opt	Options for GRD-610			
Suffix	Description	List Price		
-13 -B -D -F	Galvanized Body & Clamp Sump Receiver Underdeck Clamp Deck Flange/Adj. Extension	\$1,340.00 377.00 338.00 923.00		

16 5/8"(422) 15 1/4"(387) 13 3/8"(340) 12" (305) 6 5/16" (160) 5 1/2" (140) - Pipe Size-

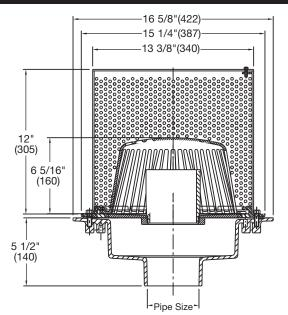
GRD-610-W

Green Roof Large Planter Overflow Drain

Model Number	Outlet Size	WT., Ibs.	List Price
GRD-612, 3, 4, 5, 6, 8, 10-W	2,3,4,5,6,8,10"	37	\$3,852.00



Opt	Options for GRD-610-W				
Suffix	Description	List Price			
-13 -B	Galvanized Body & Clamp Sump Receiver	\$1,340.00 377.00			
-D	Underdeck Clamp	338.00			
-F -W2	Deck Flange/Adj. Extension 2" Internal Standpipe	923.00 No Add			

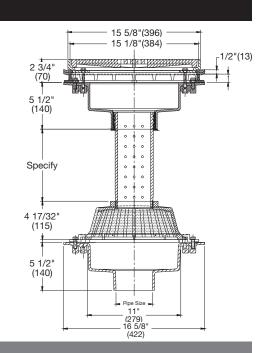




GRD-620 Green Roof Plaza Area Drain

Model Number	Outlet Size	Grate	WT., Ibs.	List Price
GRD-622, 3, 4, 5, 6, 8, 10	2,3,4,5,6,8,10"	nickel bronze	130	\$5,905.00





Options for GRD-620

Suffix	Description	List Price	Suffix	Description	List Price
-5	Sediment Budket	\$360.00	-B	Sump Receiver	\$377.00
-6	Vandal Proof	206.50	-D	Underdeck Clamp	338.00
-13	Galvanized Body & Clamp	2,683.00	-F	Deck Flange/Adj. Extension	923.00

GRD-630

Green Roof Intensive Area Drain

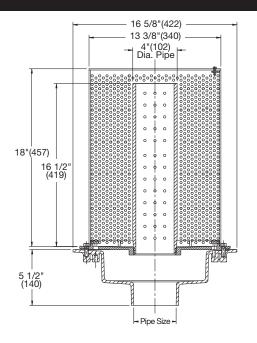
	0.11.1.01	14/7	1.1.1
Model Number	Outlet Size	WT., Ibs.	List Price
GRD-632, 3, 4, 5, 6, 8, 10	2,3,4,5,6,8,10"	34	\$3,989.00



Options for GRD-630

Suffix	Description	List Price
-13	Galvanized Body & Clamp	\$1,340.00
-B	Sump Receiver	377.00
-D	Underdeck Clamp	338.00
-F	Deck Flange/Adj. Extension	923.00





GRD-640

Green Roof Metered Overflow Drain

Model Number	Outlet Size	WT., Ibs.	List Price
GRD-642, 3, 4, 5, 6, 8, 10	2,3,4,5,6,8,10"	37	\$3,135.00



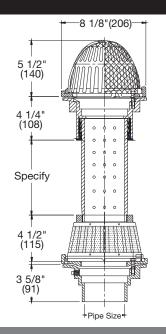
Options for GRD-640					
Suffix	Description	List Price			
-13	Galvanized Body & Clamp	\$1,340.00			
-В	Sump Receiver	377.00			
-D	Underdeck Clamp	338.00			
-F	Deck Flange/Adj. Extension	923.00			

GRD-650

Green Roof Multi-Level Planter Drain

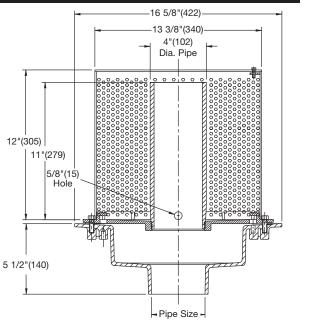
Model Number	Outlet Size	WT., Ibs.	List Price
GRD-652, 3, 4	2,3,4,"	29	\$2,994.00





Options for GRD-650

Suffix	Description	List Price	Suffix	Description	List Price
-5	Sediment Bucket	\$194.50	-D	Underdeck Clamp	\$209.00
-6	Vandal Proof	206.50	-F	Deck Flange/Adj. Extension	700.00
-13	Galvanized Body & Clamp	553.00	-S0	Side Outlet	307.00
-B	Sump Receiver	360.00			



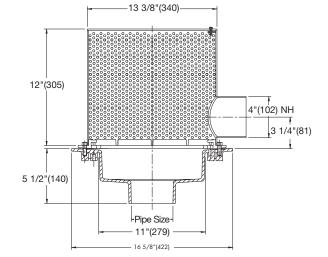
ers. WWATTS

GRD-670

Green Roof Drain w/Auxiliary Inlet

Model Number	Outlet Size	WT., Ibs.	List Price
GRD-672, 3, 4, 5, 6, 8, 10	2,3,4,5,6,8,10"	38	\$5,228.00



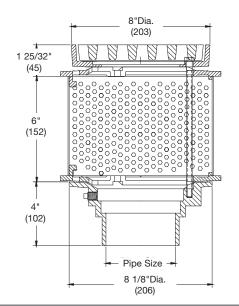


Opt	Options for GRD-670					
Suffix	Description	List Price				
-13	Galvanized Body & Clamp	\$1,340.00				
-B	Sump Receiver	377.00				
-D	Underdeck Clamp	338.00				
-F	Deck Flange/Adj. Extension	923.00				
-Q	Additional Inlet(s)	360.00 ea.				
GR	D-680 Gre	en Roof F				

Green Roof Planter Drain w/ Traffic Grate

Model	Outlet	Grate	WT.,	List
Number	Size		Ibs.	Price
GRD-682, 3, 4,	2,3,4,"	ductile iron	22	\$2,854.00





Options for GRD-680

-					
Suffix	Description	List Price	Suffix	Description	List Price
-1	All Nickel Bronze Top	\$860.00	-D	Underdeck Clamp	\$209.00
-6	Vandal Proof	206.50	-F	Deck Flange/Adj. Extension	700.00
-13	Galvanized Body & Clamp	553.00	-S0	Side Outlet	307.00
-B	Sump Receiver	360.00			



Consult factory for all applications outside of listed parameters.

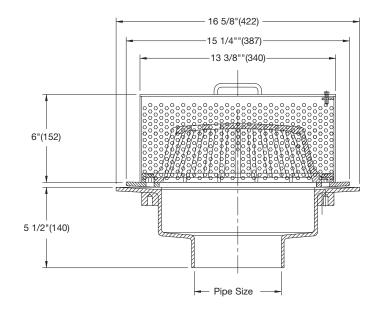
Prices do not include applicable taxes.

GRD-690

Green Roof Shallow Planter Drain

Model Number	Outlet Size	WT., Ibs.	List Price
GRD-692, 3, 4, 5, 6, 8, 10	2,3,4,5,6,8,10"	34	\$3,488.00





Options for GRD-690			
Suffix	Description	List Price	
-13	Galvanized Body & Clamp	\$1,340.00	
-B	Sump Receiver	377.00	
-D -F	Underdeck Clamp Deck Flange/Adj. Extension	338.00 923.00	

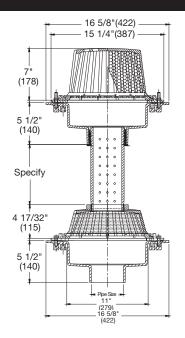
GRD-730

Green Roof Large Multi-Level Planter Drain

Model Number	Outlet Size	WT., Ibs.	List Price
GRD-732, 3, 4, 5, 6, 8, 10	2,3,4,5,6,8,10"	74	\$3,902.00



Options for GRD-730				
Suffix	Description	List Price		
-5	Sediment Bucket	\$360.00		
-6	Vandal Proof	206.50		
-13 -B -D -F	Galvanized Body & Clamp Sump Receiver Underdeck Clamp Deck Flange/Adj. Extension	2,683.00 377.00 338.00 923.00		



WATTS

Table Of Contents

- Pictorial Index
- Product Recommendations
- Roof Drain Selection Factors Placement Sizing
 - **Materials**
 - **Pipe Connections**
 - **Commonly Specified Options**
- Typical Installations





Pictorial Index





Pictorial Index



WWATTS®

Pictorial Index





Roof Drain Selection Factors

	Recommendations
Application	Product
Balcony or Canopy Combination Primary/Overflow Deck Receptor Downspout Nozzle/Cover Downspout Boot IRMA Primary Roof Drain Primary Roof Overflow Promenade Area Promenade Area Scupper or Parapet	RD-230, RD-240 RD-700 RD-400, RD-410 RD-940, RD-950 RD-970 / RD-980 RD-300-85 RD-300, RD-300-F RD-300-R, RD-300-W RD-100-CP, RD-300-CP15 RD-100-CP-85, RD-300-CP15-85 RD-270, RD-290

Sizing

1.) Calculate roof area (sq. ft.) to be drained.

- 2.) Determine the maximum hourly rainfall rate for your area. This information is available from your local weather bureau or code authority.
- 3.) Select leader (drain pipe) size. In general, increasing leader size will decrease the number of drains required.
- 4.) Reference leader size with hourly rainfall rate, to determine the roof area drained by each leader (Chart B).
- 5.) Divide roof area (1.) by area per leader (4.) to determine the number of drains required

Chart A

Leader Pipe Size Inches	Maximum Allowable Horizontal Projected Roof Areas Square Feet at Various Rainfall Rates								
mones	1 in./hr. 2 in./hr. 3 in./hr. 4 in/hr. 5 in./hr. 6 in./h								
2	2176	1088	725	544	435	363			
3	6440	3220	2147	1610	1288	1073			
4	13840	6920	4613	3460	2768	2307			
5	25120	12560	8373	6280	5024	4187			
6	40800	20400	13600	10200	8160	6800			
8	88000	44000	29333	22000	17600	14667			

Chart B

Chart A is based on Table 11-1 from the Uniform Plumbing Code (UPC) - 2006 Edition

Allowable Flow (GPM) for Vertical Leaders and Horizontal Storm Drains ²								
Pipe Size								
Inches	Leader	1/8"/ft.	1/4"/ft.	1/2"/ft.				
2	23	10	15	20				
3	67	34	48	68				
4	144	78	110	156				
5	261	139	196	278				
6	424	222	314	445				
8	913	478	677	956				
10	-	860	1214	1721				
12	-	1384	1953	2768				
15	-	2473	3491	4946				

Chart B is based on Table 11-2 from the Uniform Plumbing Code (UPC) - 2006 Edition



Roof Drain Selection Factors

Materials

Cast iron epoxy coated*

Industrial grade cast iron, finished with Watts gray acid resistant epoxy coating.

NOTE: Watts drainage standard epoxy coating is designed for interim protection of iron components during processing, shipping, and construction. It is not intended to protect surfaces subject to traffic, or environmental conditions. Exposed iron surfaces should be expected to show surface oxidation (rusting) after a short period of time.

PVC or ABS

Select roof drains can be specified with optional PVC (-60) or ABS (-61) plastic bodies for direct sch. 40 solvent weld connection.

Poly domes

UV stabilized high density polyethylene, high resistance to breakage and weathering.

Pipe Connections

No Hub (standard)

Butt connection using a no hub or neoprene coupling. Suitable for cast iron, plastic, and most other piping applications.

Push-on (-P)

ASTM C-564 gasket connection, with pipe stop. Suitable for no hub or service weight cast iron, sch. 40 plastic, and steel pipe. Not recommended for above grade.

Inside Caulk (-X)

Used for lead and oakum joints, pipe is inserted through a caulk ring on the drain outlet.

PVC (-60) or ABS (-61) socket

For direct solvent weld connection to sch. 40 plastic pipe.

Threaded (-THD)

Female threaded outlet for connection to IPS threaded pipe.

Commonly Specified Options

-13 Galvanized body and flashing clamp

Standard zinc galvanizing, typically specified in coastal environments.

-85 4" High Perforated SS Extension

For IRMA roof applications, allows drainage through insulation area.

-B Sump Receiver

Receives roof drain flange for installation flush with the roof deck, eliminating stress on the roofing membrane, and potential puddling around the drain.

-D Underdeck Clamp

Install on the underside of the roof deck, securely fastens the roof drain to the deck.

-F Deck Flange / Adjustable Extension

10 ga. zinc plated steel flange creates a structurally sound mounting surface over the roof penetration, and enables drain to be elevated to insulation height. *Note: a separate sump receiver is not required when the drain is specified with a -F Deck Flange / Adjustable Extension.*

-GSS Stainless Steel Ballast Guard

4" high perforated stainless steel, protects drain area and dome in ballasted roof areas.

-K Ductile Iron Dome

Superior impact resistance compared to standard cast iron. Finished with standard grey epoxy coating.

-K13 Galvanized Ductile Iron Dome

Hot-dipped galvanized, superior impact resistance. Typically specified in coastal environments.

-K40 Ductile Iron Low Dome

Low profile, superior impact resistance compared to standard cast iron. Finished with standard grey epoxy coating.

-K80 Aluminum Dome

Corrosion resistant, finished with standard grey epoxy coating.

-K83 Stainless Steel Mesh Covered Aluminum Dome

Corrosion resistant, mesh prevents small debris from entering the drain.

-L Vandal Proof Dome

Dome secured with Allen head bolts.

-R 2" High External Water Dam

For emergency roof overflow drains, restricts drainage on roof surface below 2".

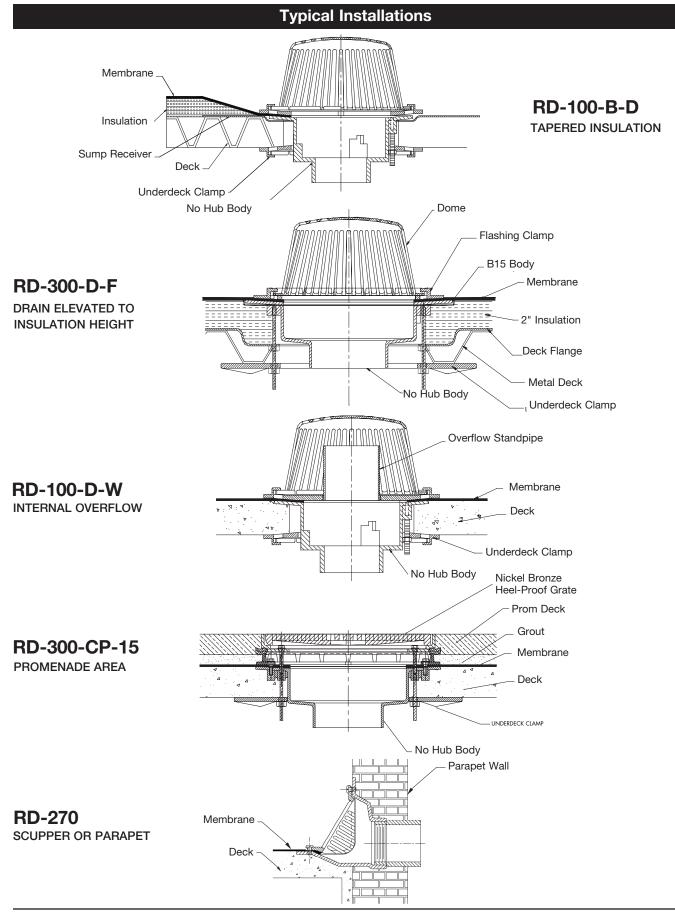
-US Buy American Compliant

Product will be supplied with minimum 51% domestic content, in compliance with FAR 52.225-9 Buy American Act.

-W 4" High Internal Water Dam

For emergency roof overflow drains, restricts drainage on roof surface below 4".



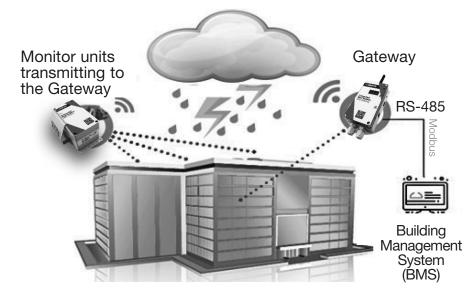




Consult factory for all applications outside of listed parameters.

Connected Roof System

Model	EDP #	List Price
CRS-Gateway	8200875	\$1,503.00
CRS-Monitor	8200874	748.00
CRS-External Antenna for Gateway	8200873	59.50



Gateway Specifications

Power Supply	
Voltage	5V DC 1A
Nominal power	0.5W
Electrical protection class	Class 3
Wireless	
Frequency	915 MHz
Antenna connector	SMA
Signal range	Up to 4921ft(1500m) in free line of sight
User Input	
Push Button	1
Display	
Туре	0.96" OLED
Size	128*64 dot
SD Card	
Type, Size	MicroSDHC Class 4 or higher, 4GB
Relay	
Туре	1RT NO/NC
Load Limit	230VAC 5A
Connection	3 pin screw terminals (Max. 1/2"2(1.5mm2))
MODBUS	
Physical Layer	RS485
Baud Rate	Up to 115200 Bauds
Connection	3 pin screw terminals (Max 1.5mm ²)
Termination	Yes, ON/OFF jumper configuration
Enclosure	
Size	4 3/4" x 2 1/2" x 1 1/2"(120 x 65 x 40mm)
Environmental	
Working Temperature	-10°C - 55°C / 14°F - 131°F
Storage Temperature	-30°C - 80°C / -22°F - 176°F
Humidity	Below 80% non-condensing

Gateway





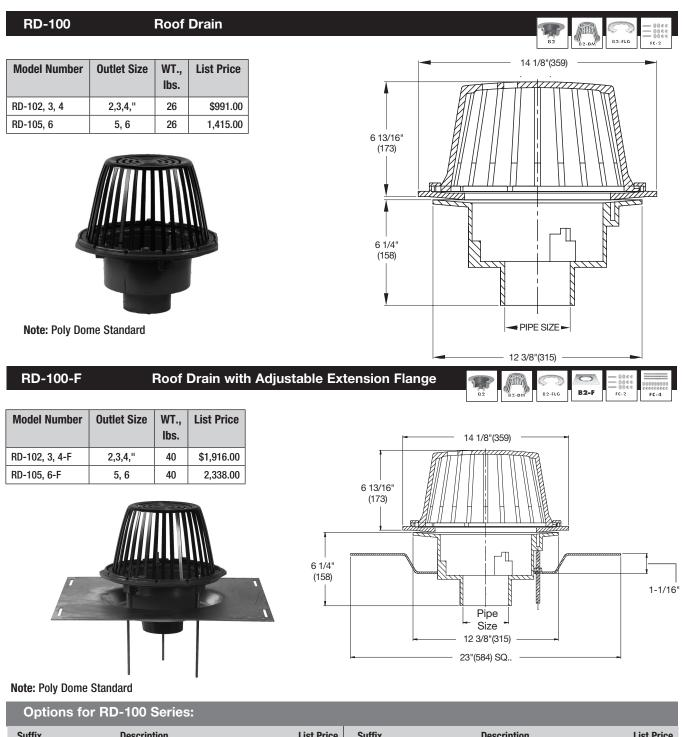
Monitor

Antenna

Monitor Specifications

Power Supply	
Battery	Lithium battery LS 14500 3.6V (internal) AA
Battery Life	Up to 10 Years
Level Sensor	
Sensor Electrodes	Stainless A2
Enclosure	
IP Protection	IP68
Material	Anti-UV PC
Size	4 3/4" x 2 1/2" x 2 3/8"(120 x 65 x 60mm)
Environmental	
Working Temperature	-35°C - 85°C / -31°F - 185°F
Storage Temperature	-35°C - 85°C / -31°F - 185°F






Suffix	Description	List Price	Suffix	Description	List Price
None	No Hub	No Add	-GSS	Stainless Steel Ballast Guard	\$876.50
P	Push-On Outlet	No Add	-K	Ductile Iron Dome	296.00
T	Threaded Outlet	\$113.50	-K13	Galvanized Dome	796.50
X	Inside Caulk Outlet	No Add	-K40	Ductile Iron Low Dome (4" high)	296.00
-60	PVC Body w/Socket Outlet (2,3,4,6" only)	No Add	-K80	Aluminum Dome	343.50
-61	ABS Body w/Socket Outlet (2,3,4" only)	No Add	-K81	Rough Bronze Dome	1,159.00
-13	Galvanized Body & Flashing Clamp	1,340.00	-K83	SS Mesh Covered Aluminum Dome	1,044.00
-85	4" SS Perforated Extension	876.50	-L	Vandal Proof Dome	174.50
-A	Accutrol Flow Restrictor	1,647.00	-R	2" External Water Dam	324.00
-B	Sump Receiver	377.00	-S0	Side Outlet (2,3,4" only)	471.50
-в -D -F	Underdeck Clamp Deck Flange/Adj. Extension	338.00 923.00	-30 -V -W	Fixed Extension Adjustable Internal Water Dam	923.00 593.00



Consult factory for all applications outside of listed parameters. Prices do not include applicable taxes.

115



Consult factory for all applications outside of listed parameters.

RD-200		Small Area Roof Drain	
Model Number RD-202, 3, 4	Outlet Size 2, 3, 4, "	WT., List Ibs. Price 15 \$688.00	9 1/4"(235)
			5 5/16" (135) 4" (102) • Pipe Size •
RD-200-CF	>	Roof Drain with 8" x 8" Pro	omenade Top

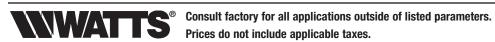
Model Number	Outlet Size	WT.,	Grate	List
		lbs.		Price
RD-202, 3, 4-CP	2,3,4,"	22	ductile iron	\$1,151.00
RD-202, 3, 4-CP-1	2,3,4"	22	nickel bronze	2,476.00



8 1/8"(206) 8" (203) Sq. 4" MAX 3 1/4" MIN Ø 4"(102) Max. Pipe Size

в 3

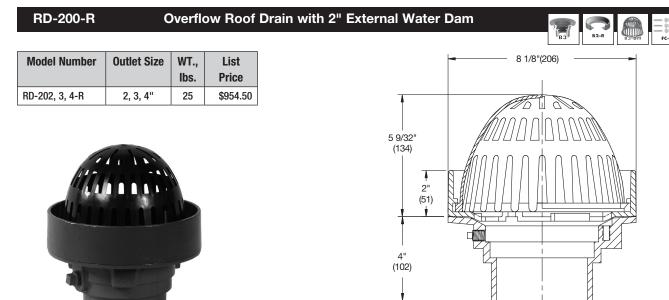
Options for RD-200 Series:									
Suffix	Description	List Price	Suffix	Description	List Price				
None	No Hub	No Add	-K	Ductile Iron Dome	\$123.00				
-5	Sediment Bucket	\$152.00	-K13	Galvanized Dome	334.50				
-6	Vandal Proof Top (RD-200-CP)	206.00	-K80	Aluminum Dome	253.00				
-9	Hinged Grate	363.50	-K81	Rough Bronze Dome	475.00				
-13	Galvanized	275.50	-K83	SS Mesh Covered Aluminum Dome	623.00				
-60	PVC Body w/Socket Outlet (2,3,4,6" Only)	No Add	-L	Vandal Proof Dome	161.00				
-61	ABS Body w/Socket Outlet (2,3,4" Only)	No Add	-P	Push-On Outlet	No Add				
-85	4" SS Perforated Extension	611.50	-R	2"External Water Dam	269.50				
-B	Sump Receiver	360.00	-S0	Side Outlet	308.00				
-D	Underdeck Clamp	209.00	-Т	Threaded Outlet	113.50				
-F	Deck Flange/Adj. Extension	700.00	W	Adjustable Internal Water Dam	519.50				
-GSS	Staineless Steel Ballast Guard	646.50	-X	Inside Caulik Outlet	No Add				



Prices do not include applicable taxes.

ŶŶ Ŷ

FD-330



- Pipe Size ---

RD-200-W	C	Overfl	ow Roof	Drain with Internal Standpipe
Model Number	Outlet Size	WT., Ibs.	List Price	8 3/8"(213)
RD-202, 3, 4-W	2, 3, 4"	25	\$1,204.00	5 1/4" (133) 4"(102) (STD) 4" (102) - Pipe Size - 8 1/8"(206)

Optio	Options for RD-200 Series:								
Suffix	Description	List Price	Suffix	Description	List Price				
None	No Hub	No Add	-К	Ductile Iron Dome	\$123.00				
-5	Sediment Bucket	\$152.00	-K13	Galvanized Dome	334.50				
-6	Vandal Proof Top (RD-200-CP)	206.00	-K80	Aluminum Dome	253.00				
-9	Hinged Grate	363.50	-K81	Rough Bronze Dome	475.00				
-13	Galvanized	275.50	-K83	SS Mesh Covered Aluminum Dome	623.00				
-60	PVC Body w/Socket Outlet (2,3,4,6" Only)	No Add	-L	Vandal Proof Dome	161.00				
-61	ABS Body w/Socket Outlet (2,3,4" Only)	No Add	-P	Push-On Outlet	No Add				
-85	4" SS Perforated Extension	611.50	-R	2"External Water Dam	269.50				
-B	Sump Receiver	360.00	-S0	Side Outlet	308.00				
-D	Underdeck Clamp	209.00	-T	Threaded Outlet	113.50				
-F	Deck Flange/Adj. Extension	700.00	W	Adjustable Internal Water Dam	519.50				
-GSS	Staineless Steel Ballast Guard	646.50	-Х	Inside Caulik Outlet	No Add				



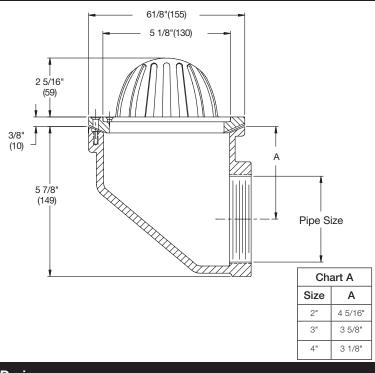
Balcony Drains

RD-230

Side Outlet Balcony Drain

Model Number	Outlet Size	WT., Ibs.	List Price
RD-232, 3, 4	2, 3, 4"	10	\$1,036.00





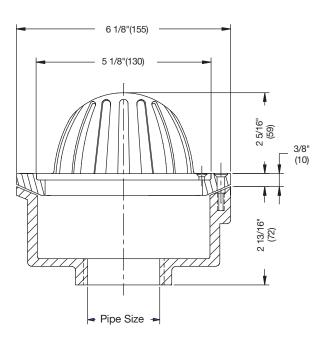
	R	D	-2	40	
--	---	---	----	----	--

Bottom Outlet Balcony Drain

Model Number	Outlet Size	WT., Ibs.	List Price
RD-242, 3, 4	2, 3, 4"	7	\$867.00



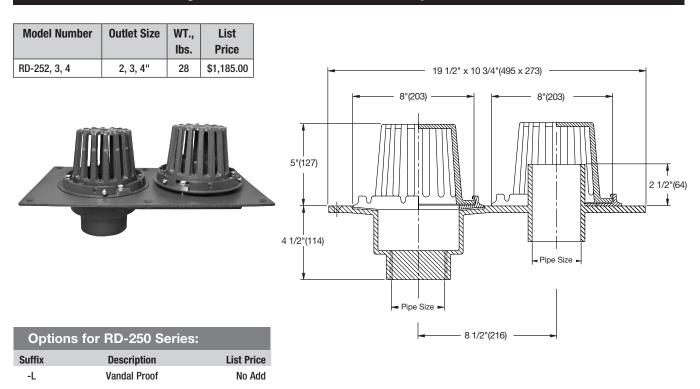
Options for RD-230/240 Series:				
Suffix	Description	List Price		
-6	Vandal Proof	\$79.50		
-13 -14	Galvnized Body & Flashing Clamp Flat Grate	221.50 No Add		
-83	SS Mesh Covered Dome	329.00		





Combination Roof Drains

Flanged Cast Iron Roof Drain/Overflow System



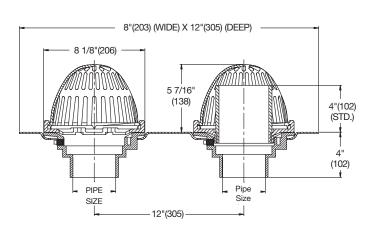
RD-260

RD-250

Roof Drain/Overflow System

Model Number	Outlet Size	WT., Ibs.	List Price
RD-262, 3, 4	2, 3, 4"	36	\$1,610.00





Option	ns for RD-260 Series:				
Suffix	Description	List Price	Suffix	Description	List Price
None	No Hub	No Add	-GSS	Stainless Steel Ballast Guard	\$1,165.00
P T	Push-On Outlet Threaded Outlet	No Add \$225.50	-K -K13	Ductile Iron Dome Galvanized Dome	219.50 667.00
X -60 -61 -13 -D	Inside Caulk Outlet PVC Body w/Socket Outlet ABS Body w/Socket Outlet Galvanized Body & Flashing Clamp Underdeck Clamp	No Add No Add No Add 553.00 414.00	-K80 -K83 -L -R	Aluminum Dome SS Mesh Covered Dome Vandal Proof Dome 2" External Water Dam	504.00 1,246.00 322.50 No Add

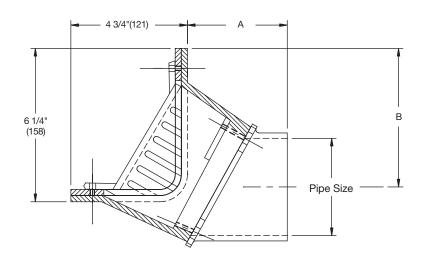


Scupper Drains

RD-270 Scupper Drain with Angle Grate

Model Number	Outlet Size	WT., Ibs.	List Price
RD-272, 3, 4	2, 3, 4"	20	\$992.00
RD-276	6"	22	1,680.00





RD-270	NH		Tł	łD
	Α	В	Α	В
2"	5-1/8"	6-1/2"	2-3/4"	6"
3"	4-1/2"	5-3/4"	2-3/4"	5-3/8"
4"	4"	5-1/8"	2-3/4"	4-7/8"

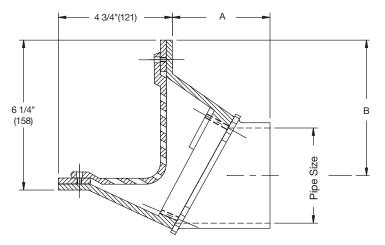
RD-290

Scupper Drain with Flat Grate

Model Number	Outlet Size	WT., Ibs.	List Price
RD-292, 3, 4	2,3,4,"	24	\$938.50
RD-296	6"	26	1,763.00



Options for RD-270 /290 Series:				
Description	List Price			
45 Degree Outlet (NH Only)	No Add			
Threaded Outlet (2,3,4" Only)	No Add			
Nickel Bronze Grate & Frame	\$1,415.00			
Vandal Proof Grate	79.50			
Galvanized	335.50			
	Description 45 Degree Outlet (NH Only) Threaded Outlet (2,3,4" Only) Nickel Bronze Grate & Frame Vandal Proof Grate			



RD-290	NH		Tŀ	ID
	Α	В	Α	В
2"	5-1/8"	6-1/2"	2-3/4"	6"
3"	4-1/2"	5-3/4"	2-3/4"	5-3/8"
4"	4"	5-1/8"	2-3/4"	4-7/8"



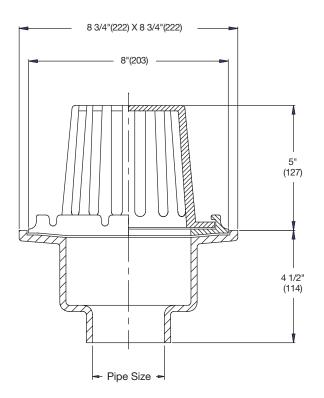
Consult factory for all applications outside of listed parameters.

Small Area Roof Drains

RD-280 Flanged Cast Iron Roof Drain

Model Number	Outlet Size	WT., Ibs.	List Price
RD-283, 4	3, 4"	16	\$688.00



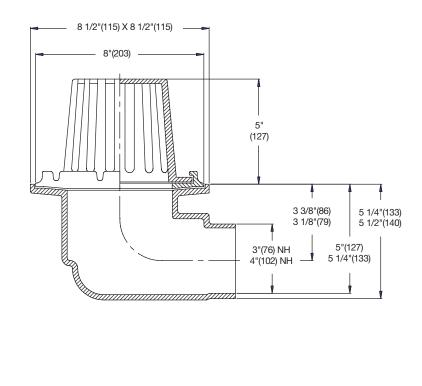


RD-280-SO

Flanged Cast Iron Roof Drain with Side Outlet

Model Number	Outlet Size	WT., Ibs.	List Price
RD-283, 4-SO	3, 4"	17	\$813.00





Optic	ons for RD-280 /280-SC) Series:
Suffix	Description	List Price
-L	Vandal Proof Dome	No Add
-R	2" External Water Dam	\$245.00



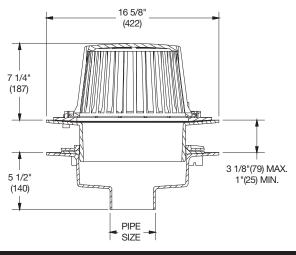
High Volume Roof Drains

RD-300	l	High \	/olume Roof Drain	
Model Number	Outlet Size	WT., Ibs.	List Price	16 5/8" (422) 15 1/4" (387) 17 1/4" 16 1/4" 16 1/4" 17 1/4" 16 1/4" 16 1/4" 16 1/4" 17 1/4"
RD-302, 3, 4	2, 3, 4"	30	\$991.00	
RD-305, 6	5, 6"	30	1,415.00	
RD-308, 10	8, 10"	30	1,839.00	
				5 1/2" (140) - PIPE SIZE-
RD-300-AC	A	djust	able Extension Comp	ression Seal Roof Drain

Adjustable Extension Compression Seal Roof Drain

Model Number	Outlet Size	WT., Ibs.	List Price
RD-302, 3, 4-AC	2, 3, 4"	63	\$1,914.00
RD-305, 6-AC	5, 6,"	63	2,338.00
RD-308, 10-AC	8, 10"	63	2,761.00



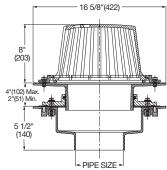


RD-300-AE

Adjustable Extension Threaded Seal Roof Drain

Model Number	Outlet Size	WT., Ibs.	List Price
RD-302, 3, 4-AE	2, 3, 4"	63	\$2,352.00
RD-305, 6-AE	5, 6,"	63	2,390.00
RD-308, 10-AE	8, 10"	63	2,761.00





Options for RD-300 Series: Suffix Description **List Price** Suffix Description Push On Available on 3,4, & 6" Outlets Only Inside Caulk Galvanized Dome Ductile Iron Low Dome (4" High) -P No Add -K13 -X -K40 No Add -13 Galvanized Body & Clamp \$1.340.00 -K80 Aluminum Dome -85 -B -D -F 876.50 377.00 4" SS Perforated Extension Rough Bronze Dome -K81 Sump Receiver SS Mesh Covered Aluminum Dome -K83 **Underdeck Clamp** 338.00 -L Vandal Proof Dome Deck Flange/Adj. Extension Stainless Steel Ballast Guard 923.00 -R 2" External Water Dam -GSS -K 876.50 296.00 -Ŵ 4" Internal Water Dam Ductile Iron Dome



Consult factory for all applications outside of listed parameters.

Prices do not include applicable taxes.

List Price

\$796.50

296.00

343.50

1,159.00

1,044.00

174.50

324.00

593.00

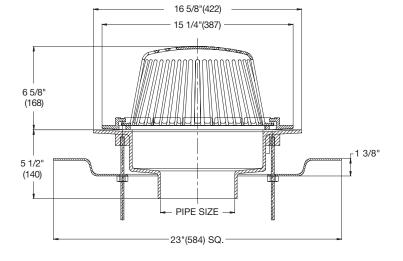
High Volume Roof Drains

RD-300-F

Roof Drain with Adjustable Extension Flange

Model Number	Outlet Size	WT., Ibs.	List Price
RD-302, 3, 4-F	2, 3, 4,"	45	\$1,916.00
RD-305, 6-F	5, 6"	45	2,338.00
RD-308, 10-F	8, 10"	45	2,761.00



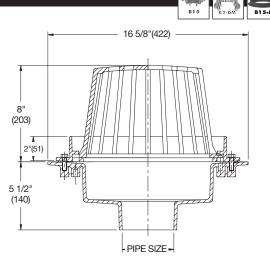


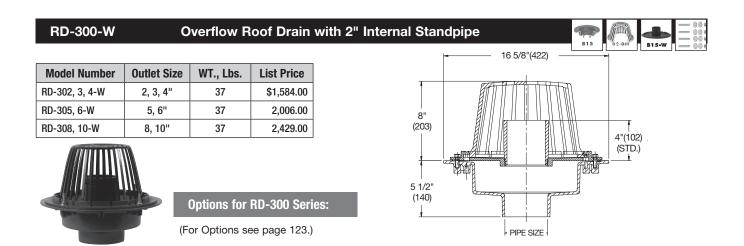
RD-300-R

Overflow Roof Drain with 2" External Water Dam

Model Number	Outlet Size	WT., Ibs.	List Price
RD-302, 3, 4-R	2, 3, 4"	32	\$1,314.00
RD-305, 6-R	5, 6"	32	1,736.00
RD-308, 10-R	8, 10"	32	2,161.00









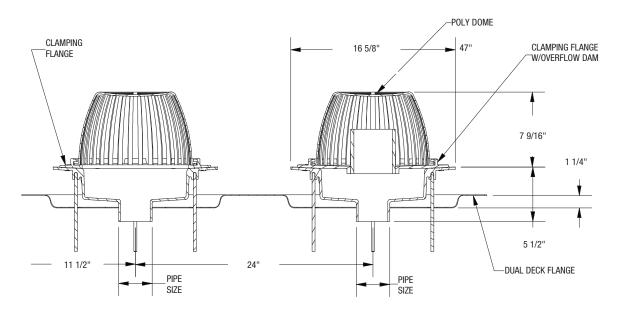
High Volume Roof Drains

RD-350-F2 Combination Primary and Overflow Roof Drain

Model Number	odel Number Outlet Size Outlet Type		WT., Ibs.	List Price
RD-352, 3, 4-F2	2, 3, 4"	NH (STD), P (PO), X (IC)	96	\$3,396.00
RD-355, 6-F2	5, 6"	NH (STD), P (PO), X (IC	96	4,218.00
RD-358, 10-F2	8, 10"	NH (STD), X (IC)	96	5,042.00

Note: Not all outlet types available in all sizes. See Options chart.





Options for RD-350-F2 Series:

Suffix	Description	List Price	Suffix	Description	List Price
None	No Hub Outlet	No Add	-K13	Galvanized Dome	1,517.00
Р	Push On Outlet (3, 4, 6" Only)	No Add	-K40	Ductile Iron Low Dome (4" High)	593.50
Х	Inside Caulk (34, 4, 5, 6, 8" Only)	No Add	-K80	Aluminum Dome	693.00
-13	Galvanized Body & Clamp	\$2, 751.00	-K81	Rough Bronze Dome	2,205.00
-85	4" SS Perforated Extension	2,263.00	-K83	SS Mesh Covered Aluminum Dome	1,446.00
-D	Underdeck Clamp	543.00	-L	Vandal Proof Dome	331.00
-GSS	Stainless Steel Ballast Guard	2,263.00	-R	2" External Water Dam	No Add
-К	Ductile Iron Dome	\$593.50			



Consult factory for all applications outside of listed parameters.

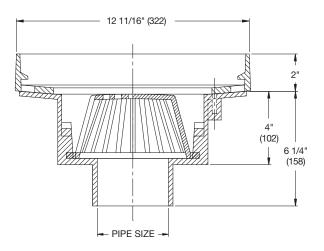
Deck Receptor Drain

RD-400

12" Diameter Deck Receptor Drain

Model Number	Outlet Size	WT.,Lbs.	List Price
RD-402, 3, 4, 5, 6	2, 3, 4, 5, 6"	28	\$1,008.00





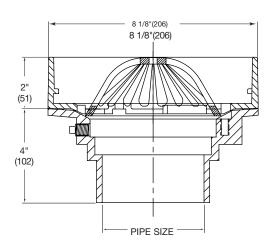
Options for RD-400 Series:							
Suffix	Description	List Price	Suffix	Description	List Price		
None	No Hub	No Add	-В	Sump Receiver	\$377.00		
-P	Push-On Outlet	No Add	-D	Underdeck Clamp	338.00		
-T	Threaded Outlet	\$113.50	-F	Deck Flange/Adj. Extension	923.00		
-X	Inside Caulk Outlet	No Add	-L	Vandal Proof Dome	174.50		
-13	Galvanized	581.50					

RD-410

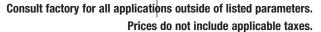
8" Diameter Deck Receptor Drain

Model Number	Outlet Size	WT., Lbs.	List Price
RD-412,3,4	2,3,4"	15	\$829.50





Optio	Options for RD-410 Series:						
Suffix	Description	List Price	Suffix	Description	List Price		
None	No Hub	No Add	-B	Sump Receiver	\$360.00		
P	Push-On Outlet	No Add	-D	Underdeck Clamp	209.00		
T	Threaded Outlet	\$113.50	-F	Deck Flange/Adj. Extension	700.00		
X	Inside Caulk Outlet	No Add	-L	Vandal Proof	161.00		
-13	Galvanized Body & Flashing Clamp	275.50	-S0	Side Outlet	307.00		



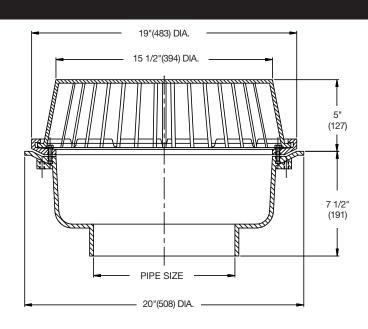
Specialty Roof Drains

_		_		
R	D-50	D		

Super Flow Roof Drain

Model Number	Outlet Size	WT., Ibs.	List Price
RD-510, 12	10", 12"	52	\$3,010.00






Optic	Options for RD-500 Series:				
Suffix	Description	List Price			
-D	Underdeck Clamp	\$338.00			
-F	Deck Flange/Adj. Extension	923.00			
-L	Vandal Proof Dome	174.50			
-R	2" External Water Dam	324.00			
-W	2" Internal Water Dam	593.00			

RD-700

Dual Outlet Roof Drain/Overflow



Consult factory for all applications outside of listed parameters.

Prices do not include applicable taxes.

®

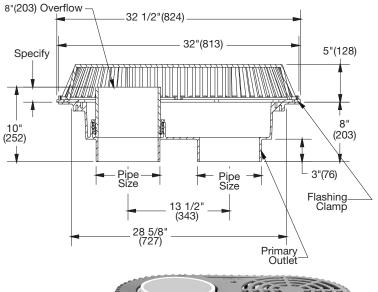
RD-100-CP

Dual Outlet Large Capacity Roof Drain/Overflow

Model Number	Outlet Size	WT., Ibs.	List Price
RD-808	8"	115	\$4,472.00
RD-810	10"	115	4,806.00



Optic	Options for RD-800 Series:					
Suffix	Description	List Price				
-CT -D	Overflow Through Dome Underdeck Clamp	No Add \$365.00				
-F	Deck Flange/Adj. Extension	619.50				
-R	2" External Water Dam	324.00				
-L	Vandal Proof Dome	165.00				
-W2	2" High Overflow	No Add				

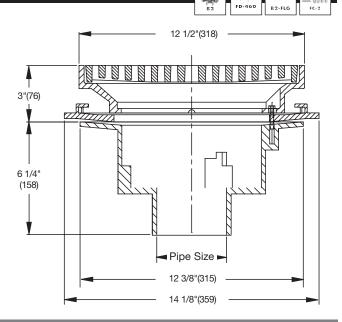




Roof Drain with 12"x12" Promenade Top

Model Number	Outlet Size	WT., Ibs.	Grate	List Price
RD-102, 3, 4-CP,	2, 3, 4"	80	ductile iron	\$1,714.00
RD-102, 3, 4-CP-1	2, 3, 4"	80	nickel bronze	3,064.00
RD-105, 6-CP	5, 6"	80	ductile iron	1,851.00
RD-105, 6-CP-1	5, 6"	80	nickel bronze	3,101.00





Options for RD-100-CP/RD-300-CP15 Series: Suffix Description List Price Description **List Price** Suffix None No Hub No Add -85 4" SS Perforated Extension \$876.50 Push-On Available on 3,4 & 6" Only Threaded Outlet (RD-100-CP only) Inside Caulk Outlet (RD-100-CP only) Ρ No Add -B Sump Receiver 375.50 -D -E T X \$113.50 Underdeck Clamp 337.00 No Add 1" Stackable Clamp 113.50 -6 Vandal Proof 206.50 -F Deck Flange/Adj. Extension 923.00 -9 Hinged Grate 318.50 -S0 Side Outlet (RD-100-CP 2, 3, 4" only) 471.50 -13 Galvanized 1,340.00

Consult factory for all applications outside of listed parameters.

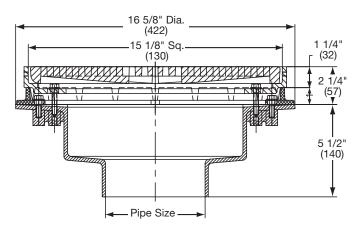


Vent Cap/Expansion Coupling

RD-300-CP15

Roof Drain with 15"x15" Promenade Top

Model Number	Outlet Size	WT., Ibs.	Grate	List Price
RD-302, 3, 4-CP15,	2, 3, 4"	110	ductile iron	\$1,680.00
RD-302, 3, 4-CP15-1	2, 3, 4"	110	nickel bronze	4,434.00
RD-305, 6,8-CP15	5, 6, 8"	110	ductile iron	2,086.00
RD-305, 6,8-CP15-1	5, 6, 8"	110	nickel bronze	4,550.00





RD-680-VC

Vent Cap

Model Number	Outlet Size	WT., Ibs.	List Price
RD-682, 3, 4-VC	2, 3, 4"	7	\$660.50
RD-686-VC	6"	15	940.00
RD-688-VC	8"	15	1,078.00



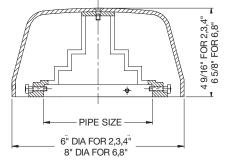
Optic	Options for RD-680-VC Series:				
Suffix	Description	List Price			
-13	Galvanized	\$236.00			

Neoprene Expansion Coupling

Model Number	Outlet Size	WT., Ibs.	List Price
RD-902	2"	1	\$418.50
RD-903	3"	1	514.00
RD-904	4"	2	595.50

Chart A				
Pipe Size Height				
2"	7-1/8"			
3"	8-1/8"			
4"	8-5/8"			

RD-900







Consult factory for all applications outside of listed parameters.

Downspout Nozzles

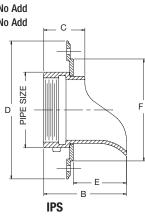
RD-940

Downspout Nozzle

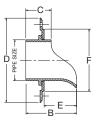
Model Number	Outlet Size	WT., Ibs.	List Price
RD-942, 3, 4	2, 3, 4"	12	\$1,518.00
RD-945, 6	5, 6"	18	2,721.00
RD-948	8"	22	3,716.00
RD-9410-NH	10"	25	4,848.00
RD-9412-NH	12"	29	6,001.00

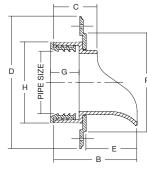
Options for RD-940 Series:

Suffix	Description	List Price
-83	SS Bird Screen	\$770.00
-NH	No Hub	No Add
-P	Push-On Connection	No Add
	(3,4,6,8" Only)	+









No-Hub

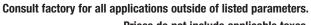
Push-On

WATTS

IPS Threaded Connection						
Model	Pipe Size	В	C	D	E	F
RD-942	2"(51)	5-1/4"(133)	2-1/4"(57)	6-3/4"	3-1/2"(89)	4-3/4"(121)
RD-943	3"(76)	5-1/4"(133)	2-1/2"(63)	8-1/4"(210)	3-1/2"(89)	6-3/8"(162)
RD-944	4"(102)	5-1/4"(133)	2-3/4"(70)	9-1/8"(232)	3-1/2"(89)	7"(178)
RD-946	6"(152)	5-1/4"(133)	2-3/4"(70)	11-3/8"(289)	3-1/2"(89)	9"(229)
RD-948	8''(200)	6"(152)	3"(76)	13-3/8"(340)	4"(102)	10-3/4"(273)

No Hub Connection							
Model	Pipe Size	В	C	D	E	F	
RD-942-NH	2"(51)	5-1/4"(133)	2-1/4"(57)	6-3/4"(171)	3-1/2"(89)	4-3/4"(121)	
RD-943-NH	3"(76)	5-1/4"(133)	2-1/2"(63)	8-1/4"(210)	3-1/2"(89)	6-3/8"(162)	
RD-944-NH	4"(102)	5-1/4"(133)	2-3/4"(70)	9-1/8"(232)	3-1/2"(89)	7"(178)	
RD-945-NH	5"(130)	5-1/4"(133)	3"(76)	9-1/4"(235)	3-3/8"(86)	7-1/4"(184)	
RD-946-NH	6"(152)	5-1/4"(133)	2-3/4"(70)	11-3/8"(289)	3-1/2"(89)	9"(229)	
RD-948-NH	8"(200)	6"(152)	3"(76)	13-3/8"(340)	4"(102)	10-3/4"(273)	
RD-9410-NH	10"(250)	5-3/4"(146)	3"(76)	15-1/4"(387)	3-3/4"(95)	13-1/16"(332)	
RD-9412-NH	12"(305)	6"(152)	3-1/4"(83)	17-1/4"(438)	3-3/4"(95)	15-1/16"(383)	

	Push-On Connection							
Model	Pipe Size	В	C	D	E	F	G	H
RD-943P	3"(76)	5-3/4"(146)	3"(76)	8-1/4"(210)	3-1/2"(89)	6"(152)	1-3/4"(44)	4-3/4"(121)
RD-944P	4"(102)	5-3/4"(146)	3"(676	9-1/8"(232)	3-1/2"(89)	6-3/4"(171)	1-3/4"(44)	5-1/2"(140)
RD-946P	6"(152)	6"(152)	3-3/4"(95)	11-3/8"(289)	3-1/2"(89)	8-3/4"(222)	2"(51)	7-3/4"(197)
RD-948P	8''(200)	7"(178)	4"(102)	13-3/8"(340)	4"(102)	10-3/4"(273)	2-1/2"(63)	10"(254)



Downspout Nozzles

RDA-940

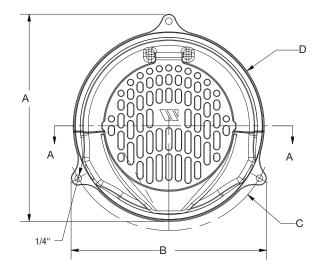
Wallflower™ Downspout Cover

Model Number	Order No.	Outlet Size	WT., Ibs.	List Price
RDA-943-NB	8201015	3"(76)	1.11	\$1,550.00
RDA-944-NB	8201016	4"(102)	1.40	1,550.00
RDA-946-NB	8201017	6"(152)	1.96	2,783.00
RDA-948-NB	8201018	8"(203)	2.60	3,805.00
RDA-943-SL	8201383	3"(76)	1.11	1,550.00
RDA-944-SL	8201384	4"(102)	1.40	1,550.00
RDA-946-SL	8201385	6"(152)	1.96	2,783.00
RDA-948-SL	8201386	8"(203)	2.60	3,805.00
RDA-943-RD	8201387	3"(76)	1.11	1,550.00
RDA-944-RD	8201388	4"(102)	1.40	1,550.00
RDA-946-RD	8201389	6"(152)	1.96	2,783.00
RDA-948-RD	8201390	8"(203)	2.60	3,805.00

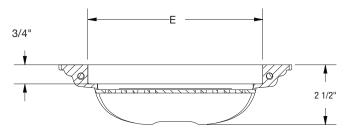
Note: Available in Nickel Bronze (-NB), Silver (-SL,) & Red Brick (-RD). Go to www.watts.com to view color images.

Coming Soon

NB Multi-Pack							
Model Number Order No. Outlet Size WT., Ibs. List Pri							
RDA-943-NB-5PK	8201562	3"(76)	5.60	\$6,200.00			
RDA-944-NB-5PK	8201563	4"(102)	7.00	6,200.00			
RDA-946-NB-5PK	8201564	6"(152)	9.80	11,130.00			
RDA-943-NB-10PK	8201566	3"(76)	11.20	10,849.00			
RDA-944-NB-10PK	8201567	4"(102)	14.00	10,849.00			
RDA-946-NB-10PK	8201568	6"(152)	19.60	19,478.00			







	Dimensional Data						
Model	Model Pipe Size A B C D E						
RDA-943	3"(76)	6 1/2"(165)	6 3/8"(162)	6 1/2"(165)	5 3/4"(146)	3 3/4"(95)	
RDA-944	4"(102)	7 1/2"(191)	7 1/4"(184)	7 1/2"(191)	6 3/4"(171)	4 3/4"(120)	
RDA-946	6"(152)	9 1/2"(241)	9"(229)	9 1/2"(241)	8 3/4"(222)	6 3/4"(171)	
RDA-948	8''(200)	11 1/2"(292)	10 3/4"(273)	11 1/2"(292)	10 3/4"(273)	8 3/4"(222)	



Consult factory for all applications outside of listed parameters.

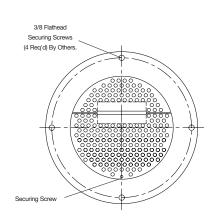
Downspout Nozzles

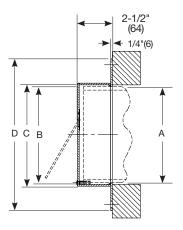
RD-950

Stainless Steel Downspout Cover

Model Number	Outlet Size	WT., Ibs.	List Price
RD-953,4	3, 4"	8	\$4,072.00
RD-956	6"	9	4,302.00
RD-958	8"	10	4,506.00
RD-9510	10"	12	4,767.00
RD-9512	12"	14	4,767.00





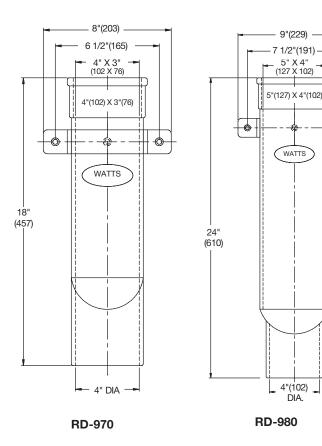


Options for RD-950 Series:			
Suffix	Description	List Price	
-6	Vandal Proof	215.00	

RD-970/980 Downspout Boot

Model Number	Outlet Size	WT., Ibs.	List Price
RD-970	4" x 3"	20	\$1,154.00
RD-980	5" x 4"	30	1,841.00







•

Table Of Contents

- Pictorial Index
- Recommendations
- Grease Interceptors

 Design & Operation
 Materials
 Pipe Connections
 Standard Configurations
 Sizing
 Commonly Specified Options
 Installation Considerations
 Maintenance & Cleaning
 Typical Installations
- Oil Interceptors

Design & Operation Materials Pipe Connections Sizing Commonly Specified Options Installation Considerations Maintenance & Cleaning Typical Installations

Sediment Interceptors

 Design & Operation
 Materials
 Pipe Connections
 Sizing
 Commonly Specified Options
 Installation Considerations
 Maintenance & Cleaning
 Typical Installations





Pictorial Index




Consult factory for all applications outside of listed parameters. Prices do not include applicable taxes. **NWATTS**[®]

Pictorial Index



LI-800-SERIES Lint Interceptor



Stainless Steel Lint Trough



SA-SERIES Heavy Duty Sand & Sediment Interceptor





Recommendations

Application Product

Art rooms, dental labs, metal recovery Cooking, food prep Commercial laundry, washing machines Dish cleaning sinks, dishwashers Elevator pits, oil spill areas Hair wash sinks Sand & sediment run-off Vehicle maintenance areas SI-742, SI-742-I, SI-762 WD Series, GI-K Series, LI-800 Series WD Series, GI-K Series OI Series, OI-K Series SI-750, SI-750-T0 SA Series, ST Series OI Series, OI-K Series

Grease Interceptors

Design & Operation

Watts hydro-mechanical grease interceptors are designed to remove fats, oils, and grease from waste water. Grease interceptors prevent greasy substances from entering plumbing systems, septic fields, and waste water treatment facilities, where they are difficult to process, and create environmental problems. Commonly specified in commercial kitchen and food processing areas, properly specified and maintained interceptors keep drainage systems free of problematic grease accumulations.

Grease interceptors will separate all lighter-than-water substances, collecting them inside the interceptor, above the static water line. Design criteria is regulated by plumbing code, and generally follows or references criteria set forth by The Plumbing & Drainage Institute (PDI), which tests and certifies standard capacity interceptors. The accepted industry and PDI Standard (PDI-G101) is for interceptors to maintain 90% separation efficiency, up to their rated grease retention capacity (in. lbs.).

The interception process is accomplished by slowing incoming effluent with a flow restrictor (supplied with the interceptor), and directing it through baffling. The slowing and baffling processes enable greasy substances to accumulate on top of the static water line, and treated water to exit into the drainage system, through a trap leg on the outlet side of the interceptor.

Materials

Acid Resistant Epoxy Coated Steel (standard)

Interceptor bodies are 11 ga. cold rolled steel, with an oven cured, acid resistant baked grey epoxy coating, inside and out. Standard cover is epoxy coated 1/4" skid-proof checker plate steel, gasketed, and secured with hex head center bolt(s).

Stainless Steel (-SS)

11 gauge, in accordance with ASTM-351-Grade CF8 (Type 304) standard specification. Highly durable and resistant to corrosion.



Grease Interceptors

Pipe Connections

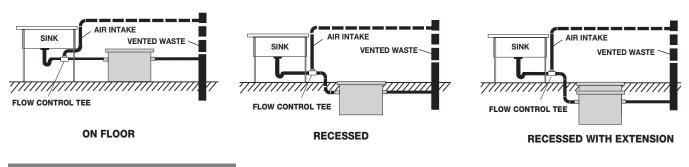
No hub (standard)

Butt connection using a no hub or neoprene coupling. Suitable for cast iron, plastic, and most other piping applications.

Threaded (-THD)

Female threaded outlet for connection to IPS threaded pipe.

Standard Configurations



Sizing

Grease interceptors are sized according to the rate of incoming flow, in gallons per minute (GPM). Associated with the incoming flow rate is an interceptor's capacity. The rated capacity, in Ibs., is listed at twice the flow rate, in GPM. For example, a 10 GPM interceptor has a rated capacity of 20 lbs.

General Procedure:

To Determine the Flow Rate of Each Sink:

- 1. Calculate the capacity of the sink in cubic inches:
 - _____(LENGTH) x _____(WIDTH) x _____ x (DEPTH) = ____CU. IN.
- 2. Convert the capacity from cubic inches to gallons per minute (GPM): ____CU.IN ÷ 231 = ____GPM.
- 3. Adjust for displacement: _____GPM x 0.75 = _____GPM.
- 4. Result is the flow rate required to drain the sink in one minute.*
- *Note: If drain down time is not critical, an interceptor with a lesser flow rate, up to half the calculated flow rate may be specified. Example:

Three compartment pot sink, each compartment 12" x 12" x 15"

- 1. $12" \times 12" \times 15" = 2160 \text{ cu. in. } \times 3 \text{ comp.} = 6480 \text{ cu. in.}$
- 2. 6480 cu. in. \div 231 = 28 GPM.
- 3. 28 GPM x 0.75 = 21 GPM.

A 20 GPM interceptor would permit the sink to drain in slightly more than one minute.

*Discharge from spray hoods is determined by the flow rate of the hood.

Sizing For Multiple Fixtures:

- 1. Determine the flow rate for each fixture to be serviced by the interceptor.
- 2. Add together 100% of the largest flow rate, 50% of the second largest, and 25% of all others.
- 3. Result is the recommended flow rate of the interceptor.
 - Example:
 - 1. Fixture A: 35 GPM Flow Rate
 - Fixture B: 26 GPM Flow Rate Fixture C: 18 GPM Flow Rate
 - Fixture D: 12 GPM Flow Rate
 - 2. 35 GPM (A) x 100% = 35 GPM
 - 2. $35 \text{ GPM} (A) \times 100\% = 35 \text{ GPM}$ $26 \text{ GPM} (B) \times 50\% = 13 \text{ GPM}$ $30 \text{ GPM} (C + D) \times 25\% = 7.5 \text{ GPM}$

Total Flow Rate = 55.5 GPM

A 50 GPM interceptor is recommended for this installation.



Grease Interceptors

Commonly Specified Options

-B Sediment Bucket

Epoxy coated steel, located inside the interceptor on the inlet side. Collects large food or other particles.

Note: To the extent possible, solids should be collected prior to the interceptor, or at the fixture. Large particles approaching the interceptor can clog the flow restrictor, slowing drainage, and causing back-up difficulties. See Watts SI-770 Solids Interceptor.

-E Extension

Bolt-on extension, increases the invert dimension to accommodate below grade piping. Extensions can be installed after an interceptor is piped in.

-FC Flange & Clamp Device

Specified for above grade installations to secure a waterproofing membrane.

-HD Heavy Duty Traffic Cover

Rated 10,000 lbs. maximum safe live load.

Note: A minimum 3" extension is required with the -HD option.

-O Inlet and Outlet other than Standard Size

Flow is regulated by the flow restrictor, so mis-matched piping/interceptor connection sizes generally do not affect performance. Piping that does not match the interceptor connection size is typically accommodated with transition couplings or bushings.

-US Buy American Compliant

Product will be supplied with minimum 51% domestic content, in compliance with FAR 52.225-9 Buy American Act.

Installation Considerations

- a) Grease interceptors should be located as near as possible to the fixture(s) being served. Long piping runs between a fixture and the interceptor will accumulate grease, causing drainage and clogging problems.
- b) Grease interceptors may be floor mounted, under or beside the sink, or recessed in the floor to allow passage of foot traffic, or connect to below grade piping.
- c) Grease interceptors may be installed outside, making sure all piping is below the frost line (see Options Extension).
- d) WD Series PDI Certified interceptors are supplied with an external flow restrictor, which must be installed between the last fixture serviced and the interceptor inlet. Other models may be supplied with internal flow control plates, located just inside the interceptor inlet. Check local plumbing codes for specific flow control requirements.
- e) Venting is recommended on both the inlet and outlet side of the interceptor, or as governed by local code. Units supplied with external flow controls are vented from the connection on the top of the flow control tee. Interceptor lids are gasketed, but venting is necessary to prevent odors from escaping through the lid.
- f) Grease interceptors do not replace fixture "traps". Fixtures must be trapped separately to prevent odors from the interceptor returning through the fixture drain.

Maintenance & Cleaning

The capacity of the interceptor (lbs.), and the amount of incoming grease determine cleaning frequency. The amount of accumulated grease must be kept below the rated capacity of the interceptor to maintain proper separation efficiency.

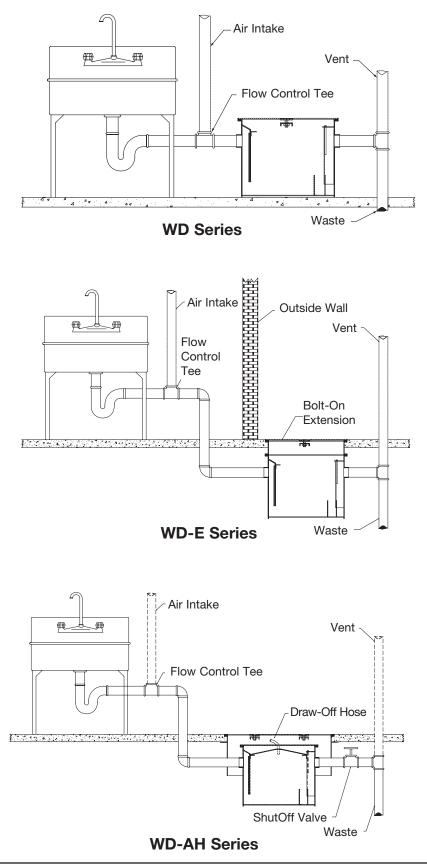
Manual operation grease interceptors are cleaned by removing the cover (secured with hex bolts), and scooping out grease accumulated at the top of the interceptor. Grease can be removed manually, or pumped by outside service. Check local ordinances for proper grease disposal.

Semi-automatic interceptors are cleaned as follows:

- 1) With the outlet valve open, run a full stream of hot water (140 degrees min.) through the interceptor for at least 2 minutes.
- 2) Allow unit to cool for approx. 3 minutes.
- 3) Close the valve on the outlet side of the interceptor.
- 4) Remove cap from top of interceptor and attach draw-off hose. Position hose to drain into waste receptacle.
- 5) Run hot water through the interceptor at a rate of 1.5-2.5 GPM.
- 6) The interceptor will fill, then force liquefied grease out through the top draw-off hose.
- 7) When clear water begins to discharge, the interceptor is clean.
- 8) Disconnect draw-off hose, and replace pipe cap.
- 9) Reopen valve on outlet. Interceptor is now ready for normal use.



Typical Grease Interceptor Installations





Oil Interceptors

Design & Operation

Watts oil interceptors are designed to separate oily waste from interior drainage systems, or exterior run-off areas. Commonly specified in service stations, vehicle maintenance facilities, and parking areas, oil interceptors prevent environmentally damaging and potentially dangerous oily substances from entering septic fields, run-off areas, and waste water treatment facilities.

Similar to grease interceptors in operation, oil interceptors accumulate lighter-than-water oily waste inside the interceptor, above the static water line. Typically oil is drained automatically from the interceptor through a draw-off valve, and gravity fed to an approved underground oil storage tank (by others), for storage and eventual removal.

Materials

Acid Resistant Epoxy Coated Steel (standard)

Interceptor bodies are 11 ga. cold rolled steel, with an oven cured, acid resistant baked grey epoxy coating, inside and out. Standard cover is epoxy coated 1/4" skid-proof checker plate steel, gasketed, and secured with hex head center bolt(s).

Stainless Steel (-SS)

11 gauge, in accordance with ASTM-351-Grade CF8 (Type 304) standard specification. Highly durable and resistant to corrosion.

Pipe Connections

No Hub (standard)

Butt connection using a no hub or neoprene coupling. Suitable for cast iron, plastic, and most other piping applications.

Threaded (-THD)

Female threaded outlet for connection to IPS threaded pipe.

Sizing

Oil interceptors are sized according to the incoming rate of flow, in gallons per minute (GPM).

For most indoor applications, the flow rate can be calculated by adding maximum discharge rates of all potential water sources. For example, a standard 3/4" hose connection will discharge approx. 10 GPM. A service garage with three hose connections would have a maximum potential flow rate of 10 GPM x 3 = 30 GPM.

For outdoor applications involving rainwater run-off, flow rate should be derived from local rainfall tables, and the slope characteristics of the area to be drained.

Commonly Specified Options

-B Sediment Bucket

Epoxy coated steel, located inside the interceptor on the inlet side. Collects large food or other particles.

<u>Note:</u> To the extent possible, solids should be collected prior to the interceptor, or at the fixture. Large particles approaching the interceptor can clog the flow restrictor, slowing drainage, and causing back-up difficulties. See Watts SI-770 Solids Interceptor.

-E Extension

Bolt-on extension, increases the invert dimension to accommodate below grade piping. Extensions can be installed after an interceptor is piped in.

-FC Flange & Clamp Device

Specified for above grade installations to secure a waterproofing membrane.

-HD Heavy Duty Traffic Cover

Rated 10,000 lbs. maximum safe live load.

<u>Note:</u> A minimum 3" extension is required with -HD option.

-O Inlet and Outlet other than Standard Size

Flow is regulated by the flow restrictor, so mismatched piping/interceptor connection sizes generally do not affect performance. Piping that does not match the interceptor connection size is typically accommodated with transition couplings or bushings.

-US Buy American Compliant

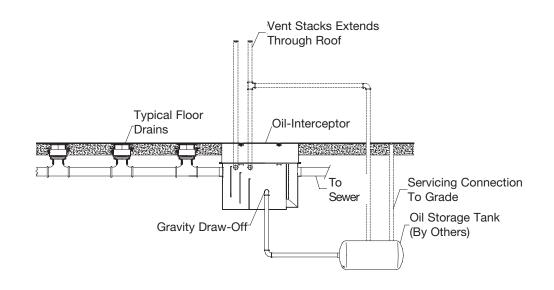
Product will be supplied with minimum 51% domestic content, in compliance with FAR 52.225-9 Buy American Act.



Oil Interceptors


Installation Considerations

- a) Oil interceptors may be floor mounted, but are typically recessed to connect to below grade piping from floor drains or trench drains.
- b) Check local ordinances for proper storage of accumulated oil. Typically provisions must be made to connect the oil interceptor to an approved underground oil storage tank (by others). Where conditions and codes permit, the oil interceptor may be housed inside a pit, and drained with a manual valve (by others) attached to the draw-off connection.
- c) Oil interceptors may be installed outside, making sure all piping is below the frost line (see Options Extension).
- d) Vent lines must be attached to the dual no hub vent connections on the side of the interceptor. The lines should be terminated outside the building, 12" apart in elevation, to allow circulation and venting of heavier-than-air fumes. Inlet piping should also be vented through the roof, or as governed by local code.



Maintenance & Cleaning

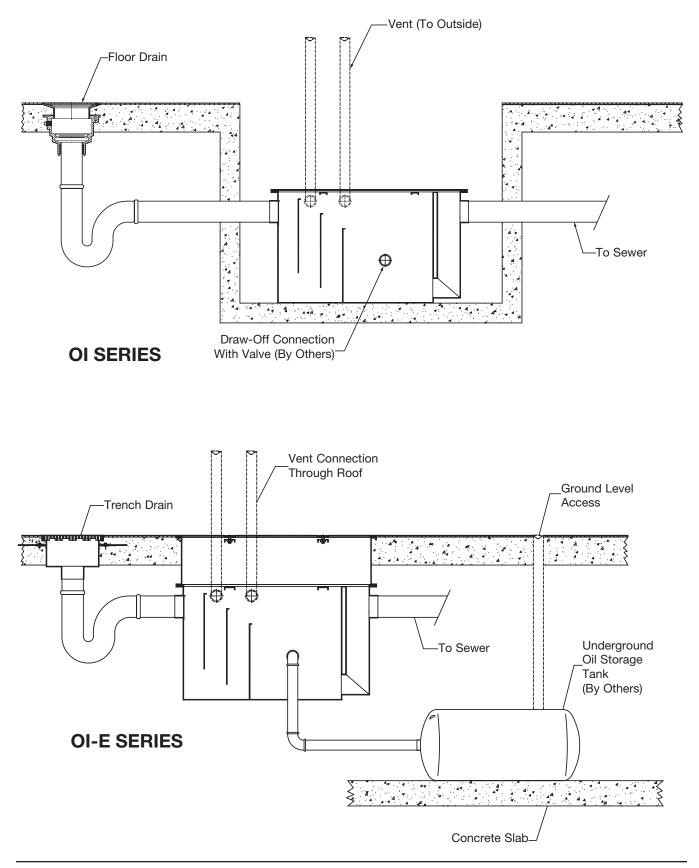
Oil interceptors are not designed to store oil for an extended period of time. Oil should be drawn off or drained into an approved oil storage tank, which would be serviced as required. If a manual valve is used, accumulated oil should be drained on a regular basis, depending upon the amount of incoming effluent. The oil interceptor lid should be removed periodically, and a visual inspection made, for sludge or other accumulations.



**Note: Watts Oil Interceptors supplied standard with draw-off connection on right side and vent connections on left (when facing inlet).



Typical Oil Interceptor Installations





 M/Λ

Interceptors

Sediment Interceptors

Design & Operation

Watts sediment interceptors are designed to separate heavier-than water sediment, or floating debris, such as hair or lint, from plumbing waste systems. Sediment interceptors trap debris with a combination of screening, and gravity separation for heavier solids and sediments. Debris accumulates inside the interceptor, and is periodically removed.

Materials

Acid Resistant Epoxy Coated Steel (standard)

Interceptor bodies are 11 ga. cold rolled steel, with an oven cured, acid resistant baked grev epoxy coating, inside and out. Standard cover is epoxy coated 1/4" skid-proof checker plate steel, gasketed, and secured with hex head center bolt(s).

Stainless Steel (-SS)

11 gauge, in accordance with ASTM-351-Grade CF8 (Type 304) standard specification. Highly durable and resistant to corrosion.

Pipe Connections

No Hub (standard)

Butt connection using a no hub or neoprene coupling. Suitable for cast iron, plastic, and most other piping applications.

Threaded (-THD)

Female threaded outlet for connection to IPS threaded pipe.

Sizing

Sediment interceptors are sized either by rate of flow, or anticipated amount of debris. See specification pages for specific flow rates and sizing.

Commonly Specified Options

-E Extension

Bolt-on extension, increases the invert dimension to accommodate below grade piping. Extensions can be installed after an interceptor is piped in.

-FC Flange & Clamp Device

Specified for above grade installations to secure a waterproofing membrane.

-HD Heavy Duty Traffic Cover

Rated 10,000 lbs. maximum safe live load.

Note: A minimum 3" extension is required with -HD option.

-O Inlet and Outlet other than Standard Size

Flow is regulated by the flow restrictor, so mismatched piping/interceptor connection sizes generally do not affect performance. Piping that does not match the interceptor connection size is typically accommodated with transition couplings or bushings.

-US Buy American Compliant

Product will be supplied with minimum 51% domestic content, in compliance with FAR 52.225-9 Buy American Act.

-X Cover for Recessed Installation

Allows smaller floor mounted interceptors to be recessed in the floor.

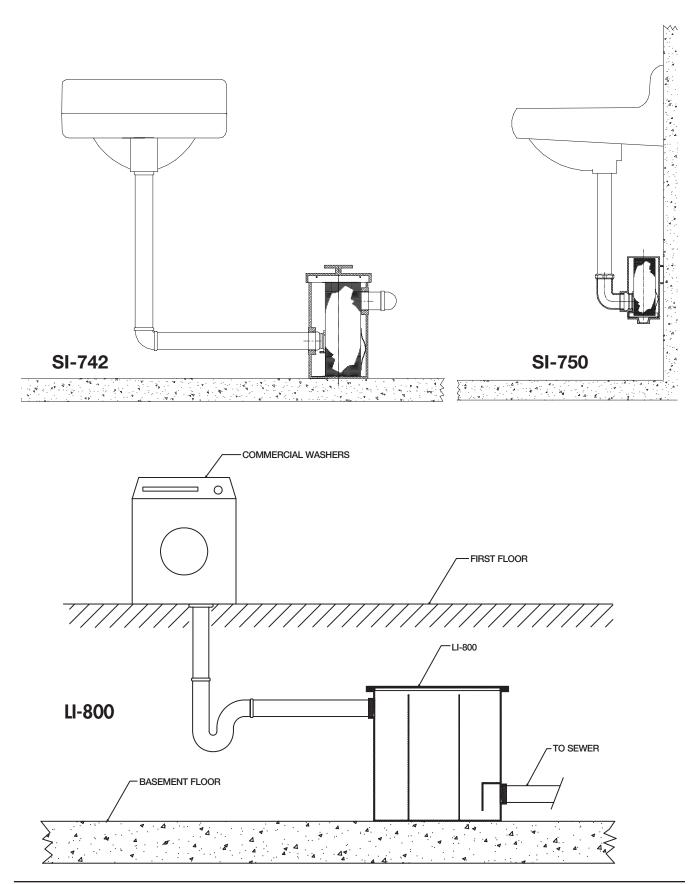
Maintenance & Cleaning

Sediment interceptors must be routinely inspected and cleaned, in order to prevent clogging, and maintain operating efficiency. Maintenance frequency is dependent upon the specific application, and amount of incoming debris.



Interceptors

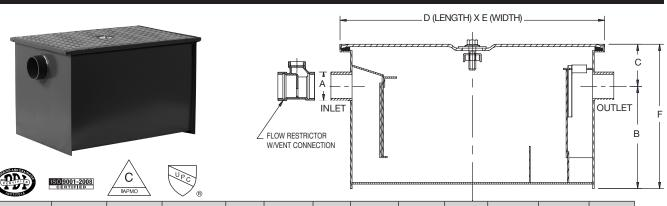
Typical Sediment Interceptor Installations





WD Series

PDI Certified Grease Interceptor

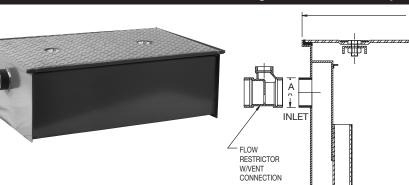


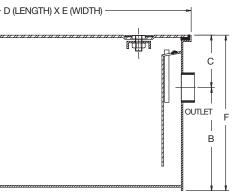
Interceptor Model Number	EDP#	List Price A.R.E.	-HD 10,000 Lbs. (Traffic Cover) Add	Flow Rate GPM	Grease Capacity Lbs.	A Inlet & Outlet	B Base to Center	C Top to Center	D Length	E Width	F Height	Weight Lbs.
WD-4	8150959	\$3,062.00	\$7,405.00	04	08	2"	7-3/4"	3-1/4"	16"	10"	11"	37.48
WD-7	8150960	4,254.00	7,831.00	07	14	2"	8-1/2"	3-1/2"	18"	13"	12"	54.01
WD-10	8150961	4,996.00	8,702.00	10	20	2"	8-1/2"	3-1/2"	21-3/4"	14"	12"	63.93
WD-15	8150962	7,405.00	9,618.00	15	30	2"	10-1/2"	3-1/2"	22"	15"	14"	74.07
WD-20	8150963	9,057.00	10,073.00	20	40	3"	11-1/2"	3-1/2"	24"	15-3/4"	15"	83.77
WD-25	8150964	10,177.00	10,634.00	25	50	3"	12"	4-1/2"	26"	16-1/2"	16-1/2"	95.90
WD-35	8150965	12,574.00	14,635.00	35	70	3"	14"	5"	30"	18"	19"	123.46
WD-50	8150966	16,649.00	16,057.00	50	100	4"	16"	5-1/2"	32"	22"	21-1/2"	160.94

*-HD Option Requires Minimum 3" Extension

WD-L Series

PDI Certified Low-Rough-In Grease Interceptor





Interceptor Model Number	EDP#	List Price A.R.E.	Flow Rate GPM	Grease Capacity Lbs.	A Inlet & Outlet	B Base to Center	C Top to Center	D Length	E Width	F Height	Weight Lbs.
WD-20-L	8151237	\$12,209.00	20	40	3"	7-3/4"	4"	35"	23"	12"	62.10
WD-35-L	8151746	15,718.00	35	70	4"	7"	4-1/2"	41"	33"	12"	93.70
WD-50-L	8100892	26,626.00	50	100	4"	8-1/2"	5-1/2"	55"	33"	14"	130.70

*Note: WD-50-L Not PDI Certified

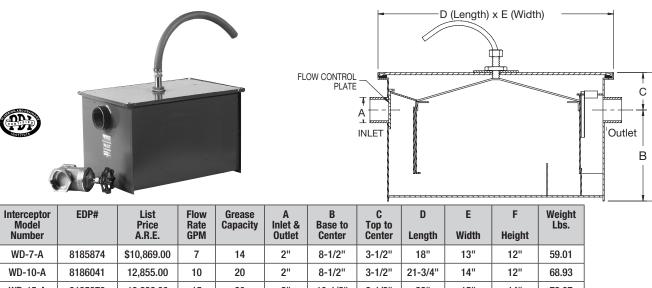
Option	Options for WD & WD-L Series:											
Suffix	Description	List Price	Suffix	Description	List Price							
-AL -B -E -FC	Aluminum Cover Sediment Bucket Extension Up to 12" Extension over 12" add per inch Flange & Clamp Device	\$2,220.00 2,561.00 5,550.00 391.50 2,090.00	-0 -SS -THD	Inlet & Outlet other than Standard Size All Stainless Steel Threaded Connection	\$854.00 P.O.A. No Add							



[®] Consult factory for all pricing and applications outside of listed parameters.

WD-A Series

Semi-Automatic Draw-Off Grease Interceptor

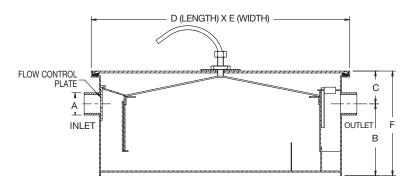


WD-10-A	8186041	12,855.00	10	20	2"	8-1/2"	3-1/2"	21-3/4"	14"	12"	68.93
WD-15-A	8185878	13,696.00	15	30	2"	10-1/2"	3-1/2"	22"	15"	14"	79.07
WD-20-A	8185818	17,606.00	20	40	3"	11-1/2"	3-1/2"	24"	15-3/4"	15"	88.77
WD-25-A	8185821	20,424.00	25	50	3"	12"	4-1/2"	26"	16-1/2"	16-1/2"	100.90
WD-35-A	8185828	20,951.00	35	70	3"	14"	5"	30"	18"	19"	128.46
WD-50-A	8186078	23,918.00	50	100	4"	16"	5-1/2"	32"	22"	21-1/2"	165.94
WD-75-A	8186016	28,454.00	75	150	4"	18-1/2"	5-1/2"	36"	24"	24"	N/A

WD-LA Series

Low Rough-In Semi-Automatic Draw-Off Grease Interceptor





Interceptor Model Number	EDP#	List Price A.R.E.	Flow Rate GPM	Grease Capacity Lbs.	A Inlet & Outlet	B Base to Center	C Top to Center	D Length	E Width	F Height	Weight Lbs.
WD-20-LA	8186042	\$20,310.00	20	40	3"	7-3/4"	4"	35"	23"	12"	67.10
WD-25-LA	8188164	21,745.00	25	50	3"	7-1/2"	4-1/2"	38"	28"	12"	N/A
WD-35-LA	8186006	28,628.00	35	70	4"	7"	4-1/2"	41"	33"	12"	98.70

Options for WD-A, WD-LA, WD-AH, WD-H Series:

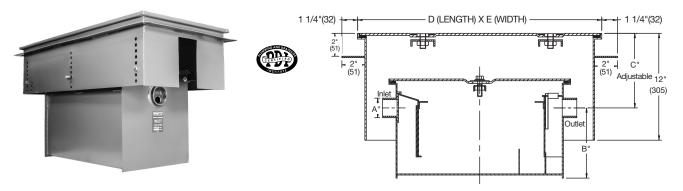
Suffix	Description	List Price
-0	Inlet & Outlet other than Standared	\$854.00
-SS	All Stainless Steel	P.0.A.



F

WD-H

Grease Interceptor with Access Housing




Interceptor Model Number	EDP#	List Price A.R.E.	Flow Rate GPM	Grease Capacity	A Inlet & Outlet	Base Min	B to Center Max.	Top to Min.	C Center Max.	D Length	E Width	F Height
WD-7-H	8187953	\$12,304.00	7	14	2"	V	5-1/2"	5-1/4"	13-1/4"	35"	18-1/2"	12"
WD-10-H	8188389	13,383.00	10	20	2"	Α	5-1/2"	5-1/4"	13-1/4"	39"	19-1/2"	12"
WD-15-H	8187586	16,388.00	15	30	2"	R	5-1/2"	5-1/4"	13-1/4"	39"	20-1/2"	12"
WD-20-H	8185840	18,620.00	20	40	3"	I	5-1/2"	5-1/4"	13-1/4"	41"	21-1/2"	12"
WD-25-H	8185816	19,986.00	25	50	3"	Α	4-1/2"	6-1/4"	14-1/4"	43"	22"	12"
WD-35-H	8186158	22,818.00	35	70	3"	В	4"	6-3/4"	14-3/4"	47"	23-1/2"	12"
WD-50-H	8185902	31,574.00	50	100	4"	L	3-1/2"	7-1/4"	15-1/4"	49"	27-1/2"	12"
WD-75-H	8188724	40,660.00	75	150	4"	E	3-1/2"	7-3/4"	15-3/4"	53"	29-1/2"	12"

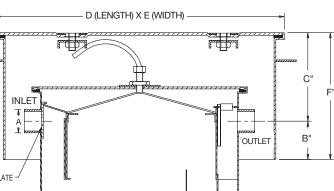
(Housing dimensions only; for Interceptor only dimensions, see WD-A Series)

WD-AH Series

Semi-Automatic Draw-Off Grease Interceptor with Access Housing







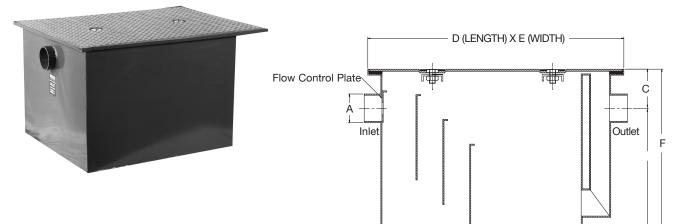
Interceptor Model	EDP#	List Price	Flow Rate	Grease Capacity	A Inlet &	Rase	B to Center	Top to	C Center	D	E	F
Number		A.R.E.	GPM	Lbs.	Outlet	Min	Max.	Min.	Max.	Length	Width	Height
WD-7-AH	8186150	\$19,609.00	7	14	2"	V	5-1/2"	5-1/4"	13-1/4"	35"	18-1/2"	12"
WD-10-AH	8186167	23,002.00	10	20	2"	А	5-1/2"	5-1/4"	13-1/4"	39"	19-1/2"	12"
WD-15-AH	8186613	24,975.00	15	30	2"	R	5-1/2"	5-1/4"	13-1/4"	39"	20-1/2"	12"
WD-20-AH	8186017	29,070.00	20	40	3"	I	5-1/2"	5-1/4"	13-1/4"	41"	21-1/2"	12"
WD-25-AH	8186040	32,095.00	25	50	3"	Α	4-1/2"	6-1/4"	14-1/4"	43"	22"	12"
WD-35-AH	8185887	33,431.00	35	70	3"	В	4"	6-3/4"	14-3/4"	47"	23-1/2"	12"
WD-50-AH	8185851	36,514.00	50	100	4"	L	3-1/2"	7-1/4"	15-1/4"	49"	27-1/2"	12"
WD-75-AH	8186085	43,756.00	75	150	4"	E	3-1/2"	7-3/4"	15-3/4"	53"	29-1/2"	12"
Housing d	imensions	only; for In	tercep	tor only o	dimensio	ons, se	e WD-A	Series)				



[®] Consult factory for all pricing and applications outside of listed parameters.

GI-K SERIES Large Capacity Grease Interceptor

Interceptor Model Number	EDP#	List Price	-HD 10,000 lbs. (Traffic Cover)* Add	Flow Rate GPM	Grease Capacity Lbs.	A Inlet & Outlet	B Base to Center	C Top to Center	D Length	E Width	F Height	Weight Lbs.
GI-75-K	8142012	\$33,550.00	\$10,660.00	75	150	4"	18-1/2"	4-1/2"	39-3/4"	30-3/4"	23"	264.55
GI-100-K	8141970	37,750.00	14,670.00	100	200	4"	28-1/2"	4-1/2"	39-3/4"	30-3/4"	33"	317.46
GI-150-K	8141976	41,930.00	18,832.00	150	300	4"	38-1/2"	4-1/2"	39-3./4"	30-3/4"	43"	401.24
GI-200-K	8141981	44,396.00	21,480.00	200	400	4"	36-1/2"	6-1/2"	52"	34"	43"	493.83
GI-250-K	8185196	70,794.00	29,650.00	250	500	4"	39-1/2"	6-1/2"	52"	34"	46"	639.33
GI-300-K	8185587	83,259.00	37,980.00	300	600	6"	38"	10"	76"	48"	48"	848.77
GI-400-K	8186246	101,874.00	51,575.00	400	800	6"	42"	10"	83"	55"	52"	959.00
GI-500-K	8185903	120,853.00	69,455.00	500	1000	6"	53"	10"	91"	60"	63"	1289.69



*-HD Option Requires Minimum 3" Extension

Optio	Options for GI-K Series:											
Suffix	Description	List Price	Suffix	Description	List Price							
AL B E -FC	Aluminum Cover Sediment Bucket Extension Up to 12" Extension Over 12", add per inch Flange & Clamp Device (on extension only)	\$10,985.00 4,654.00 7,400.00 632.50 5,921.00	-0 -SS -THD	Inlet & Outlet Other Than Standard Size All Stainless Steel Threaded Connections	\$854.00 P.O.A. No Add							



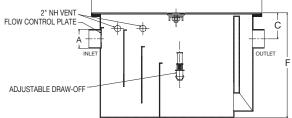
Oil Interceptors

OI & OI-K Series **Oil Interceptors**

Interceptor Model Number	EDP#	Flow Rate GPM	List Price	-HD 10,000 (Traffic Cover)* Add
0I-10	8143676	10	\$6,814.00	\$7,236.00
0I-15	8143678	15	9,345.00	7,783.00
01-20	8143680	20	9,909.00	8,240.00
01-25	8143681	25	12,266.00	8,700.00
01-35	8141999	35	14,913.00	9,618.00
01-50	8143684	50	22,217.00	10,073.00

OI Series





OI Series		Dimensional Data								
Interceptor Model Number	Flow Rate GPM	A	C	D Length	E Width	F Height	G	H	J	К
0I-10	10	3"	4"	22-1/4"	16-3/4"	11-1/2"	3-1/2"	11-1/2"	5"	4"
0I-15	15	3"	4"	22-1/4"	16-3/4"	14-1/2"	5-1/2"	11-1/2"	5"	4"
01-20	20	3"	4"	27-1/4"	19-1/4"	16-1/2"	6-1/2"	14-1/4"	6"	5"
01-25	25	3"	4"	27-1/4"	19-1/4"	18-1/4"	9-1/2"	14-1/4"	6"	5"
01-35	35	4"	4"	33-3/4"	20-3/4"	18"	9-1/2"	18-1/2"	7"	6"
01-50	50	4"	4"	33-3/4"	20-3/4"	21-1/2"	13"	18-1/2"	7"	6"

Options for OI Series:

Suffix	Description	List Price	Suffix	Description	List Price
B E	Sediment Bucket Extension Up to 12"	\$2,561.00 5,550.00	-0 -SS	Inlet & Outlet Other Than Standard Size All Stainless Steel	\$854.00 P.O.A.
-FC	Extension Over 12", add per inch Flange & Clamp Device	391.50 1,958.00	-THD	Threaded Connections	No Add

OI-K Series Dimensional Data

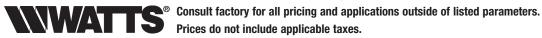
Interceptor Model Number	EDP#	Flow Rate GPM	List Price	-HD 10,000 (Traffic Cover)* Add	OI-K Series
0I-75-K	8143685	75	\$34,738.00	\$10,634.00	
0I-100-K	8143677	100	46,608.00	14,633.00	
0I-150-K	8185201	150	54,597.00	18,794.00	
0І-200-К	8185203	200	65,890.00	21,433.00	
0I-250-K	8185180	250	76,309.00	29,583.00	
0I-300-K	8186165	300	86,401.00	37,979.00	ADJUSTABLE DRAW-OFF
0I-400-K	8186735	400	114,254.00	51,574.00	
0I-500-K	8186543	500	144,111.00	63,012.00	

Interceptor Model Number	Flow Rate GPM	A	C	D Length	E Width	F Height	G	Н	J	К
0I-75-K	75	4"	4-1/2"	39-3/4"	30-3/4"	23"	9 1/2"(241)	21-3/4"	8"	7"
0I-100-K	100	4"	4-1/2"	39-3/4"	30-3/4"	33"	19 1/2"(495)	21-3/4"	8"	7"
0I-150-K	150	4"	4-1/2"	39-3/4"	30-3/4"	43"	29 1/2"(749)	21-3/4"	8"	7"
0I-200-K	200	4"	6-1/2"	52"	34"	43"	18 1/2"(470)	41"	8"	7"
0І-250-К	250	4"	6-1/2"	52"	34"	46"	30 1/2"(775)	45"	8"	7"
0І-300-К	300	6"	10"	76"	48"	48"	28"(711)	48"	12"	10"
0І-400-К	400	6"	10"	83"	55"	52"	32"(813)	52"	12"	10"
0І-500-К	500	6"	10"	91"	60"	63"	43"(1092)	63"	12"	10"

*-HD Option Requires Minimum 3" Extension

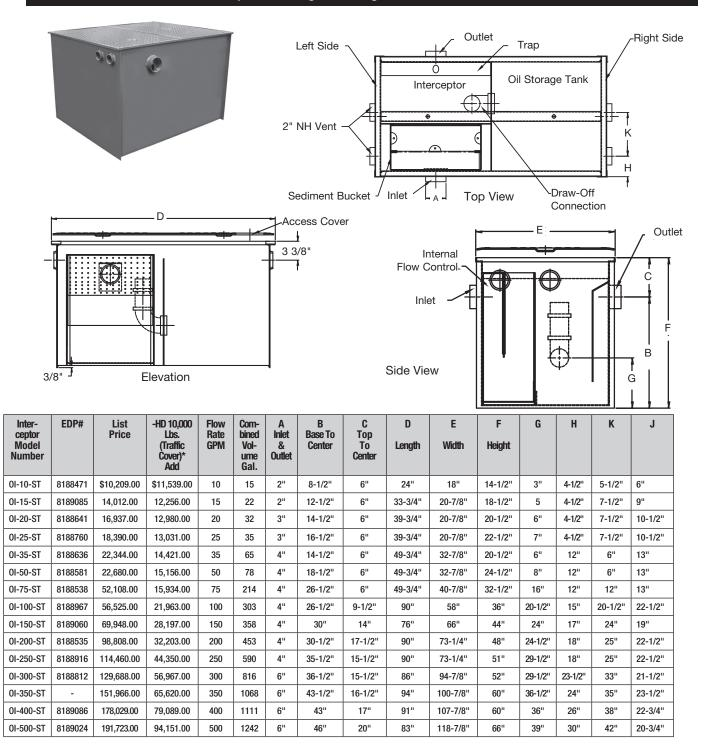
Options for OI-K Series:

Suffix	Description	List Price	Suffix	Description	List Price
В	Sediment Bucket	\$4,654.00	-0	Inlet & Outlet Other Than Standard Size	\$854.00
E	Extension Up to 12"	7,400.00	-SS	All Stainless Steel	P.0.A.
	Extension Over 12 th , add per inch	632.50	-THD	Threaded Connections	No Add
FC	Flange & Clamp Device	5,921.00			



Oil Interceptors

OI-ST Series Oil Interceptor w/Integral Storage Tank



*-HD Option Requires Minimum 3" Extension

Optio	ns for OI-ST Series:				
Suffix	Description	List Price	Suffix	Description	List Price
E E FC	Extension Up to 12" Extension over 12", add per inch Flange & Clamp Device	\$9,209.00 632.50 5,921.00	-0 -SS -THD	Inlet & Outlet Other Than Standard Size All Stainless Steel Threaded Connections	\$854.00 P.O.A. No Add



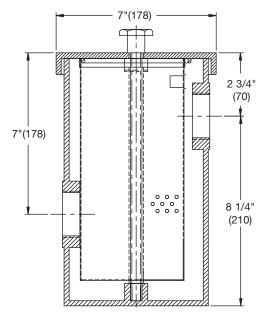
Hair, Sediment & Solids Interceptors

SI-742

Hair, Plaster, & Sediment Interceptor

Model Number	EDP#	Description	List Price
SI-742	8135382	cast aluminum	\$1,730.00
SI-742-SS	8145690	stainless steel	8,684.00





Opti	ons for SI-742 Series:	
Suffix	Description	List Pr
-X	Cover for Recessed Installation	\$667



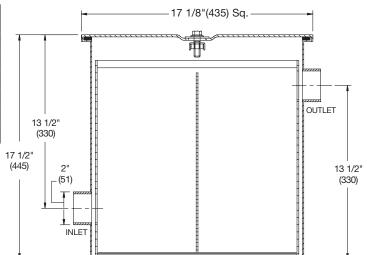


Large Capacity Sediment Interceptor

Model Number	EDP#	Outlet	Description	List Price
SI-742-L	8187634	2"	Epoxy Coated Steel	\$6,043.00
SI-743-L	8145692	3"	Epoxy Coated Steel	6,897.00
SI-744-L	8185845	4"	Epoxy Coated Steel	6,897.00
SI-742-L-SS	8151783	2"	Stainless Steel	11,081.00
SI-743-L-SS	8185458	3"	Stainless Steel	11,931.00
SI-744-L-SS	8190282	4"	Stainless Steel	11,931.00



Options for SI-740-L:					
Suffix	Description	List Price			
-E	Extension Up To 12"	\$5,550.00			
	Each Additional Inch	391.50			





Consult factory for all pricing and applications outside of listed parameters.
 Prices do not include applicable taxes.

®

Hair, Sediment & Solids Interceptors

SI-750	0 & SI-7	50-TO Hair Interce	ptor	
Model Number	EDP#	Description	List Price	+
SI-750	8135385	Cast Iron, Side Outlet	\$1,151.00	
SI-750-T0	8145708	Chrome Plated, Top Outlet	4,206.00	
Cas	st Iron Chr	ome Plated		$\begin{array}{c} 7^{"} \\ (178) \\ -3 1/2"(89) \end{array}$

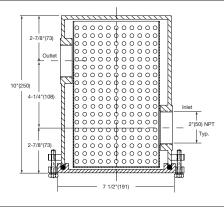
SI-762

Bottom Access Hair, Plaster, & Sediment Intercetor

Model Number	EDP#	Description	Weight Lbs.	List Price
SI-762	8186577	Epoxy Coated Steel	22	\$1,730.00



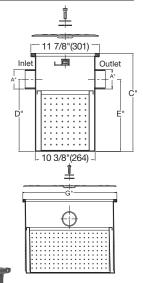




SI-770

Solids Interceptor

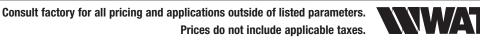
Interceptor Model	EDP#	List Price	Inlet/ Outlet	Flow Rate	Solids Cap.				Wt. Lbs.
Number		THEC	Size	GPM	Cubic Ft.	C	D/E	G	L03.
SI-770-100	8188175	\$3,408.00	2	4	0.20	10"	7-1/4"	11-3/4"	13.87
SI-770-200	8188611	3,467.00	2	7	0.29	11-1/8"	8-1/8"	13-3/4"	16.75
SI-770-300	8188329	3,590.00	2	10	0.33	11-3/4"	8-1/4	15-7/8"	18.98
SI-770-400	8157664	3,842.00	3	15	0.38	13-3/8"	9-3/8"	18-5/8"	23.89
SI-770-500	8188612	4,069.00	3	20	0.66	15"	11-3/4"	19-1/8"	26.34
SI-770-600	8188613	4,391.00	3	25	0.79	17"	12-1/2"	21-3/4"	32.19
SI-770-700	8188614	4,658.00	3	35	1.17	18-3/4"	14-1/4"	24-3/8"	36.59
SI-770-800	8188350	4,995.00	4	50	1.35	21-1/8"	16"	24-3/8"	39.89
SI-770-900	8188658	5,400.00	4	75	1.61	22-3/4"	18-1/2"	24-3/8"	39.00
SI-770-1000	8188659	16,727.00	4	100	1.80	27"	23"	24-3/8"	42.00



IS[®]

Optio	Options for SI-770						
Suffix	Description	List Price					
-E	Extension Up to 12" Extension Over 12", add per inch	\$5,550.00 391.50					
-0 -SS -THD	Inlet & Outlet Other Than Standard Size All Stainless Steel Threaded Connections	854.00 P.O.A. No Add					

PC B

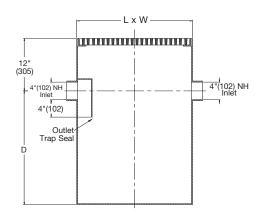




Lint & Sand Interceptors

ST Series Sand Trap

Interceptor Model Number	EDP#	List Price	Flow Rate	Inlet & Outlet	L Length	W Width	D	Capa- city Gal.	No. of Grates
ST-20	8188646	\$16,798.00	20	4"	24"	24"	26"	60	1
ST-50	8188674	28,492.00	50	4"	48"	24"	26"	120	2
ST-150	8189182	86,094.00	150	4"	48"	48"	38"	360	4
ST-250	8189183	89,597.00	250	6"	72"	48"	39	540	6
ST-500	8189184	110,236.00	500	6"	120"	48"	51"	1200	10







Optio	ns for ST Series:				
Suffix	Description	List Price	Suffix	Description	List Price
-E	Extension Up to 12" Each Additional Inch	\$9,247.00 632.50	-THD -Q	Threaded Connections Special (Describe)	No Add P.O.A.
-0 -ST	Inlet & Outlet Non-Standard Solid Checker Plate Cover	854.00 2,057.00		. (

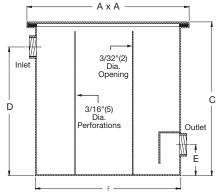
LI-800

Lint Interceptor

Model Number	EDP#	List Price	Size/No. of Machines	Inlet / Outlet Size	Flow Rate GPM	Approx. Weight/ Lbs.	A	C	D	E	F
LI-803	8185896	\$13,439.00	3	2"	30	93	17"	16-1/2"	13-1/2"	3-1/4"	15-1/4"
LI-807	8145748	15,638.00	7	3"	70	155	25"	20"	16-1/2"	3-1/4"	23-1/4"
LI-810	8145747	18,398.00	10	4"	100	271	33"	28"	20-1/8"	4"	31-1/4"
LI-820	8150855	22,339.00	20	4"	200	404	40	35"	27-1/8"	4"	38-1/4"
LI-830	8145749	25,875.00	30	6"	300	654	45"	40"	28-1/8"	5"	43-1/4"
LI-840	8185181	29,510.00	40	6"	400	723	48"	43"	31-1/8"	5"	46-1/4"
LI-850	8185210	33,126.00	50	6"	500	911	52"	47"	35-1/8"	5#	50-1/4"



Options for LI-800					
Suffix	Description	List Price			
-E	Extension Up to 12"	\$3,154.00			
	Each Additional Inch	391.50			
-HD	10,000 Traffic Cover*	P.0.A.			
-0	Inlet & Outlet other than Standard	854.00			
-SS	All Stainless Steel	P.0.A.			



[®] Consult factory for all pricing and applications outside of listed parameters.

®

Lint & Sand Interceptors

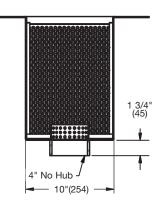
LI-LT Series

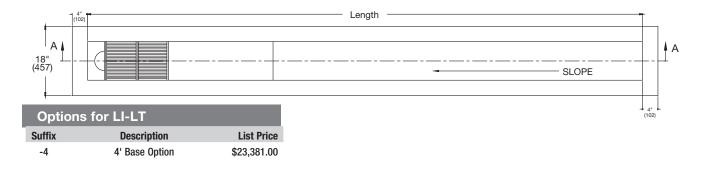
Stainless Steel Lint Trough

Model Number	EDP #	Length	List Price
LI-12-LT	8189161	12'	\$37,791.00
LI-8-LT	8189776	8'	30,586.00
LI-4-LT	8189401	4'	23,381.00

Note: Custom lengths available at \$5,836.00 per foot. (Call for Availability)



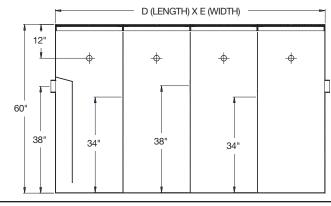




SA-Series

Heavy Duty Sand & Sediment Interceptor

Model Number	EDP#	GPM	Wt., Lbs.	Cu. Ft.	Length	Width	Height	List Price	-HD 10,000 (Add) (Traffic Cover)
SA-310	8186454	300	1600	43	60"	36"	60"	\$49,922.00	\$10,015.00
SA-410	8187188	400	1750	54	72"	36"	60"	76,883.00	13,164.00
SA-510	8154227	500	2100	72	96"	36"	60"	107,871.00	19,173.00
SA-610	8153021	600	2500	81	108"	36"	60"	110,393.00	21,660.00
SA-710	8187789	700	2700	90	120"	36"	60"	114,994.00	23,888.00
SA-810	8190286	800	3000	108	144"	36"	60"	118,503.00	24,759.00
SA-1010	-	1000	3640	135	180"	36"	60"	141,059.00	26,488.00



*-HD Option Requires Minimum 4" Extension

Opti	Options for SA-Series					
Suffix	Description	List Price				
-E	Extension Up to 12"	\$9,209.00				
	Each Additiona Inch	632.50				
-FC	Flange & Clamp Device	5,921.00				
-0	Inlet & Outlet other than Standard	854.00				



Table Of Contents

- Pictorial Index
- Product Recommendations
- Cleanout Selection Factors Materials Pipe Connections Load Ratings Design Considerations Commonly Specified Options Typical Installations





Pictorial Index





Pictorial Index



EXAMPLE 1 Consult factory for all pricing and applications outside of listed parameters. Prices do not include applicable taxes. Prices do not include applicable taxes.

Pictorial Index



CO-1200-S HD Square SS Top



Recommendations

Application **Product** Basement areas CO-200-RX-4, CO-390-E Clinical & surgical areas CO-1200-R-28, CO-1200-S-28 Floor access covers CO-300-R, CO-300-S, CO-410 Food preparation areas CO-1200-R, CO-1200-S Garage and service bays CO-260, CO-270 Industrial and warehouse areas CO-200-RX, CO-200-RX-4, CO-200-SX, CO-200-SX-4 Interior carpeted areas CO-200-RC, CO-200-CF Interior finished areas CO-200-R, CO-200-S Maintenance & boiler rooms CO-200-RX-4, CO-380 Outdoor parking areas CO-300-MF Outdoor walkways CO-200-RX, CO-200-SX Rubberized poured flooring СО-200-Н Rubberized sheet flooring CO-200-RFC7 Sanitary manufacturing areas CO-1200-RX-28, CO-1200-SX-28 Stack bases CO-460, CO-460-RD CO-200-RX-4, CO-390-E

CO-1200-SX

Stairwells Terrazzo floors (recessed cover) Tile floors (recessed cover) Wall access covers Wall stubouts

CO-440-RD, CO-450-RD, CO-590-RD

Prices do not include applicable taxes.

CO-480-RD

Consult factory for all pricing and applications outside of listed parameters.

CO-200-U, CO-200-US

CO-200-T, CO-200-TS



Cleanout Selection Factors

Materials

Cast iron epoxy coated*

Industrial grade cast iron, finished with Watts gray acid resistant epoxy coating.

NOTE: Watts Drainage standard epoxy coating is designed for interim protection of iron components during processing, shipping, and construction. It is not intended to protect surfaces subject to traffic, or environmental conditions. Exposed iron surfaces should be expected to show surface oxidation (rusting) after a short period of time.

Nickel bronze

Nickel bronze alloy is homogenous, highly resistant to wear, and will not be discolored by weather or traffic. Appearance is silvery, and compliments most interior and exterior finishes.

Stainless steel

In accordance with ASTM A-351-Grade CF8 (Type 304) standard specification. Highly durable and resistant to corrosion.

Ductile iron epoxy coated*

Superior impact resistance and durability compared to standard cast iron. Watts supplies ductile iron drain grates standard, finished with gray acid resistant epoxy coating. PVC or ABS

Most floor and area drains can be specified with optional PVC (-60) or ABS (-61) plastic bodies for direct sch. 40 solvent weld connection.

Pipe Connections

No hub (standard)

Butt connection using a no hub or neoprene coupling. Suitable for cast iron, plastic, and most other piping applications.

Push-on (-P)

ASTM C-564 gasket connection, with pipe stop. Suitable for no hub or service weight cast iron, sch. 40 plastic, and steel pipe. Not recommended for above grade.

Inside caulk (-X)

Used for lead and oakum joints, pipe is inserted through a caulk ring on the drain outlet.

PVC (-60) or ABS (-61) socket

For direct solvent weld connection to sch. 40 plastic pipe.

Threaded (-THD)

Female threaded outlet for connection to IPS threaded pipe.

Load Ratings

Load ratings are based upon maximum anticipated traffic, in accordance with American National Standards AMSE A112.21.1M. See specification pages for specific load rating data.

Light Duty (LD) - Safe live load under 2000 obs. Medium Duty (MD) - Safe live load 2000-4999 lbs. Heavy Duty (HD) - Safe live load 5000-7499 lbs. Extra Heavy Duty (XHD) - Safe live load 7500-10,000 lbs. Special Duty (SD) - Safe live load over 10,000 lbs.

Design Considerations

Cleanout Plugs

Straight thread ANSI gasketed brass plugs are standard in all metal cleanouts. PVC/ABS cleanouts are supplied with a two-piece gasket seal poly plug. All Watts cleanout plugs are gastight, water tight, removable, and hold test.

Finished/Unfinished Areas

Finished area top specifications should be nickel bronze, or optional stainless steel. Ductile iron is typically used in unfinished areas, where appearance is not a primary concern.

Fixed/Adjustable Tops

Adjustable top drains enable vertical adjustment of the top assembly, to more easily match the finished floor level.

Commonly Specified Options

-6 Vandal Proof

Grate secured with Allen Head screws. Security screws (Torx & Pin, Allen and Pin) may be specified for high security applications.

-13 Galvanized

Standard zinc galvanizing, commonly specified above grade in highly corrosive coastal environments or industrial areas.

-C Membrane Clamp

Specified in floors with a waterproofing membrane, generally in above grade applications.

-CF Carpet Clamping Flange

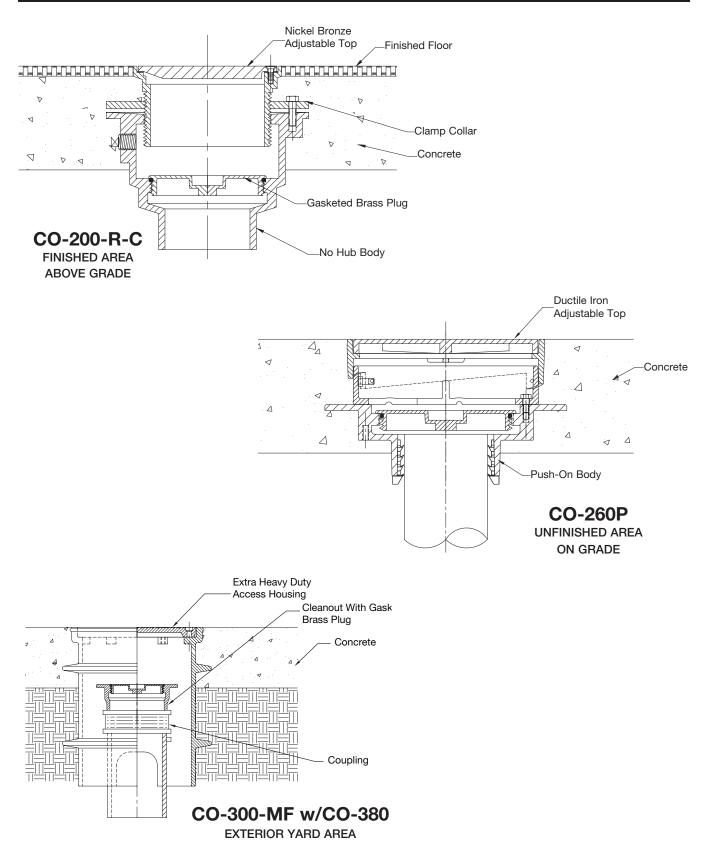
For CO-200-R, securely clamps carpeting to the cleanout cover.

-US Buy American Compliant

Product will be supplied with minimum 51% domestic content, in compliance with FAR 52.225-9 Buy American Act.

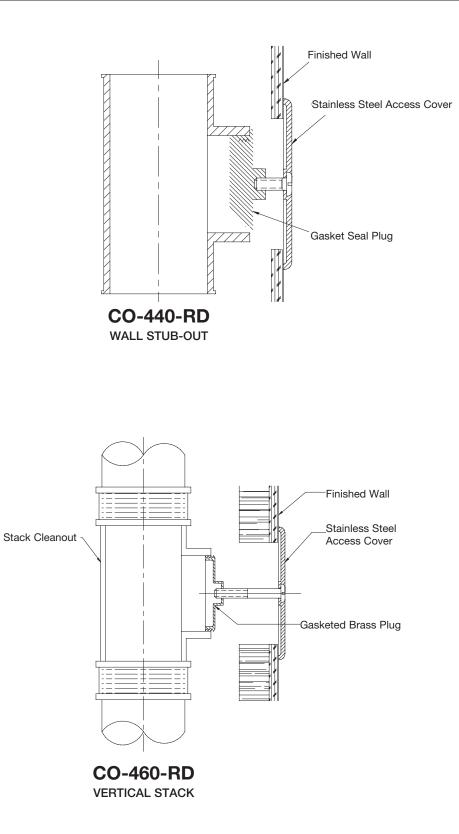


Typical Installations





Typical Installations

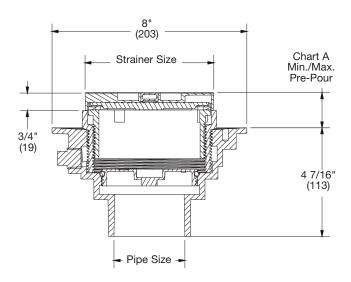




CO-190-PR

Prontol[®] Cast Iron Floor Cleanout with Integrated Level

Model Number	Wt., Lbs.	Pipe Size	Cover Size	Cover	List Price
CO-192-PR5	14	2"(51)	5"(127)	nickel bronze	\$1,296.00
CO-192-PR6	16	2"(51)	6''(152)	nickel bronze	1,332.00
CO-193-PR5	14	3"(76)	5"(127)	nickel bronze	1,332.00
CO-193-PR6	16	3"(76)	6"(152)	nickel bronze	1,400.00
CO-194-PR5	14	4"(102)	5"(127)	nickel bronze	1,473.00
CO-194-PR6	16	4"(102)	6"(152)	nickel bronze	1,541.00
CO-192P-PR5	13	2"(51)	5"(127)	nickel bronze	1,296.00
CO-192P-PR6	15	2"(51)	6"(152)	nickel bronze	1,332.00
CO-193P-PR5	13	3"(76)	5"(127)	nickel bronze	1,332.00
CO-193P-PR6	15	3"(76)	6"(152)	nickel bronze	1,400.00
CO-194P-PR5	13	4"(102)	5"(127)	nickel bronze	1,473.00
CO-194P-PR6	15	4"(102)	6"(152)	nickel bronze	1,541.00



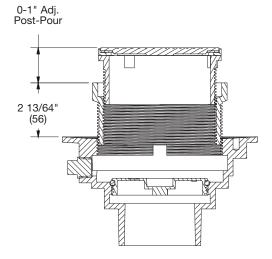


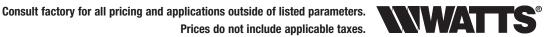
Patent No. USD897503 and Patents Pending

Chart A						
Cover Size	Min.	Max.	Load Rating			
5"(127)	1 7/16"(37)	2 15/16"(75)	MD			
6"(152)	1 7/16"(37)	2 15/16"(75)	LD			

Chart B					
Pipe Size	Std. No Hub	P Push On			
2"(51)	4 7/16"(113)	4 7/8"(124)			
3"(76)	4 7/16"(113)	4 7/8"(124)			
4"(102)	4 7/16"(113)	4 7/8"(124)			

Options	ofor CO-190-PR:	
Suffix	Description	List Price
-C	SS Membrane Clamp	\$292.50

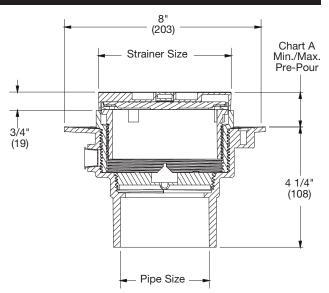




CO-190-PR-60

Prontol® PVC Floor Cleanout with Integrated Level

Model Number	Wt., Lbs.	Pipe Size	Cover Size	Cover	List Price
CO-192-PR5-60	5	2"(51)	5"(127)	nickel bronze	\$876.00
CO-192-PR6-60	6	2"(51)	6"(152)	nickel bronze	909.50
CO-193-PR5-60	5	3"(76)	5"(127)	nickel bronze	910.00
CO-193-PR6-60	6	3"(76)	6"(152)	nickel bronze	980.50
CO-194-PR5-60	5	4"(102)	5"(127)	nickel bronze	1,050.00
CO-194-PR6-60	6	4"(102)	6"(152)	nickel bronze	1,121.00
CO-192N-PR5-60	4	2"(51)	5"(127)	nickel bronze	876.00
CO-192N-PR6-60	5	2"(51)	6"(152)	nickel bronze	909.50
CO-193N-PR5-60	4	3"(76)	5"(127)	nickel bronze	909.50
CO-193N-PR6-60	5	3"(76)	6"(152)	nickel bronze	980.50
CO-194N-PR5-60	4	4"(102)	5"(127)	nickel bronze	1,050.00
CO-194N-PR6-60	5	4"(102)	6"(152)	nickel bronze	1,121.00





Patent No. USD897503 and Patents Pending

Chart A				
Cover Size	Min.	Max.	Load Rating	
5"(127)	1 7/16"(37)	2 15/16"(75)	MD	
6"(152)	1 7/16"(37)	2 15/16"(75)	LD	

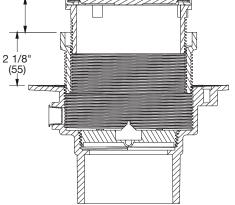
Chart B				
Pipe Size	Std. 60 PVC	No Hub		
2"(51)	4 1/4"(108)	4 3/4"(121)		
3"(76)	4 1/4"(108)	4 3/4"(121)		
4"(102)	4 1/4"(108)	4 3/4"(121)		

Options	s for CO-190-PR-60:	
Suffix	Description	List Price
-C	SS Membrane Clamp	\$292.50



Consult factory for all pricing and applications outside of listed parameters.





Floor Cleanout with Round Top

Model Number	Wt., Lbs.	Pipe Size	Cover	List Price
CO-202-R	11	2"	nickel bronze	\$876.50
CO-203-R	11	3"	nickel bronze	926.00
CO-204-R	11	4"	nickel bronze	1,235.00

CO-200-R



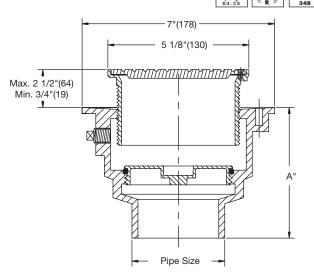
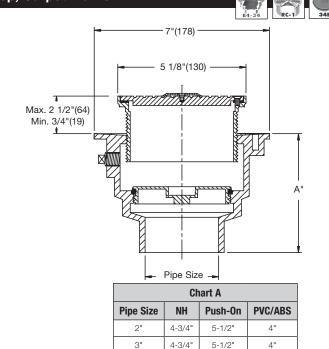


Chart A					
Pipe Size	NH	Push-On	PVC/ABS		
2"	4-3/4"	5-1/2"	4"		
3"	4-3/4"	5-1/2"	4"		
4"	4-3/4"	5-1/2"	4"		

CO-200	200-RC		Floor Cleanout		with Round Top, Carpet Mark	ker
Model Number	Wt., Lbs.	Pipe Size	Cover	List Price	-	
CO-202-RC	11	2"	nickel bronze	\$982.50		ľ
CO-203-RC	11	3"	nickel bronze	1,034.00	4	_
CO-204-RC	11	4"	nickel bronze	1,344.00	Max. 2 1/2"(64)	2





4"

4-3/4"

5-1/2"

Option	s for CO-200:				
Suffix	Description	List Price	Suffix	Description	List Price
None P -X -C -CF	No Hub Outlet Push-On Outlet Inside Caulk Membrane Clamp Carpet Clamping Flange	No Add No Add No Add \$151.00 400.00	-6 -13 -60 -61	Vandal Proof Galvanized Body PVC Body w/Poly Plug ABS Body w/Poly Plug	\$135.50 308.00 No Add No Add



4"

CO-200-RFC7 Floor Cleanout with Surface Membrane Clamp B4-34 RFC7-1 8"(203) Model Wt., List Pipe Cover Number Lbs. Size Price Т CO-202-RFC7 \$2,360.00 13 2" nickel bronze Max. 2 1/2"(64) CO-203-RFC7 13 3" nickel bronze 2,410.00 Min. 7/8"(22) CO-204-RFC7 13 4" nickel bronze 2,721.00 I A' Pipe Size Chart A **Pipe Size** NH **PVC/ABS** Push-On 4-3/4" 5-1/2" 4" 2" 3" 4-3/4" 5-1/2" 4" 4" 4-3/4" 5-1/2" 4" CO-200-RX Floor Cleanout with Heavy Duty Round Top 7"(178) Model Wt., Pipe Cover List 5 1/8"(130) Number Lbs. Size Price CO-202-RX 12 2" nickel bronze \$1,090.00



12

12

3"

4"

nickel bronze

nickel bronze

1,144.00

1,451.00

CO-203-RX

CO-204-RX

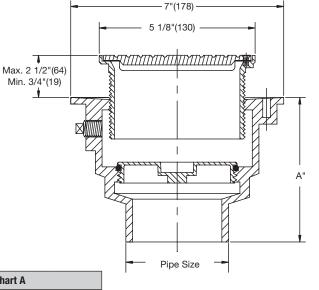


Chart A					
Pipe Size	NH	Push-On	PVC/ABS		
2"	4-3/4"	5-1/2"	4"		
3"	4-3/4"	5-1/2"	4"		
4"	4-3/4"	5-1/2"	4"		

Options for CO-200-RFC7/RX:

Suffix	Description	List Price	Suffix	Description	List Price
None P -X -C	No Hub Outlet Push-On Outlet Inside Caulk Membrane Clamp	No Add No Add No Add \$165.00	-6 -13 -60 -61	Vandal Proof Galvanized Body PVC Body w/Poly Plug ABS Body w/Poly Plug	\$149.50 308.00 No Add No Add



S[®] Consult factory for all pricing and applications outside of listed parameters.

CO-200-RX-4 Floor Cleanout with Ductile Iron Top

Model Number	Wt., Lbs.	Pipe Size	Cover	List Price
CO-202-RX-4	12	2"	ductile iron	\$590.50
CO-203-RX-4	12	3"	ductile iron	683.50
CO-204-RX-4	12	4"	ductile iron	835.50



Options for CO-200-RX-4:				
Suffix	Description	List Price		
-13	All Galvanized	\$342.00		

CO-200-S

Floor Cleanout with Square Top

Model Number	Wt., Lbs.	Pipe Size	Cover	List Price
CO-202-S	11	2"	nickel bronze	\$876.50
CO-203-S	11	3"	nickel bronze	926.00
CO-204-S	11	4"	nickel bronze	1,235.00



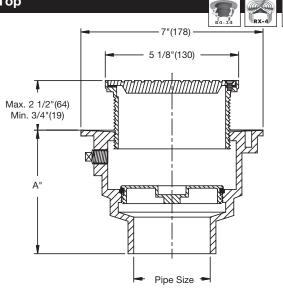
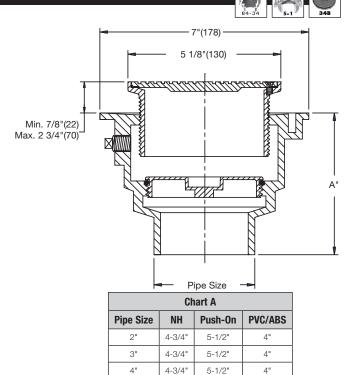


Chart A							
Pipe Size	NH	Push-On	PVC/ABS				
2"	4-3/4"	5-1/2"	4"				
3"	4-3/4"	5-1/2"	4"				
4"	4-3/4"	5-1/2"	4"				



Options	for CO-200-RX-4/S:				
Suffix	Description	List Price	Suffix	Description	List Price
None P -X -C	No Hub Outlet Push-On Outlet Inside Caulk Membrane Clamp	No Add No Add No Add \$151.00	-6 -13 -60 -61	Vandal Proof Galvanized Body PVC Body w/Poly Plug ABS Body w/Poly Plug	\$135.50 308.00 No Add No Add



CO-200-SX

Floor Cleanout with Heavy Duty Square Top



Model Number	Wt., Lbs.	Pipe Size	Cover	List Price
CO-202-SX	12	2"	nickel bronze	\$1,090.00
CO-203-SX	12	3"	nickel bronze	1,144.00
CO-204-SX	12	4"	nickel bronze	1,451.00



Opti	ons for CO-200-SX	
Suffix	Description	List Price
-4	Ductile Iron Top	\$-339.50

7"(178) 5 1/8"(130) Max. 2 1/2"(64) Min. 7/8"(22) Α" Pipe Size

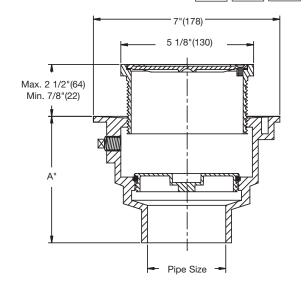
Opti	Options for CO-200-SX				
Suffix	Description	List Price			
-4	Ductile Iron Top	\$-339.50			

CO-200-1	200-T
----------	-------

Floor Cleanout with Round Top, Tile Recess

Model Number	Wt., Lbs.	Pipe Size	Cover	List Price
CO-202-T	11	2"	nickel bronze	\$876.50
CO-203-T	11	3"	nickel bronze	926.00
CO-204-T	11	4"	nickel bronze	1,235.00





Options	for CO-200-SX/T:				
Suffix	Description	List Price	Suffix	Description	List Price
None P -X -C	No Hub Outlet Push-On Outlet Inside Caulk Membrane Clamp	No Add No Add No Add \$151.00	-6 -13 -60 -61	Vandal Proof Galvanized Body PVC Body w/Poly Plug ABS Body w/Poly Plug	\$135.50 308.00 No Add No Add



Consult factory for all pricing and applications outside of listed parameters.

CO-200-TS

Floor Cleanout with Square Top, Tile Recess

Model Number	Wt., Lbs.	Pipe Size	Cover	List Price
CO-202-TS	11	2"	nickel bronze	\$876.50
CO-203-TS	11	3"	nickel bronze	926.00
CO-204-TS	11	4"	nickel bronze	1,235.00



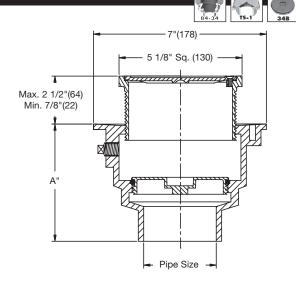
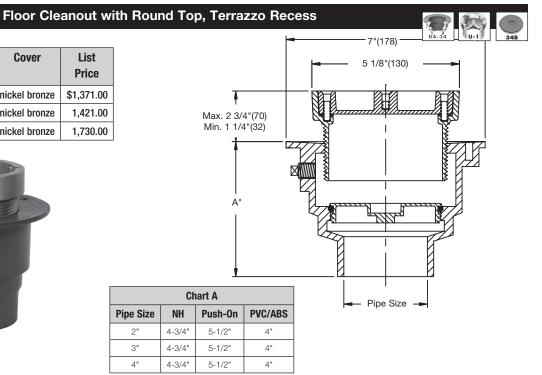


Chart A							
Pipe Size	PVC/ABS						
2"	4-3/4"	5-1/2"	4"				
3"	4-3/4"	5-1/2"	4"				
4"	4-3/4"	5-1/2"	4"				

CO-200-U

Model Number	Wt., Lbs.	Pipe Size	Cover	List Price
CO-202-U	12	2"	nickel bronze	\$1,371.00
CO-203-U	12	3"	nickel bronze	1,421.00
CO-204-U	12	4"	nickel bronze	1,730.00





Options	s for CO-200-TS/U:				
Suffix	Description	List Price	Suffix	Description	List Price
None P -X -C	No Hub Outlet Push-On Outlet Inside Caulk Membrane Clamp	No Add No Add No Add \$151.00	-6 -13 -60 -61	Vandal Proof Galvanized Body PVC Body w/Poly Plug ABS Body w/Poly Plug	\$135.50 308.00 No Add No Add



Pipe Size

2"

3"

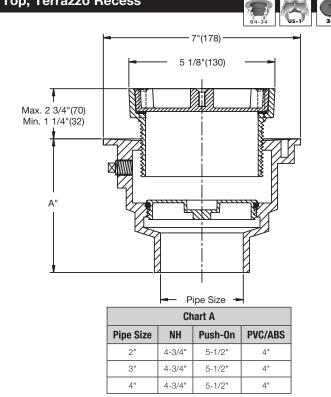
4"

CO-200-US

Floor Cleanout with Square Top, Terrazzo Recess

Model Number	Wt., Lbs.	Pipe Size	Cover	List Price
CO-202-US	12	2"	nickel bronze	\$1,371.00
CO-203-US	12	3"	nickel bronze	1,421.00
CO-204-US	12	4"	nickel bronze	1,730.00





CO-200-H

Floor Cleanout with Elastomeric Flange

Model Number	Wt., Lbs.	Pipe Size	Cover	List Price
СО-202-Н	11	2"	nickel bronze	\$1,929.00
СО-203-Н	11	3"	nickel bronze	1,980.00
СО-204-Н	11	4"	nickel bronze	2,287.00

7//17/111

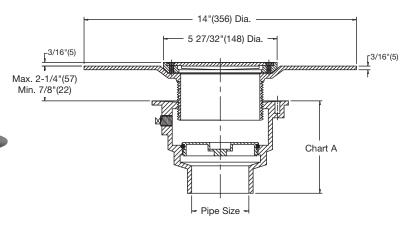


Chart A						
Pipe Size	NH	Push-On	PVC/ABS			
2"	4-3/4"	5-1/2"	4"			
3"	4-3/4"	5-1/2"	4"			
4"	4-3/4"	5-1/2"	4"			

Options for CO-200-US/H:					
Suffix	Description	List Price	Suffix	Description	List Price
None P -X -C	No Hub Outlet Push-On Outlet Inside Caulk Membrane Clamp	No Add No Add No Add \$151.00	-6 -13 -60 -61	Vandal Proof Galvanized Body PVC Body w/Poly Plug ABS Body w/Poly Plug	\$135.50 308.00 No Add No Add



S[®] Consult factory for all pricing and applications outside of listed parameters.

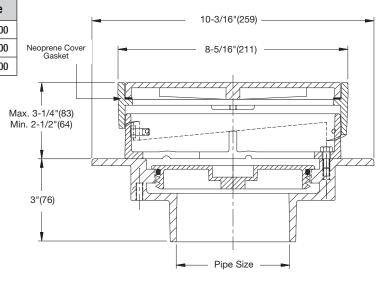
CO-260

Floor Cleanout with 8" Round Adjustable Top

Model Number	Wt., Lbs.	Pipe Size	Cover	List Price
CO-263, 4, 6, 8	20	3, 4, 6, 8"	ductile iron	1,695.00
CO-263, 4, 6, 8-1	20	3, 4, 6, 8"	nickel bronze	2,012.00
CO-263, 4, 6, 8-S-1	20	3, 4, 6, 8"	sq. nickel bronze	2,012.00



Optio	Options for CO-260					
Suffix	Description	List Price				
-None	No Hub Outlet	No Add				
Р	Push-On Outlet	No Add				
-X	Inside Caulik (6" only)	No Add				
-3	Round Stainless Steel	\$826.50				
-6	Vandal Proof	135.50				
-13	All Galvanized	689.50				



CO-270

Floor Cleanout with Fixed Top

Model Number	Wt., Lbs.	Pipe Size	Cover	List Price
CO-272, 3, 4	12	2, 3, 4"	ductile iron	635.50
CO-272, 3, 4-1	12	2, 3, 4"	nickel bronze	900.50



	7"(178)	
Ļ	6 9/16"(166)	— 3/4"(19)
1/2"(13)		
		11
	Pipe Size -	<u>.</u>

Opti	Options for CO-270					
Suffix	Description	List Price				
-None	No Hub Outlet	No Add				
Р	Push-On Outlet	No Add				
-X	Inside Caulik (6" only)	No Add				
-6	Vandal Proof	\$135.50				
-13	All Galvanized	377.00				

Chart A						
Pipe Size	NH	Push-On	PVC/ABS			
2"	4-3/4"	5-1/2"	4"			
3"	4-3/4"	5-1/2"	4"			
4"	4-3/4"	5-1/2"	4"			



Access Housings

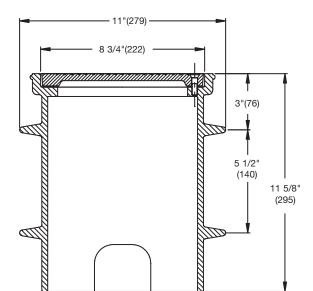
CO-300-MF Extra Heavy Duty Access Housing

Model Number	EDP#	Wt., Lbs.	Cover	List Price
CO-302-MF	8134049	35	ductile iron	\$1,949.00

Note: Use CO-380 cleanout if required.



Options for CO-300-MF						
Suffix	Description	List Price				
-6	Vandal Proof	\$135.50				
-13	All Galvanized	1,085.00				



CO-600-R

Isolation Cleanout

Model Number	Wt., Lbs.	Pipe Cover Size		List Price
CO-602-R	25	2"(51)	nickel bronze	\$2,451.00
CO-603-R	25	3"(76)	nickel bronze	2,451.00
CO-604-R	26	4"(102)	nickel bronze	2,451.00
CO-606-R	28	6"(152)	nickel bronze	2,624.00



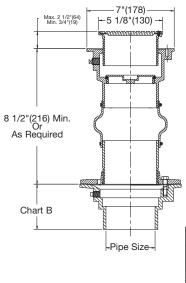


Chart A							
Pipe Size NH Push-On PVC/AB							
2"	4-3/4"	5-1/2"	4"				
3"	4-3/4"	5-1/2"	4"				
4"	4-3/4"	5-1/2"	4"				

Options for CO-600

Suffix	Description	List Price	Suffix	Description	List Price
None P -X	No Hub Outlet Push-On Outlet Inside Caulk	No Add No Add No Add	-6 -13 -60	Vandal Proof Galvanized Body PVC Body w/Poly Plug	\$123.00 559.00 No Add
-C -CF	Membrane Clamp Carpet Clamping Flange	\$151.00 400.00	-61	ABS Body w/Poly Plug	No Add

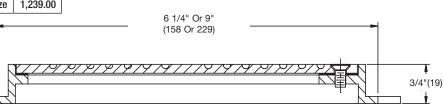


Consult factory for all pricing and applications outside of listed parameters.

Access Covers

CO-300-R Round Serrated Access Cover

Model Number	EDP#	Wt., Lbs.	Pipe Size	Cover	List Price
CO-300-R6	8134055	5	6-1/4"	nickel bronze	\$490.50
CO-300-R9	8100586	10	9"	nickel bronze	1,239.00





Options for CO-300-R Series:					
Suffix	Description	List Price			
-6	Vandal Proof	\$135.50			

CO-300-S

Square Serrated Access Cover

Model Number	EDP#	Wt., Lbs.	Pipe Size	Cover	List Price
CO-300-S7	8134075	5	7"x7"	nickel bronze	\$846.50
CO-300-S8-9	8188398	9	8"x8"	nickel bronze	1,163.00
CO-300-S9	8134081	10	9"x9"	nickel bronze	1,244.00
CO-300-S12	8134067	13	12"x12"	nickel bronze	1,341.00



-	 7", 9" Or 12" Sq. (178, 229, Or 305) ↓
C	

Options for CO-300-S Series:						
Suffix	Description	List Price				
-6	Vandal Proof	\$135.50				



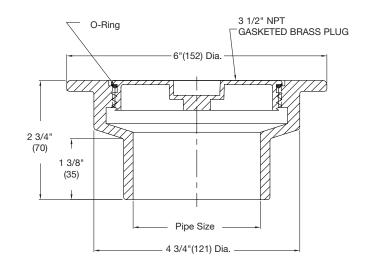
General Purpose Floor Cleanouts

CO-380

Cleanout Ferrule with Brass Plug

Model Number	EDP#	Wt., Lbs.	Pipe Size	List Price
CO-382	8185255	2	2"	\$137.50
CO-383	8185014	4	3"	209.00
CO-384	8185015	5	4"	289.50
CO-386	8185016	8	6"	590.50

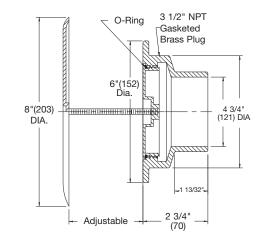




CO-380-RD Wall Cleanout Ferrule with Stainless Steel Cover

Model Number	EDP#	Wt., Lbs.	Pipe Size	Cover Size	List Price
CO-382-RD	8186182	3	2"	8"	\$326.50
CO-383-RD	8186180	5	3"	8"	401.00
CO-384-RD	8186181	6	4"	8"	482.00
CO-386-RD	8186183	9	6"	8"	1,069.00







General Purpose Floor Cleanouts

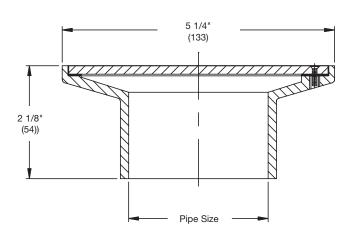
CO-390-E General Purpose Floor Cleanout

Model Number	EDP#	Wt., Lbs.	Pipe Size	Cover	List Price
CO-392, 3, 4-E	8133715	4	2, 3, 4"	ductile iron	\$300.00
CO-392, 3, 4-E-1	8133713	4	2, 3, 4"	nickel bronze	397.00



Options for CO-390-E:					
Suffix	Description	List Price			
-6	Vandal Proof	\$135.50			
-60	PVC Body w/Socket Outlet	No Add			
-61	ABS Body w/Socket Outlet	No Add			

CO-410

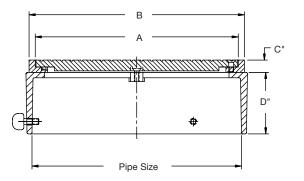


Floor Access Housing

Model Number	EDP#	Wt., Lbs.	Pipe Size	Cover	List Price
CO-413, 4	8152171	5	3, 4"	ductile iron	\$594.00
CO-413, 4-1	8152170	5	3, 4"	nickel bronze	782.50
CO-416	8152175	9	6"	ductile iron	815.00
CO-416-1	8152174	9	6"	nickel bronze	1,044.00



Options for CO-410:				
Suffix	Description	List Price		
-6	Vandal Proof	\$135.50		



Dimensions in Inches						
Model Number	Pipe Size	A	В	C	D	
CO-413	3	5	5-1/4	3/8	2-5/8	
CO-414	4	7	7-1/4	1/2	2-3/4	
CO-416	6	8-3/4	9	1/2	3	

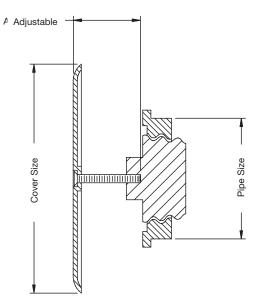


Wall Cleanouts

CO-440-RD Series Poly Wall Cleanout with Stainless Steel Cover

Model Number	EDP#	Wt., Lbs.	Pipe Size	Cover Size	List Price
CO-441.5-RD	8185247	2	1-1/2"	5"	\$259.50
CO-442-RD	8185248	2	2"	5"	273.00
CO-443-RD	8185249	2	3"	7"	334.00
CO-444-RD	8185262	2	4"	7"	441.00





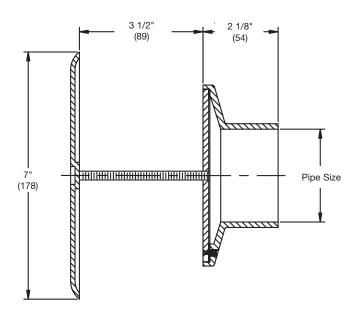
CO-450-RD

Line Cleanout with Stainless Steel Cover

Model Number	EDP#	Wt., Lbs.	Pipe Size	List Price
CO-452-RD	8185219	5	2"	\$334.00
CO-453-RD	8185220	5	3"	411.50
CO-454-RD	8185221	5	4"	485.50



Opti	ons for CO-450-RD	
Suffix	Description	List Price
-60	PVC Body w/Socket Outlet	No Add
-61	ABS Body w/Socket Outlet	No Add



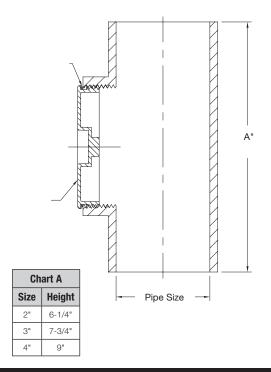
Wall Cleanouts

CO-460

Stack Cleanout with Brass Plug

Model Number	EDP#	Wt., Lbs.	Pipe Size	List Price
CO-462	8134183	8	2"	\$320.50
CO-463	8134190	15	3"	399.00
CO-464	8134196	17	4"	619.00





CO-460-RD

Stack Cleanout with Brass Plug & Stainless Steel Cover

Model Number	EDP#	Wt., Lbs.	Pipe Size	Cover	List Price
CO-462-RD	8185222	9	2"	stainless steel	\$511.00
CO-463-RD	8134193	16	3"	stainless steel	585.50
CO-464-RD	8134199	18	4"	stainless steel	857.00

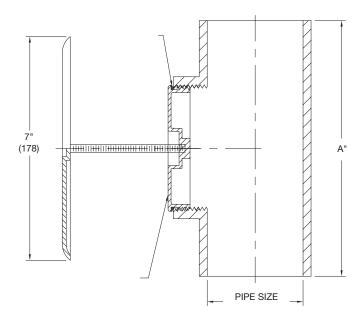





Chart A				
Size	Height			
2"	6-1/4"			
3"	7-3/4"			
4" 9"				



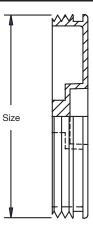
Wall Cleanouts



C	0	-09	U

Model Number	EDP#	Wt., Lbs.	Size	List Price
CO-591.5	8185019	1/2	1-1/2"	\$65.25
CO-592	8134262	3/4	2"	77.00
CO-593	8134269	1	3"	137.50
CO-594	8134279	1-1/2	4"	236.00
CO-595	8134284	1-1/2	5"	365.00
CO-596	8185020	3	6"	490.50



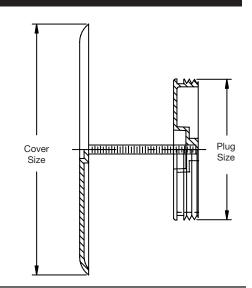


CO-590-RD

Wall Cleanout with Brass Plug, Stainless Steel Cover

Model Number	EDP#	Wt., Lbs.	Pipe Size	Cover Size	List Price
CO-591.5-RD	8185225	1	1-1/2"	5"	\$259.50
CO-592-RD	8134264	1-1/4	2"	5"	265.00
CO-593-RD	8134270	1-1/2	3"	7"	326.50
CO-594-RD	8134280	2	4"	7"	431.50
CO-595-RD	8185229	2	5"	8"	601.50
CO-596-Rd	8185230	3-1/2	6"	8"	926.00







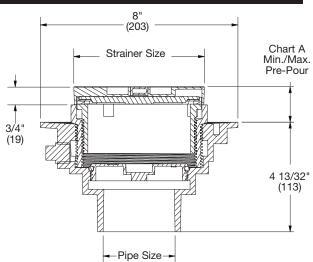
Consult factory for all pricing and applications outside of listed parameters. Prices do not include applicable toward Prices do not include applicable taxes.

Stainless Steel Top Floor Cleanouts

CO-1190-PR

Pronto!® Cast Iron Adjustable Cleanout with Integrated Level

Model Number	Wt., Lbs.	Pipe Size	Cover Size	Cover	List Price
CO-1192-PR5	14	2"(51)	5"(127)	stainless steel	\$1,578.00
CO-1192-PR6	16	2"(51)	6''(152)	stainless steel	1,611.00
CO-1193-PR5	14	3"(76)	5"(127)	stainless steel	1,611.00
CO-1193-PR6	16	3"(76)	6''(152)	stainless steel	1,682.00
CO-1194-PR5	14	4"(102)	5"(127)	stainless steel	1,752.00
CO-1194-PR6	16	4"(102)	6"(152)	stainless steel	1,682.00
CO-1192P-PR5	13	2"(51)	5"(127)	stainless steel	1,578.00
CO-1192P-PR6	15	2"(51)	6"(152)	stainless steel	1,611.00
CO-1193P-PR5	13	3"(76)	5"(127)	stainles steel	1,611.00
CO-1193P-PR6	15	3"(76)	6"(152)	stainless steel	1,611.00
CO-1194P-PR5	13	4"(102)	5"(127)	stainless steel	1,752.00
CO-1194P-PR6	15	4"(102)	6"(152)	stainless steel	1,819.00



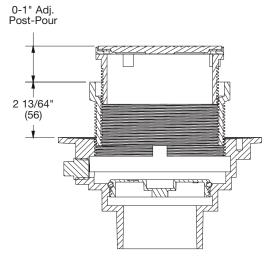


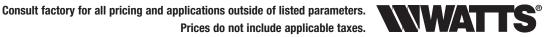
Patent No. USD897503 and Patents Pending

Chart A				
Cover Size	Min.	Max.	Load Rating	
5"(127)	1 7/16"(37)	2 15/16"(75)	MD	
6"(152)	1 7/16"(37)	2 15/16"(75)	LD	

Chart B			
Pipe Size	Std. No Hub	P Push On	
2"(51)	4 7/16"(113)	4 7/8"(124)	
3"(76)	4 7/16"(113)	4 7/8"(124)	
4"(102)	4 7/16"(113)	4 7/8"(124)	

Options	for CO-1190-PR:	
Suffix	Description	List Price
-C	SS Membrane Clamp	\$327.50





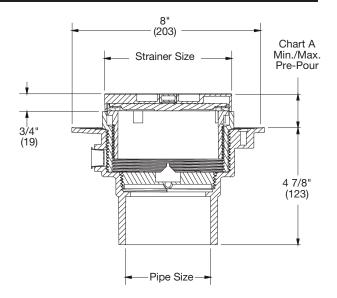
Stainless Steel Top Floor Cleanouts

CO-1190-PR-60

Prontol[®] PVC Adjustable Cleanout with Integrated Level

PATENTED

Model Number	Wt., Lbs.	Pipe Size	Cover Size	Cover	List Price
CO-1192-PR5-60	5	2"(51)	5"(127)	stainless steel	\$1,157.00
CO-1192-PR6-60	6	2"(51)	6"(152)	stainless steel	1,191.00
CO-1193-PR5-60	5	3"(76)	5"(127)	stainless steel	1,191.00
CO-1193-PR6-60	6	3"(76)	6"(152)	stainless steel	1,262.00
CO-1194-PR5-60	5	4"(102)	5"(127)	stainless steel	1,400.00
CO-1194-PR6-60	6	4''(102)	6"(152)	stainless steel	1,400.00
CO-1192N-PR5-60	4	2"(51)	5"(127)	stainless steel	1,157.00
CO-1192N-PR6-60	5	2"(51)	6"(152)	stainless steel	1,191.00
CO-1193N-PR5-60	4	3"(76)	5"(127)	stainless steel	1,191.00
CO-1193N-PR6-60	5	3"(76)	6"(152)	stainless steel	1,262.00
CO-1194N-PR5-60	4	4"(102)	5"(127)	stainless steel	1,400.00
CO-1194N-PR6-60	5	4"(102)	6"(152)	stainless steel	1,466.00





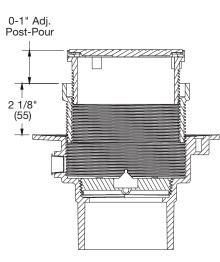
Patent No. USD897503 and Patents Pending

	Ch	art A	
Cover Size	Min.	Max.	Load Rating
5"(127)	1 7/16"(37)	2 15/16"(75)	MD
6"(152)	1 7/16"(37)	2 15/16"(75)	LD

	Chart B	
Pipe Size	Std. 60 PVC	No Hub
2"(51)	4 1/4"(108)	4 3/4"(121)
3"(76)	4 1/4"(108)	4 3/4"(121)
4"(102)	4 1/4"(108)	4 3/4"(121)

Options	s for CO-1190-PR-60:	
Suffix	Description	List Price
-C	SS Membrane Clamp	\$327.50





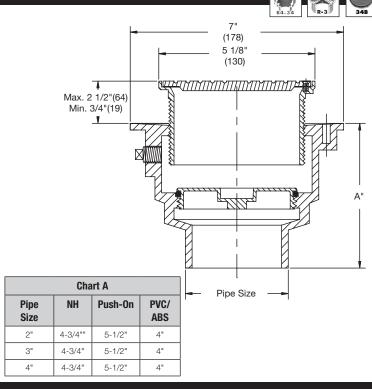
Stainless Steel Top Floor Cleanouts

CO-1200-R

Floor Cleanout with Round Stainless Steel Top

Model Number	Wt., Lbs.	Pipe Size	Cover	List Price
CO-1202-R	11	2"	stainless steel	\$1,173.00
CO-1203-R	11	3"	stainless steel	1,224.00
CO-1204-R	11	4"	stainless steel	1,532.00

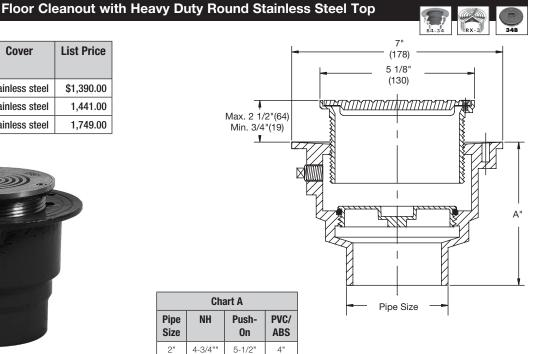




CO-1200-RX

Model Wt., Pipe Cover List Price Number Size Lbs. CO-1202-RX 2" 12 stainless steel \$1,390.00 CO-1203-RX 3" 1,441.00 12 stainless steel CO-1204-RX 12 4" stainless steel 1,749.00





Options	for CO-1200:				
Suffix	Description	List Price	Suffix	Description	List Price
None P -X -C	No Hub Outlet Push-On Outlet Inside Caulk Membrane Clamp	No Add No Add No Add \$151.00	-6 -13 -28 -60 -61	Vandal Proof Galvanized Body 304 SS Body & Plug PVC Body w/Poly Plug ABS Body & Poly Plug	\$135.50 308.00 1,281.00 No Add No Add

4-3/4"

4-3/4"

Pipe Size

2"

3"

4"

Consult factory for all pricing and applications outside of listed parameters.

Prices do not include applicable taxes.

4"

4"

5-1/2"

5-1/2"



Stainless Steel Top Floor Cleanouts

CO-1200-S

Floor Cleanout with Square Stainless Steel Top

Pipe

Size

2'

3"

4"

4-3/4""

4-3/4"

4-3/4"

5-1/2"

5-1/2"

5-1/2"

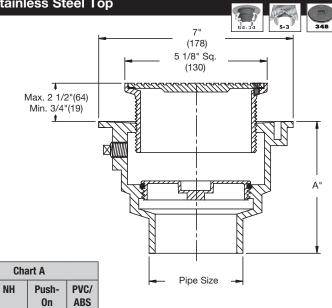
4"

4"

4"

Model Number	Wt., Lbs.	Pipe Size	Cover	List Price
CO-1202-S	11	2"	stainless steel	\$1,173.00
CO-1203-S	11	3"	stainless steel	1,224.00
CO-1204-S	11	4"	stainless steel	1,532.00





CO-1200-SX

Model Number	Wt., Lbs.	Pipe Size	Cover	List Price
CO-1202-SX	12	2"	stainless steel	\$1,390.00
CO-1203-SX	12	3"	stainless steel	1,441.00
CO-1204-SX	12	4"	stainless steel	1,749.00



Floor Cle	anout wi	th Heavy D	Outy Se	quare	Stain	less S	teel T	ор	7		
Cover	List Price				-			7" (178) 5 1/8" (130)	B4.34		348
tainless steel	\$1,390.00							(100)			
tainless steel	1,441.00			4	+		זדאדאדו	מתקחת	ипппц		
tainless steel	1,749.00		Max. Min	2 1/2"(6	4)	~~~~~~~~~~~~~~~~~~~~~~~~~~~~~~~~~~~~~~~				200	
			Cha	-+ 0							A"
			Cha	r			-	Pipe Size			
		Pipe Size	NH	Push- On	PVC/ ABS						

Options	for CO-1200				
Suffix	Description	List Price	Suffix	Description	List Price
None P -X -C	No Hub Outlet Push-On Outlet Inside Caulk Membrane Clamp	No Add No Add No Add \$151.00	-6 -13 -28 -60 -61	Vandal Proof Galvanized Body 304 SS Body & Plug PVC Body w/Poly Plug ABS Body & Poly Plug	\$135.50 308.00 1,281.00 No Add No Add

4-3/4""

4-3/4"

4-3/4"

5-1/2"

5-1/2"

5-1/2"

4"

4"

4"

> 2" 3"

4"



Consult factory for all pricing and applications outside of listed parameters.

Prices do not include applicable taxes.


Table Of Contents

- Pictorial Index
- Product Recommendations
- Standard Specifications
- Hydrant Selection Factors
- Typical Installations





Pictorial Index





Recommendations

Application	Product
Exterior Wall Non-Freeze	HY-420, HY-725
Exterior Wall Moderate Climate	HY-430, HY-330
Hot & Cold	HY-700
Interior Wall	HY-440, HY-450
Outdoor Deck	HY-500
Outdoor Post	HY-600, HY-800
Roof	HY-900

Standard Specifications

Watts standard hydrants are key operated, with a 3/4" hose connection, chrome plated face, and all bronze head, wall casing, seat casting, and internal working parts. The piping connection is dual threaded 3/4" male, 1" female. Non-freeze and moderate climate wall hydrants are furnished with a built-in vacuum breaker, which relieves negative pressure in the water supply piping, preventing back siphonage.

Hydrant Selection Factors

Flow rate

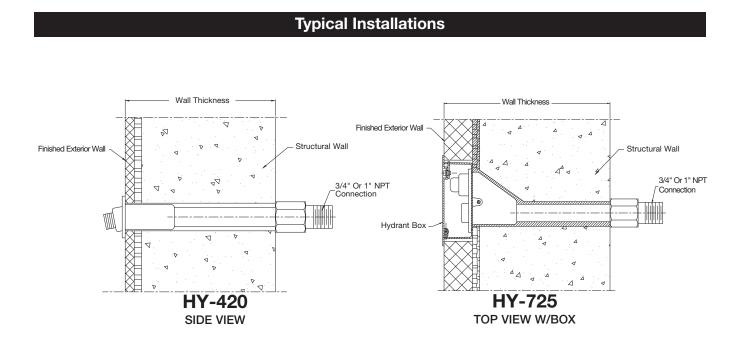
Standard 3/4" hydrants discharge approximately 10 GPM under normal operating conditions. Actual flow rates are dependent upon connection sizes and operating pressures.

Non-freeze (frost-proof)

Non-freeze hydrants drain automatically when the water is turned off, preventing freezing, and potential damage to the hydrant or piping system.

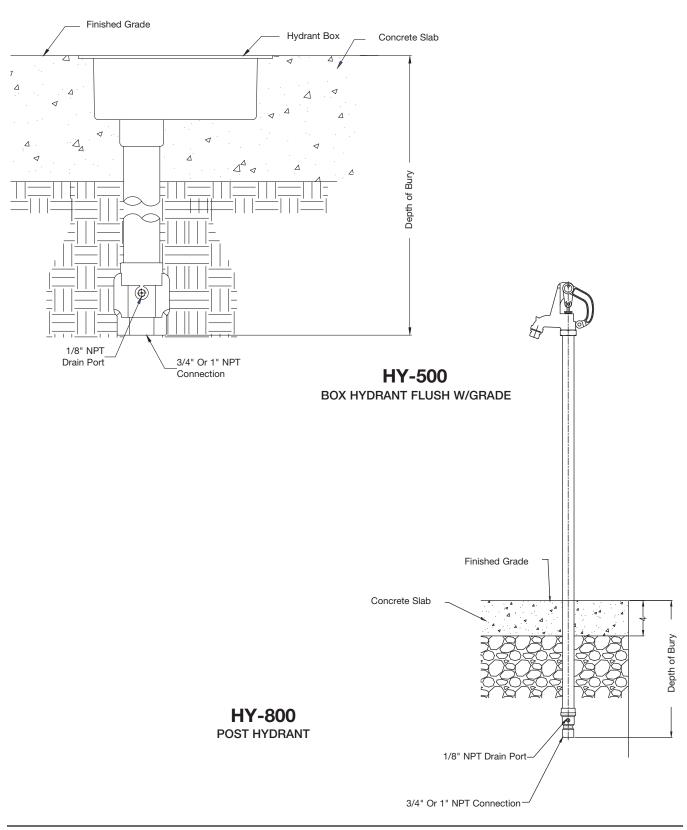
Operating range

Watts hydrants are designed to operate within a pressure range of 8 PSI to 125 PSI, and a temperature range of 33°F to 140°F.





Typical Installations





Wall Hydrants

Moderate Climate Wall Hydrant with NB Box, Integral Vacuum Breaker

odel nber	Hose Conn.	List Price		1 1/4"(32)
Y-330	3/4"	\$1,889.00		
DP #	De	escription	List Price	
3142413	HY-400-PV	B Vacuum Brea	ker \$382.50	
8142272	HY-430	-CIA Repair Kit	\$683.50	
Optic	ons for H	IY-330		
Suffix	Desc	ription	List Price	Q
-K	Cylind	ler Lock	\$264.50	

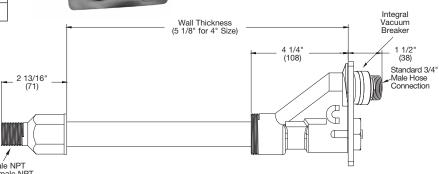
Options for HY-330			
Suffix	Description	List Price	
-K	Cylinder Lock	\$264.50	
-3	Stainless Steel Box	No Add	

HY-420

Non-Freeze Wall Hydrant with Chrome Face, Integral Vacuum Breaker

Model Number	Wt. Lbs.	Wall Thickness	List Price
HY-420-4, 6, 8	5	4, 6, 8"	\$CF**
HY-420-10, 12, 14	6	10, 12, 14"	CF**
HY-420-16, 18	7	16, 18"	CF**
HY-420-20, 22, 24	8	20, 22, 24"	CF**

Description	List Price
HY-400-PVB Vacuum Breaker	\$382.50
HY-420-CIA Repair Kit	\$920.50
	HY-400-PVB Vacuum Breaker



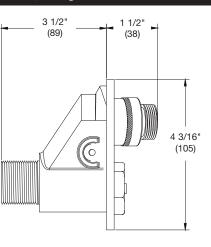
HY-430

Moderate Climate Wall Hydrant with Chrome Face, Integral Vacuum Breaker

Model Number	Hose Conn.	List Price		
HY-430	3/4"	\$932.50		
EDP #	Des	Description		List Price
8142413	HY-400-PVB	HY-400-PVB Vacuum Breaker		
8142272	HY-430-0	HY-430-CIA Repair Kit		\$683.50



1" Male NPT 3/4" Female NPT Connection





Wall Hydrants

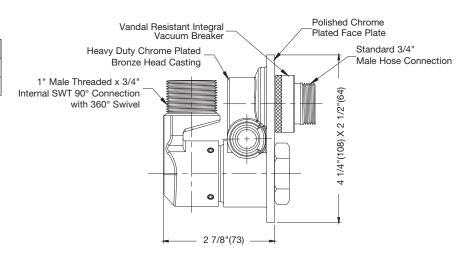
HY-440

Moderate Climate Narrow Wall Hydrant

Model Number	EDP#	Hose Conn.	List Price
HY-440	8187868	3/4"	\$932.50

EDP #	Description	List Price
8142413	HY-400-PVB Vacuum Breaker	\$382.50
8188776	HY-440-CIA Repair Kit	\$683.50

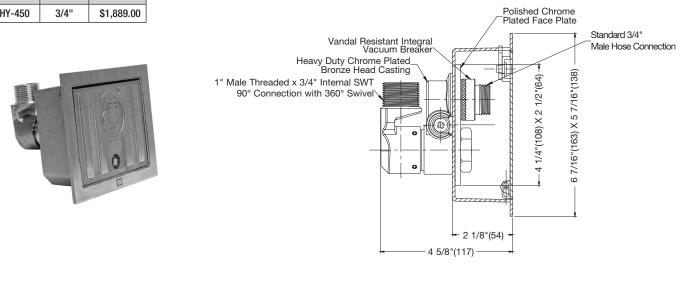




HY-450

Moderate Climate Narrow Wall Hydrant w/NB Box

Model Number	Hose Conn.	List Price
HY-450	3/4"	\$1,889.00



Options for HY-450					
Suffix	Description	List Price			
-K	Cylinder Lock	\$264.50			
-R	Round Box For Tilt-Up Construction (Stainless	s Steel Only) No Add			
-3	Stainless Steel Box	No Add			



Ground Hydrants

Non-Freeze Deck Hydrant with NB Box

Model Number	Depth	Wt. Lbs.	3/4" Conn.	1" Conn.	1-1/4" Conn.	1-1/2" Conn.	2" Conn.
HY-502	2'	10	\$2,822.00	\$3,398.00	\$11,980.00	\$13,153.00	\$15,351.00
HY-503	3'	14	3,042.00	3,621.00	12,378.00	13,652.00	16,004.00
HY-504	4'	18	3,264.00	3,842.00	12,778.00	14,151.00	16,661.00
HY-505	5'	22	3,486.00	4,064.00	13,178.00	14,649.00	17,318.00
HY-506	6'	26	3,706.00	4,281.00	13,575.00	15,154.00	17,976.00
HY-508	8'	30	4,148.00	4,727.00	14,373.00	16,154.00	19,288.00

Non-Freeze Post Hydrant

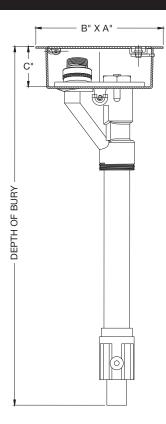
EDP #	Description	List Price
8142413	HY-400-PVB Vacuum Breaker	\$382.50
8188774	HY-500-RK (Repair Kit)	\$866.00

HY-500

HY-600

Conn. Size	Α	В	C
3/4" & 1"	5-5/8"	6-7/8"	2-1/4"
1-1/4" to 2"	10-1/2"	10-1/2"	3-1/2





Note: Vacuum Breaker STD on 3/4"- 1"

Model Number	EDP#	Depth	3/4" Conn.	1" Conn.	1-1/4" Conn.	1-1/2" Conn.	2" Conn.
Y-600-2	8142543	2'	\$2,825.00	\$3,822.00	\$6,782.00	\$9,450.00	\$11,745.00
HY-600-3	8142550	3'	3,061.00	4,064.00	7,478.00	10,021.00	12,330.00
HY-600-4	8142558	4'	3,300.00	4,303.00	8,175.00	10,591.00	12,907.00
HY-600-5	8142565	5'	3,541.00	4,542.00	8,876.00	11,163.00	13,489.00
HY-600-6	8142574	6'	3,782.00	4,782.00	9,573.00	11,730.00	14,065.00
HY-600-8	8142588	8'	4,256.00	5,257.00	10,973.00	12,865.00	15,229.00
EDP #	Descri	ption	List Pric	e	·m	1	
8154686	HY-600-CIA	Repair Ki	t \$1,378.0	00			
						1	GROUN



SPECIFY INLET

CONNECTION SIZE (SEE TABLE)

DEPTH OF BURY (SPECIFY IN 1 FOOT

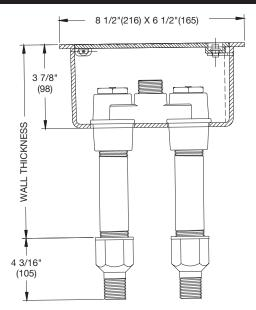
INTERVALS)

Wall Hydrants

HY-700

Non-Freeze Dual-Temp Wall Hydrant with SS Box

Model Number	EDP#	Wt. Lbs.	Wall Thickness	1" Conn.	List Price
HY-700-6, 8	8142651	15	6", 8"	3/4"	\$5,411.00
HY-700-16, 18	8185525	19	16, 18"	3/4"	6,048.00





Options for HY-700						
Suffix	Description	List Price				
-K	Cylinder Lock	\$264.50				
-LB	Less Box	-1,278.00				
VB	Vacuum Breaker	194.50				

HY-725

Non-Freeze Wall Hydrant with NB Box, Integral Vacuum Breaker

Model Number	Wt. Lbs.	Depth	Hose Conn.	List Price
HY-725-6, 8	7	6", 8"	3/4"	\$2,167.00
HY-725-10, 12, 14	8	10, 12, 14"	3/4"	2,366.00
HY-725-16, 18	9	16, 18"	3/4"	2,561.00
HY-725-20, 22, 24	10	20, 22, 24	3/4"	2,628.00



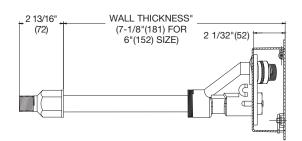
STANDARD FINISH IS POLISHED NICKEL BRONZE

Options for HY-725							
Suffix	Description	List Price					
-K	Cylinder Lock	\$264.50					
-R	Round Box For Tilt-Up Construction (Stainless Steel Only)	No Add					
-3	Stainless Steel Box	No Add					
-88	Wall Clamp	No Add					



[®] Consult factory for all pricing and applications outside of listed parameters.

Prices do not include applicable taxes.



Yard Hydrants

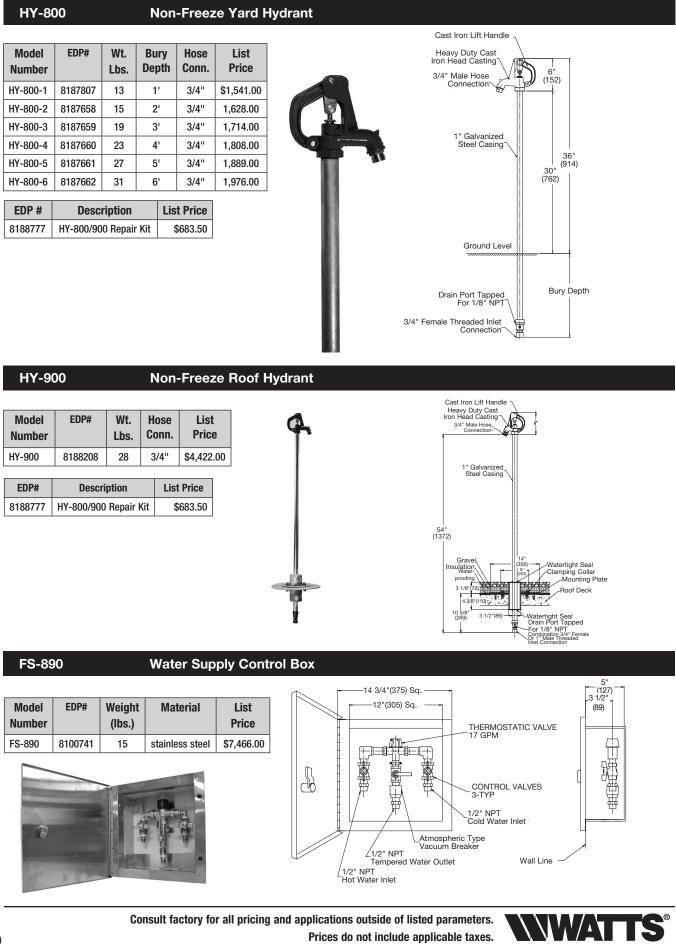


Table Of Contents

- Pictorial Index
- Water Hammer Arrestors **Recommendations** Certification Sizing & Placement
- Backwater Valves **Typical Installations**
- Trap Primers Compliance Pressure & flow characteristics **Distribution unit Typical installations**
- Misc. Specialties





Pictorial Index





Water Hammer Arrestors

Watts water hammer arrestors prevent water hammer in piping systems, which is usually caused by sudden changes in flow velocity. Solenoid actuated and other types of quick closing valves create shock pressure in the line, which leads to water hammer (banging pipes). Properly installed arrestors will absorb the shock, eliminating noise and potential damage to the piping system.

Certification

All Watts arrestors are Certified by the Plumbing & Drainage Institute (PDI), in accordance with Standard PDI-WH201.

Sizing & Placement

The PDI fixture unit methodology takes into consideration probabilities for coincidental valve closings, in addition to pipe size and length, flow pressure, and velocity.

1) Calculate the number of fixture units (Table 1) on each hot and cold water line separately. Determine the total number of fixture units on a line by adding the unit values.

2) From Table 2, select the Watts arrestor with a fixture unit value rating equal to, or greater than, the total number of fixture units on the line.

3) For multiple fixture branch lines over 20' in length, the arrestor should be placed between the last two fixtures (Fig. A).

4) For multiple fixture branch lines over 20' in length, two arrestors should be used, with the second unit placed at the approximate midpoint of the line. The sum of the unit ratings for the two arrestors should be equal to, or greater than, the total fixture units for the line (Fig. B).

For long runs of piping terminating at a piece of equipment, the arrestor size should be determined from Table 3. The arrestor(s) should be located as near as possible to the closure valve (Fig. C).

Note: Sizing recommendations are based on an average flow velocity between 5 and 10 feet per second, and an operating pressure less than 65 PSI. For operating pressures over 65 PSI, use the next larger arrestor size. A pressure reducing valve is recommended for line pressures exceeding 85 PSI.

> Calculation Example: Cold water branch (less than 20') 2 water closets @ 10 fixture units ea. = 20 fixture units 2 lavatories @ 1-1/2 fixture units ea. = 3 fixture units Total fixture units = 23Select PDI Size B Water Hammer Arrestor

Sizing & Placement

Table 1							
		Fixture Unit Weight					
Fixture	Type Of Supply	Put	olic	Private			
	Control	Cold	Hot	Cold	Hot		
Water Closet	Flush Valve	10	-	6	-		
Water Closet	Flush Tank	5	-	3	-		
Pedestal Urinal	Flush Valve	10	-	-	-		
Stall or Wall Urinal	Flush Valve	5	-	-			
Stall or Wall Urinal	Flush Tank	3		-	-		
Lavatory		1-1/2	1 1/2	1	1		
Bathtub		2	3	1 1/2	1 1/2		
Shower Head		2	-	1	2		
Bathroom Group		-	-	8	3		
Bathroom Group		-	-	6	3		
Separate Shower		-	-	1	2		
Service Sink		3	3	-	-		
Laundry Tubs (1-3)		-	-	3	3		
Combination Fixture		-	-	3	3		



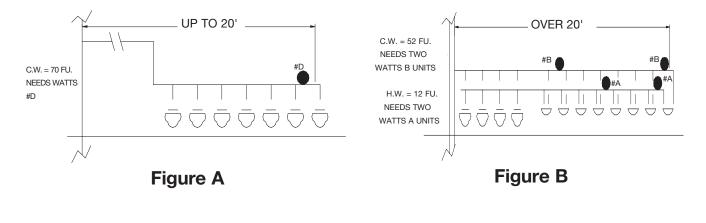
Water Hammer Arrestors

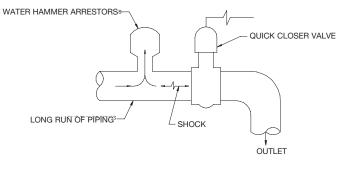
Sizing & Placement

Tabl	e 2
IUNI	~

Table 2						
Fixture Unit Weight	1-11	12-32	33-60	61-113	114-154	155-330
PDI Symbol	Α	В	C	D	E	F
Watts LF15M2-DR Series	LF15M2-A-DR	LF15M2-B-DR	LF15M2-D-DR	LF15M2-D-DR	LF15M2-E-DR	LF15M2-F-DR
Watts SS Series	SS-A	SS-B	SS-C	SS-D	SS-E	SS-F

Table 3				-					
Length	Nominal Pipe Size								
of Pipe	1/2"	3/4"	1"	1-1/4"	1-1/2"	2"			
25'	A	Α	В	C	D	E			
50'	A	C	C	D	E	F			
75'	В	C	D	A + E	F	E + F			
100'	C	D	E	F	C + F	2-F			
125'	C	D	F	A + F	E + F	E + 2-F			
150'	D	E	F	D + F	2-F	3-F			







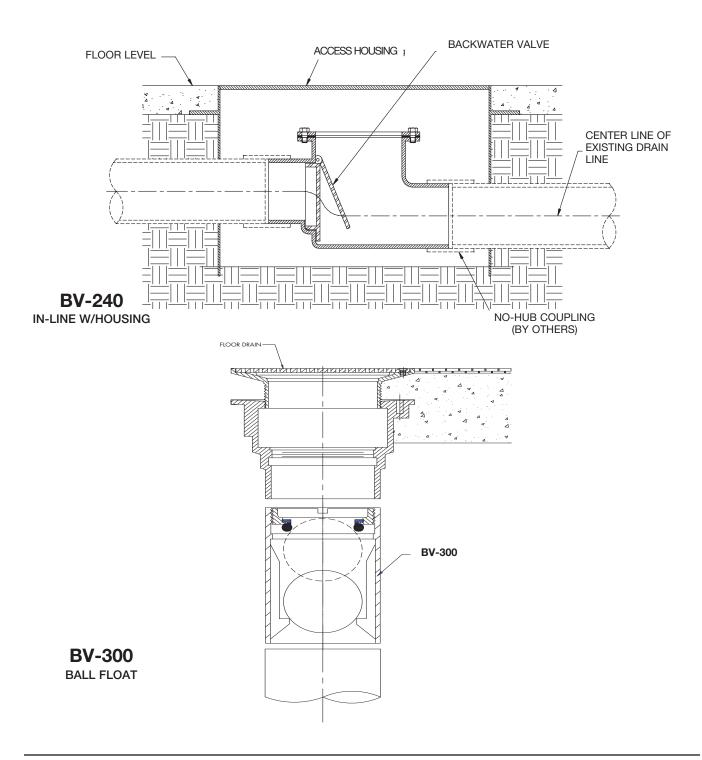


Backwater Valves

Watts backwater valves should be specified for gravity flow only, and not used in pressurized applications.

Flapper type backwater valves are specified in gravity flow (non-pressure) applications to restrict backflow from excessive rainfall, tidewater, or other drainage conditions. The bronze flapper valve should be periodically inspected and kept free of debris or other obstruction to assure proper functioning.

Typical Installations



Trap Primers

Compliance

Watts LFTP300-DR trap primers are tested and approved in conformance with ASSE Standard 1018.

Pressure & Flow Characteristics

Minimum supply pressure: 25 PSI Maximum supply pressure: 125 PSI

FLOW CHART

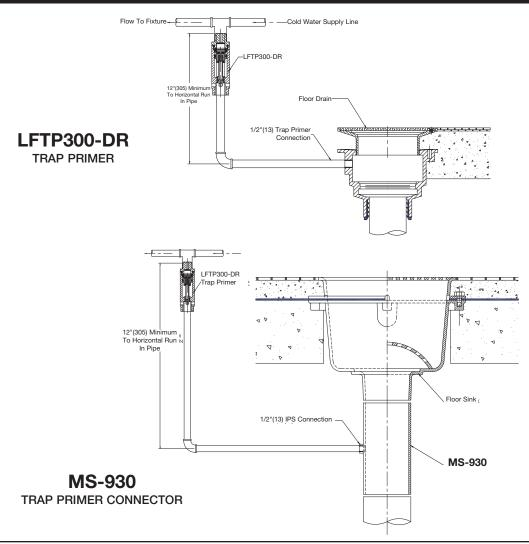
INLET PRESSU	50	75	100	125	
*GPM	1.1	1.6	2.0	2.3	2.4
*LPM	4.2	6.1	7.6	8.7	9.1

* Minimum cold flow required for proper trap priming.

Distribution Unit

Watts model LFTP300-DU-DR Distribution Unit enables connection to up to four traps with a single trap primer.

Typical Installations






Water Hammer Arrestors

LF15M2-DR Series Copper Water Hammer Arrestors

Model Number	EDP#	PDI Size	List Price
LF15M2-A-DR	8188366	A	\$246.50
LF15M2-B-DR	8188367	В	471.00
LF15M2-C-DR	8188368	C	741.50
LF15M2-D-DR	8188369	D	1,567.00
LF15M2-E-DR	8188370	E	1,949.00
LF15M2-F-DR	8188371	F	2,319.00

Technical Data									
Model No.	Connection Threaded		Dir	PDI Size	Fixture Units				
		A		В	В				
		In.	MM	In.	MM				
LF15M2-A-DR	1/2"	1 1/8"	28.5	5 15/16"	150.9	Α	1-11		
LF15M2-B-DR	3/4"	1 3/8"	34.9	8 9/16"	218.0	В	12-32		
LF15M2-C-DR	1"	1 5/8"	41.3	8 13/16"	223.5	C	33-60		
LF15M2-D-DR	1"	2 1/8"	54.0	9 15/16"	252.5	D	61-113		
LF15M2-E-DR	1"	2 1/8"	54.0	12 11/16"	322.5	E	114-154		
LF15M2-F-DR	1"	2 5/8"	66.7	11 5/32"	283.5	F	155-330		



SS Series

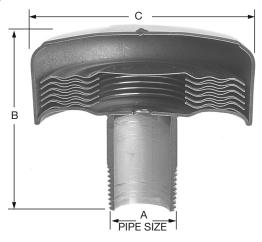
Stainless Steel Shock Arrestors

Model Number	EDP#	PDI Size.	Conn. Size	Height	List Price
SS-AA	8201139	Α	3/4"	3 1/4"	\$770.00
SS-BB	8201140	В	1"	4 1/4"	1,568.00
SS-CC	8201141	С	1"	5 3/4"	2,342.00
SS-DD	8201142	D	1"	6 1/2"	5,863.00
SS-EE	8201143	E	1"	6 3/4"	6,620.00





Stainless Steel Series



Technical Data								
	SS-A SS-B SS-C SS-D SS-E SS-F							
Fixture Unit	1-11	12-32	33-60	61-113	114-154	155-330		
"A" Connection	3/4"(19)	1"(25)	1"(25)	1"(25)	1"(25)	1"(25)		
"B" Height	3-3/16"(81)	4"(102)	4-5/16"(110)	5-1/4"(133)	7"(178)	7"(178)		
"C" Diameter	3-1/4"(83)	3-1/4"(83)	3-1/4"(83)	3-1/4"(83)	3-1/4"(83)	3-1/4"()83)		
PDI Size	А	В	C	D	E	F		



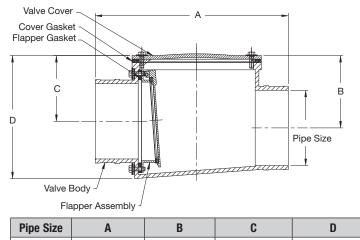
Backwater Valves

BV-200

Cast Iron In-Line Backwater Valve

Model Number	EDP#	Wt. Lbs.	Size	List Price
BV-203	8132724	16	3"	\$2,851.00
BV-204	8132727	22	4"	3,506.00
BV-206	8132731	30	6"	5,032.00





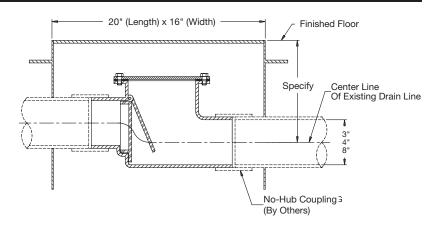
Pipe Size	A	В	C	D
3"(76)	11-5/8"(294)	4-3/16"(107)	3-3/4"(94)	6-1/2"(165)
4"(102)	12"(305)	4-3/8"(110)	3-7/8"	7-1/4"(184)
6"(152)	14-3/4"(375)	5-1/2"(140)	5"(127)	9-3/8"(238)

BV-240

In-Line Backwater Valve with Access Housing

Model Number	Wt. Lbs.	Size	List Price
BV-243	16	3"	\$6,134.00
BV-244	22	4"	6,792.00
BV-246	30	6"	8,316.00

Note: Epoxy-coated Steel Access Housing



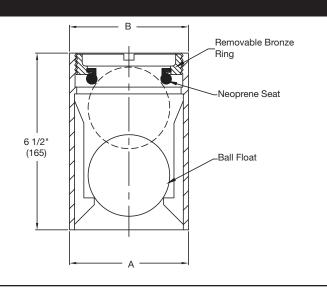
Opt	Options for BV-240				
Suffix	Description	List Price			
-HD	Heavy Duty Traffic Cover	\$7,233.00			

BV-300

Ball Float Backwater Valve

Model Number	EDP#	Wt. Lbs.	Size	List Price
BV-302	8187804	5	3"x2"	\$529.50
BV-303	8187805	5	3"	529.50
BV-304	8187806	5	4"	529.50

Size	А	В
2"(51)	2 11/32"(59)	3 3/8"(86)
3"(76)	3 3/8"(86)	3 3/8"(86)
4"(102)	4 3/8"(111)	4 3/8"(111)





Backwater Valves/Trap Primers

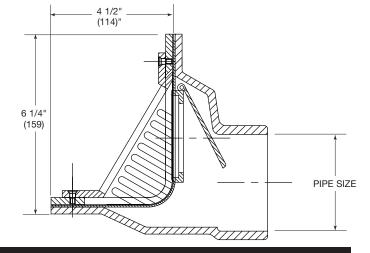
BV-600

Pit Drain with Backwater Valve

Model	Wt.	Size	List
Number	Lbs.		Price
BV-602,3,4	40	2,3,4"	\$2,567.00



Description	List Price
Nickel Bronze Grate & Frame	\$1,211.00
Vandal Proof Grate	206.50
	Nickel Bronze Grate & Frame



LFTP300-DR

Trap Primer & Distribution Unit

Model Number	EDP#	Wt. Lbs.	Size	List Price
LFTP300T-DR	8188354	1	1/2"	\$378.00
LFTP300S-DR	8188353	1	1/2"	378.00
LFTP300-DU-DR	8188355	1	1/2"	265.50







Model LFTP300S-DR

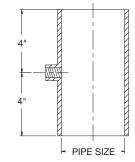
Miscellaneous Specialties

MS-930

Trap Primer Adaptor

Model Number	EDP#	Size	Material	List Price
MS-932, 3, 4	8143303	2, 3, 4"	cast iron	\$269.50



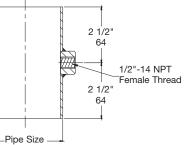


MS-940-SS

Stainless Steel Trap Primer Adaptor

Model Number	EDP#	Size	Material	List Price
MS-942, 3, 4	8189052	2, 3, 4"	stainless steel	\$508.50







Miscellaneous Specialties

Model Number	Size	Funnel	List Price
MS-952,3-F4-50	2, 3,"	4" Cast Iron	\$411.50
MS-952,3-F4-1	2, 3"	4" Nickel Bronze	759.00
MS-952,3-F6-1	2, 3"	6" Nickel Bronze	1,036.00
MS-952,3-G-50	2, 3"	4x9" Cast Iron	752.50
MS-952,3-G-1	2, 3"	4x9" Nickel Bronze	752.50

Funnel/Trap Adaptor



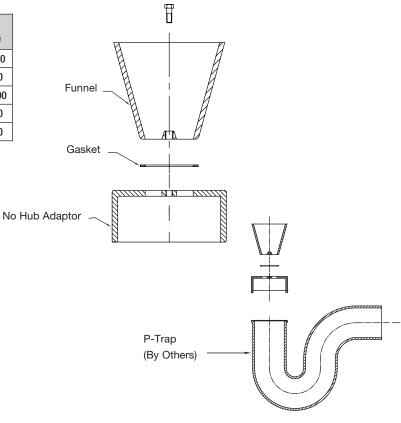
MS-950

Options for MS-950:				
Suffix	Description	List Price		
-8	Ball Flat Backwater Valve	\$529.00		

MS-8000

Fresh Air Inlet

Model Number	EDP#	Size	Material	Wt., Lbs.	List Price
MS-8034	8186273	3" to 4"	Nickel Bronze	3	\$846.50
MS-8056	8186274	5" to 6"	Nickel Bronze	4	1,455.00



Typical Installation



PS Series

Plastic Pipe Sleeves

Model Number	EDP#	Size	Taper Degree	Carton Qty.	List Price
PS-0151	8143770	1-1/2"	3	336	\$14.00
PS-021	8143771	2"	3	280	17.25
PS-033	8143773	3"	3	168	19.00
PS-043	8143775	4"	3	96	27.50
PS-053	8143777	5"	3	72	29.75
PS-063	8143779	6"	3	40	35.00
PS-083	8143780	8"	3	n/a	58.25
PS-101	8143781	10"	3	n/a	75.75
PS-121	8143782	12"	3	n/a	122.50

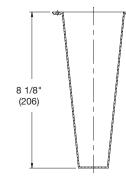






Table Of Contents

- Pictorial Index
- Recommendations
- Water Closet Carriers
 Compression Seal Closet Carriers
 QT QuickTurn[™] Closet Carriers
 Matching Water Closet & Carrier
 - Carrier Selection & Battery Set-Up
 - Stud & Nipple Adjustment
 - Floor Anchoring
 - Thin Wall Carriers
 - Commonly Specified Options
- Wall Hung Fixture Carriers Lavatory Carriers Urinal & Water Cooler Carriers Service Sink Carriers






Pictorial Index






Pictorial Index





EXAMPLE 1 Consult factory for all pricing and applications outside of listed parameters. Prices do not include applicable taxes. Prices do not include applicable taxes.

Pictorial Index



Pictorial Index



ISCA-123 750 lb. Single Vertical **Compression Seal**



QT-123 750 lb. Single Verrtical QuickTurn[™]



ISCA-123-D 750 lb. Back-to-Back Vertical **Compression Seal**



QT-123-D 750 lb. Back-to-Back Vertical QuickTurn™



ISCA-133 750 lb. Single Vertical w/Side Inlet(s) - Compression Seal



QT-133 750 lb. Single Vertical w/Side Inlet(s) - QuickTum™



ISCA-133-D 750 lb. Back-to-Back Vertical w/ Side Inlet(s) - Compression Seal



QT-133-D 750 lb. Back-to-Back Vertical w/Side Inlet(s) - QuickTurn™



CA-100-EXT Water Closet Auxiliary Support Compression Seal



QT-100-EXT Water Closet Auxiliary Support QuickTurn™



Pictorial Index





Pictorial Index



TCA-411-WLA FM Concealed Arm Lavatory Carrier w/Waste Line Access



WCA-411-WLA FM Concealed Arm Lavatory Carrier w/Waste Line Access



TCA-411-D-WLA Back-to-Back Concealed Arm Lav. Carrier w/Waste Line Access



WCA-411-D-WLA Back-to-Back Concealed Arm Lav. Carrier w/Waste Line Access



Recommendations


Application	Product
Water closet standard 500 lb	ISCA/QT-101, ISCA/QT-121, ISCA/QT-131 Series
Water closet 750 lb	ISCA/QT-103, ISCA/QT-123, ISCA/QT-133 Series
Water closet bariatric 1000 lb	ISCA/QT-102, ISCA/QT-122, ISCA/QT-132 Series
Water closet/urinal back-to-back	ISCA/QT-101-L/R-AUX
Water closet thin wall horizontal	. QT-161 Series
Water closet thin wall vertical	. ISCA/QT-141, ISCA/QT-151 Series
Lavatory concealed arm - block wall	TCA-411, TCA-411-WC
Lavatory concealed arm - stud wall	. WCA-411, WCA-411-WC
Lavatory exposed arm	. CA-401
Urinals	CA-311, CA-321
Water coolers, drinking fountains	CA-421, CA-431-1
Service sinks	ISCA-550, ISCA-560

Water Closet Carriers

Water Closet Carriers support wall hung "off the floor" water closets. Carriers anchor to the structural floor behind the finished wall, supporting the fixture independent of the wall structure. Watts unique *Industry Standard* and QT QuickTurn[™] closet carriers provide exceptional benefits for both pre-fabrication and jobsite installation.

Industry Standard Closet Carriers feature a patented 4-bolt mechaical compression seal nipple. The positive nipple seal holds test without additional sealants, reducing test expenses and eliminating the potential for costly behind the wall leaks.

QT QuickTurn[™] Closet Carriers are designed with an exclusive wall plate and locking nipple that can be fully adjusted from outside the finished wall. Designed specifially for pre-fabrication, QT Carriers promote pre-fab assembly speed and jobsite reliability.





Industry Standard Compression Seal Carrier

QT QuickTurn[™] Carrier



Recommendations

Matching Closet & Carrier

Watts carriers can be installed with any commercial 4-bolt (siphon jet) water closet. Industry Standard faceplates can be inverted to accommodate 3-bolt (blow-out) fixtures.

Standard Watts closet carriers are tested and third party certified to 500 lb. load rating per AMSE Standard A112.6.1M. Bariatric or other heavy use applications may require 750 lb. and 1000 lb. carriers. Note 750 lb. and 1000 lb. carriers have different wall spacing requirements and a smaller range of adjustment than standard carriers. Special wall construction design and accommodations may be required.

Carrier Selection & Battery Set-Up

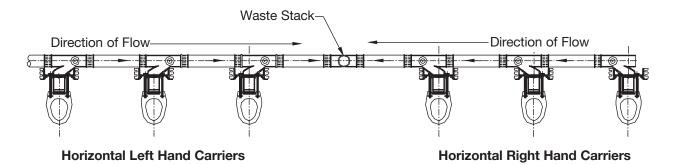
Closet carriers are often installed in groups (batteries) to accommodate multiple fixture and back-to-back bathroom groups. These factors should be considered in the specification of carrier batteries:

1. Location of the waste stack

A waste stack may be located directly behind a water closet, at a midpoint, or at the end of a carrier battery. The position of the stack determines which specific carriers are required, as all waste flows towards the stack.

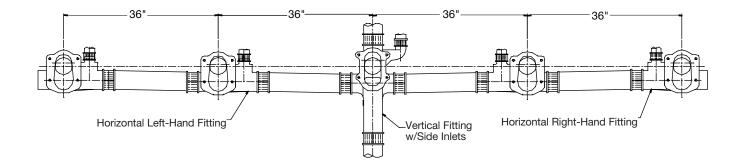
2. Horizontal carrier direction

Single horizontal carriers are specified either left hand or right hand (L or R), depending on the direction of flow. To determine L or R, with your back to the wall, point in the direction of flow. If the flow is to the left, a left hand carrier is required. Back-to-back horizontal carriers are reversible, and do not require a flow direction specification.



3.) Vertical carriers with side inlets (stack fittings)

ISCA/QT-131/132/133 Series carriers are specified in batteries with a waste stack located directly behind one of the bowls. Watts vertical stack fittings are supplied with two open inlets and one no hub cap. The cap can be reversed to open a left or right hand side inlet, or discarded to leave both inlets open





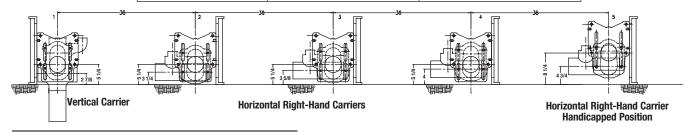
Recommendations

Carrier Selection & Battery Set-Up

4.) Battery pitch & rough-in requirements

Standard bowl installations are typically 15" from the floor to the rim of the bowl, and "Physically Handicapped" (ANSI A112.19.2) installations 18" to the rim of the bowl. Assuming standard rough-in specifications of 1/8" pitch on the horizontal waste line, and 36" between fixtures, batteries can typically be constructed with up to 9 fixtures, provided a stack fitting is used in the center position. Handicapped fixtures can be incorporated into the batteries, and should be placed at the high end of the fixture run. The table below indicates minimum and maximum horizontal waste line positions, dependent upon the specified rough-in height of the bowl outlet.

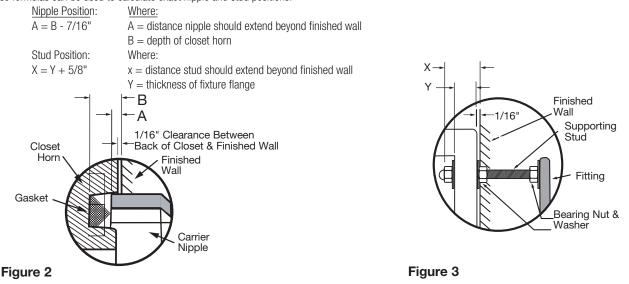
C/Bowl Outlet From Floor	Min. C/L Horiz. Waste from Floor	Max. C/L Horiz.Waste from Floor
4 1/2"(115)	3"(76)	4 1/12"(115)
5"(127)	3"(76)	5"(127)
5 1/2"(140)	3"(76)	5 1/2"(140)
6"(152)	3"(76)	6"(152)
6 1/2"(165)	3 1/4"(82)	6 1/2"(165)
7"(178)	3 5/8"(92)	7"(178)
7 1/2"(191)	4 1/8"(105)	7 1/2"(191)
8"(203)	4 5/8"(118)	8"(203)
8 1/2"(203)	5"(127)	8 1/2"(203)
9"(229)	5 3/8"(137)	9"(229)
9 3/8"(239)	5 3/4"(146)	9 3/8"(239)



Stud & Nipple Adjustment

Closet horn depths and flange thicknesses from different fixture manufacturers may vary slightly. The closet nipple is usually set 5/16" beyond the face of the finished wall to allow for sufficient closet gasket compression, and ensure a gas and water tight seal (Fig. 2). Carrier studs generally extend 2-1/4" beyond the finished wall, with the back-up nut set flush with the finished wall, and 1/16" back-up washer between the wall and the fixture. Three cap nuts must tighten fully to properly load the carrier (Fig. 3). The fourth cap nut is typically left hand-tight, to avoid stress on the bowl. *Note: Watts adhesive backed neoprene closet gaskets do not require an additional sealant to form a proper seal.*

These formulas can be used to calculate exact nipple and stud positions:





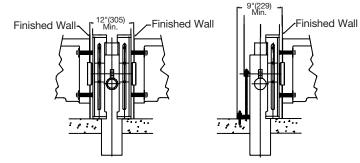
Recommendations

Floor Anchoring

Closet carriers must be securely anchored to the structural floor with min. 1/2" dia. anchor bolts (by others). Particular attention should be paid to the rear anchor support on single horizontal carriers, as unsecure rear anchors are the primary cause of rocking or excessive deflection at the bowl. Watts closet carrier feet have dual anchor slots which eliminates the problem of single anchors conflicting with concrete support bars (rebar). For standard 500 lb. carriers, only one anchor bolt is required to secure each leg to the floor.

Thin Wall Vertical Carriers

ISCA/QT-141 & ISCA/QT-151 Series vertical carriers are specified in single or multiple story buildings with thin pipe chases. 141 series carriers vent directly off the top of the waste stack, and are generally used in single story installations. 151 series carriers have an offset fitting, and are commonly specified in multi-story and retrofit applications.



-M11 Tiling Frame

Commonly Specified Options

-BF Assembly for Back Outlet Bowl

Yoke assembly enables connection of carrier to a floor mounted back outlet bowl.

CA-100-EXT (Auxiliary Support System)

Additional support at the finished wall for wide pipe chases, recommended when the 'X' dimension exceeds 16". Supplied standard with a 24" nipple (cut to size). Extended 5/8" support rods are supplied by others.

-HS Hub & Spigot Connections

Hub & spigot fitting and vent connections.

-M1 Extended Nipple

24" ABS nipple with integral test cap for installations in wide pipe chases. Can be cut to size.

-M11 Tiling Frame

Creates flat even surface at the finished wall for tile application.

-M16 Vandal Proof Cap Nuts

Cap nuts secured with Allen Head set screws to prevent hand removal.

-M20 Flush Valve Support

Copper support secures and aligns exposed flush valve supply pipe.

-QT-100-EXT (Auxiliary Support QT)

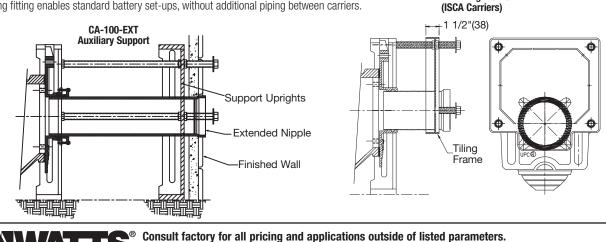
Additional support at the finished wall for wide pipe chases, recommended when the 'X' dimension exceeds 16". Supplied standard with a 24" nipple (cut to size). Extended 5/8" support rods are supplied by others.

-TAS Faceplate for 4" Rough-In

Enables bowl waste rough-in height 4" above finished floor. Specified in elementary schools, day-care centers, and other facilities serving young children.

-36 Long Barrel Horizontal Fitting

36" long fitting enables standard battery set-ups, without additional piping between carriers.



Prices do not include applicable taxes.

Industry Standard Water Closet Carriers

ISCA-101 Horizontal Adjustable 500 lb.Closet Carrier

Model Number	Wt. Lbs.	Description	List Price
ISCA-101-L	77	Single Horizontal - Left Hand	\$2,262.00
ISCA-101-R	77	Single Horizontal - Right Hand	2,262.00
ISCA-101-L-AUX	77	Single Horizontal - LH - 2" Aux Conn.	2,816.00
ISCA-101-R-AUX	77	Single Horizontal - RH - 2" Aux Conn.	2,816.00
ISCA-101-D	135	Back-to-Back Horizontal	4,228.00





ISCA-121 Vertical Adjustable 500 lb.Closet Carrier

Model Number	Wt. Lbs.	Description	List Price
ISCA-121	97	Single Vertical	\$2,569.00
ISCA-121-D	160	Back-to-Back Vertical	4,534.00



ISCA-121

ISCA-121-D



ISCA-131

Vertical Adjustable 500 lb.Closet Carrier with Side Inlet(s)

Model Number	Wt. Lbs.	Description	List Price
ISCA-131	97	Single Vertical - w/Side Inlet(s)	\$3,001.00
ISCA-131-D	160	Back to Back Vertical - w/Side Inlet(s)	4,869.00



ISCA-131

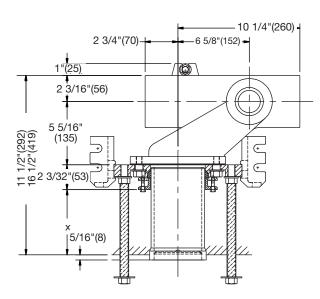


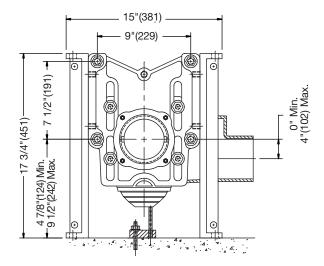
See Pg. 213 for options & parts for all ISCA & QT models.



Industry Standard Water Closet Carriers

Water Clos	Water Closet Carrier Options & Parts							
Suffix	Description	List Price		Suffix	Description	List Price		
-3	3" Horizontal Fitting	-\$210.00		-M11	Tiling Frame - Single (ISCA)	\$103.50		
-36	Horizontal Long Barrel (36")	657.00			Tiling Frame - Double (ISCA)	205.00		
-BF	Assy. For Back Outlet Bowl	No Add		-M16	Vandal Proof Cap Nuts - Single	164.00		
CA/QT-100-EXT	Auxiliary Support- Single	752.00			Vandal Proof Cap Nuts - Double	327.00		
	Auxiliary Support - Double	1,503.00		-M20	Flush Valve Support - Single	110.50		
-CI	8" Cast Iron Nipple	No Add			Flush Valve Support - Double	221.50		
-HS	Hub & Spigot Connections	No Add		-M23	RH Side Inlet (141/151)	559.50		
-CA-N8-50-QT	8" Cast Iron Nipple (QT)	227.00		-M24	LH Side Inlet (141/151)	559.50		
-CA-N24-50-QT	24" Cast Iron Nipple (QT)	635.50		-TAS	Faceplate for 4" Rough-In	No Add		
-M1	24" Nipple - Single	303.00						
	24" Nipple - Double	605.00						

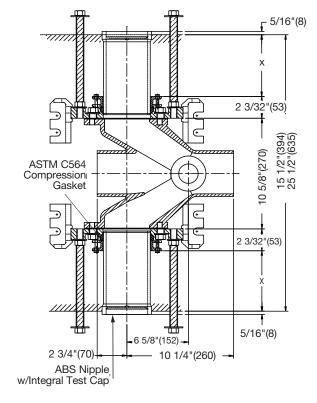


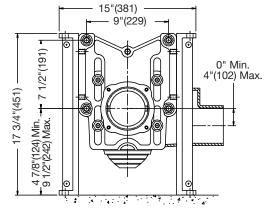




\ \ \ \ / /

/ 🖌

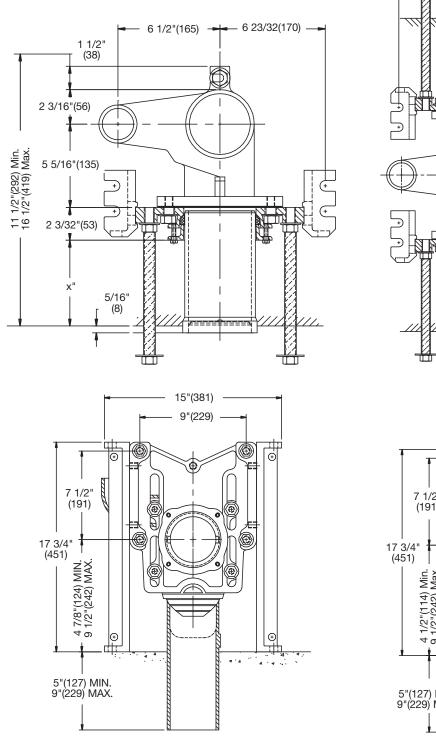




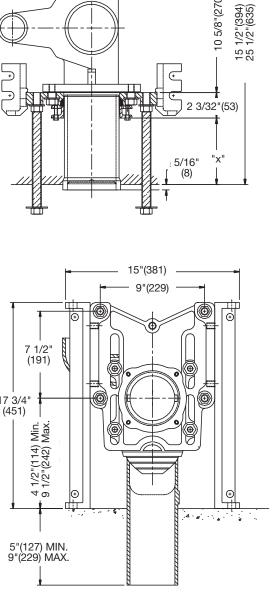
ISCA-101-D

Industry Standard Water Closet Carriers

+ 6 23/32(170) •







5/16"

(8)

(+

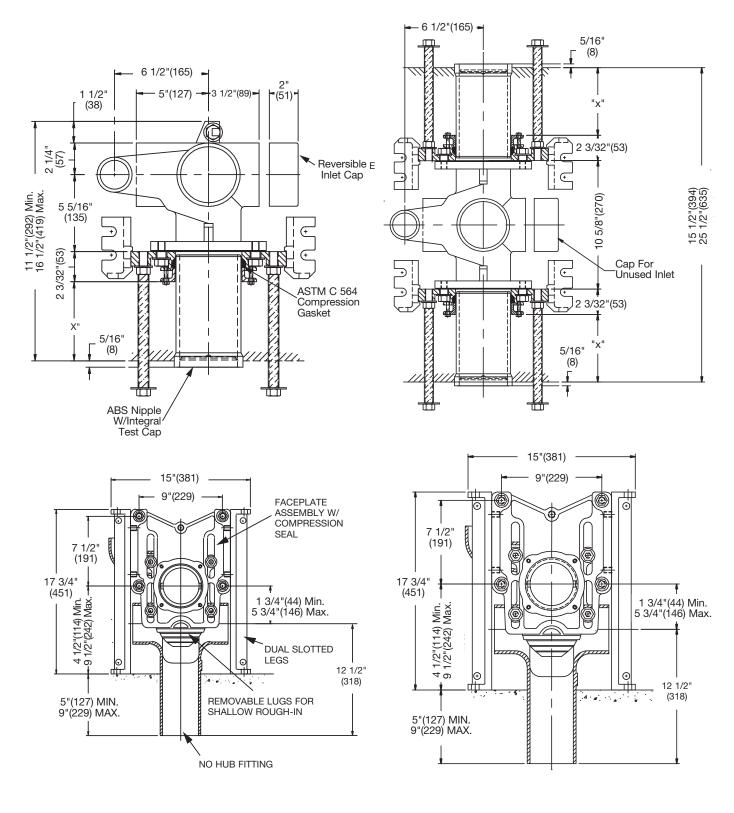
"x'

2 3/32"(53)

10 5/8"(270)

ISCA-121-D





ISCA-131

ISCA-131-D



Consult factory for all pricing and applications outside of listed parameters. Prices do not include applicable taxes.

ISCA-102 Horizontal 1000 lb. Bariatric Closet Carrier

Model Number	Wt. Lbs.	Description	List Price
ISCA-102-L	108	Single Horizontal - Left Hand	\$6,494.00
ISCA-102-R	108	Single Horizontal - Right Hand	6,494.00
ISCA-102-D	186	Back-to-Back Horizontal	12,516.00



ISCA-102-L/R



ISCA-102-D

ISCA-122 Vertical 1000 lb. Bariatric Closet Carrier

Model Number	Wt. Lbs.	Description	List Price
ISCA-122	117	Single Vertical	\$7,145.00
ISCA-122-D	195	Back to Back Vertical	13,770.00





ISCA-122-D

ISCA-122

ISCA-132

Vertical 1000 lb. Bariatric Closet Carrier With Side Inlet(s)

Model Number	Wt. Lbs.	Description	List Price
ISCA-132	121	Single Vertical w/Side Inlet(s)	\$7,574.00
ISCA-132-D	199	Back to Back Vertical w/Side Inlet(s)	14,189.00



ISCA-132

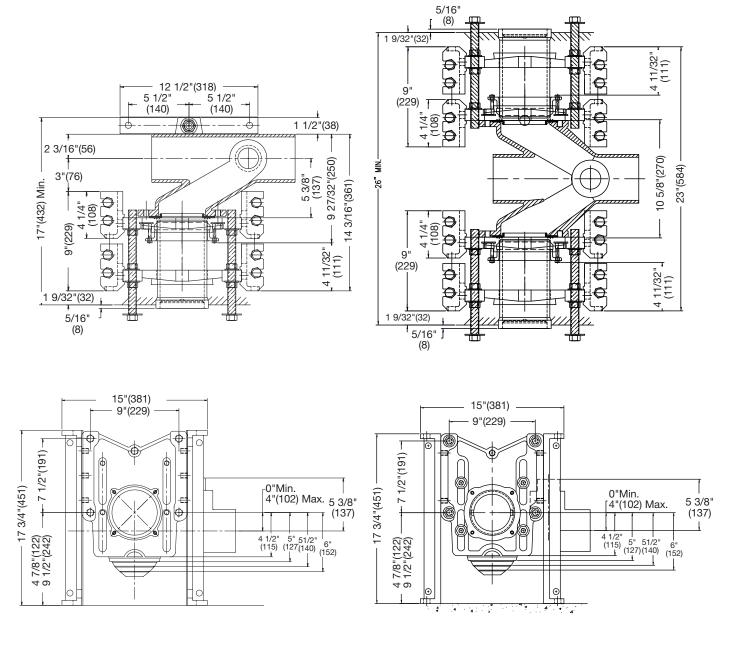
ISCA-132-D



See Pg. 213 for options & parts for all ISCA & QT models.



Consult factory for all pricing and applications outside of listed parameters. Prices do not include applicable taxes.

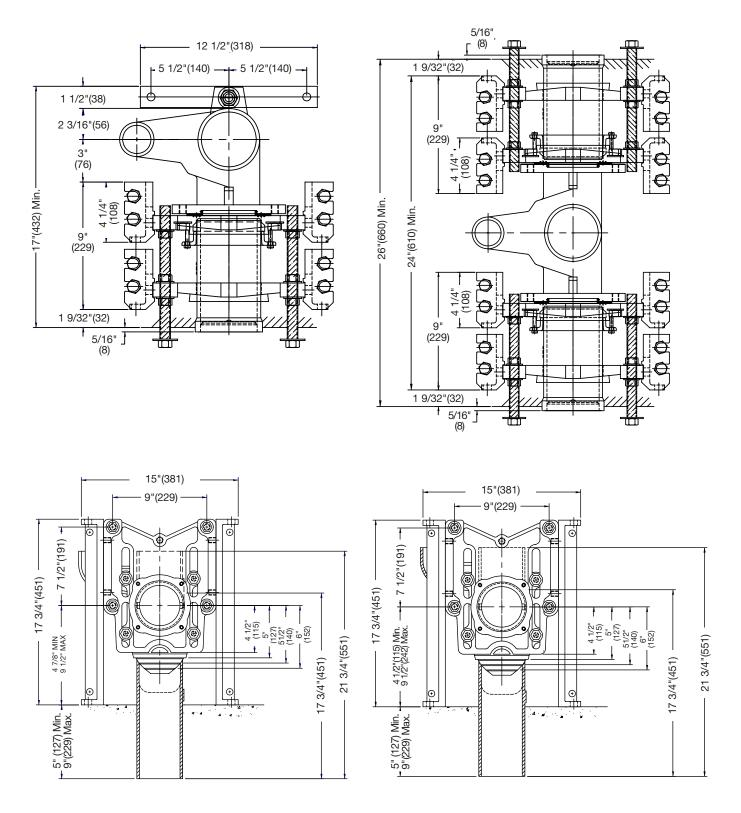


ISCA-102-L/R

ISCA-102-D



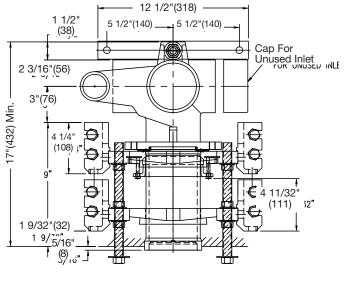
Consult factory for all pricing and applications outside of listed parameters.
 Prices do not include applicable taxes.

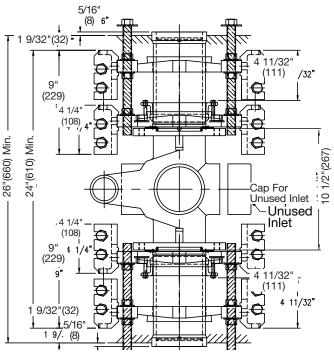


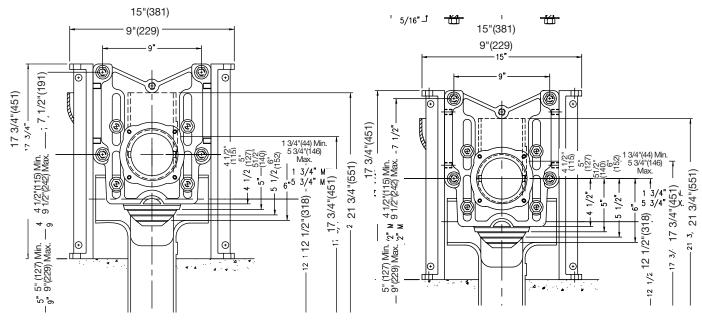
ISCA-122

ISCA-122-D









ISCA-132

ISCA-132-D



Consult factory for all pricing and applications outside of listed parameters.
 Prices do not include applicable taxes.


ISCA-103 Horizontal 750 lb. Closet Carrier

Model Number	Wt. Lbs.	Description	List Price
ISCA-103-L	77	Single Horizontal - Left Hand	\$4,678.00
ISCA-103-R	77	Single Horizontal - Right Hand	4,678.00
ISCA-103-D	135	Back-to-Back Horizontal	8,851.00



ISCA-123 Vertical 750 lb. Bariatric Carrier

Model Number	Wt. Lbs.	Description	List Price
ISCA-123	97	Single Vertical	\$5,195.00
ISCA-123-D	160	Back-to-Back Vertical	10,006.00



Model Number	Wt. Lbs.	Description	List Price	
ISCA-133	97	Single Vertical w/Side Inlet(s)	\$5,621.00	
ISCA-133-D	160	Back-to-Back Vertical w/Side Inlet(s)	10,425.00	

ISCA-133

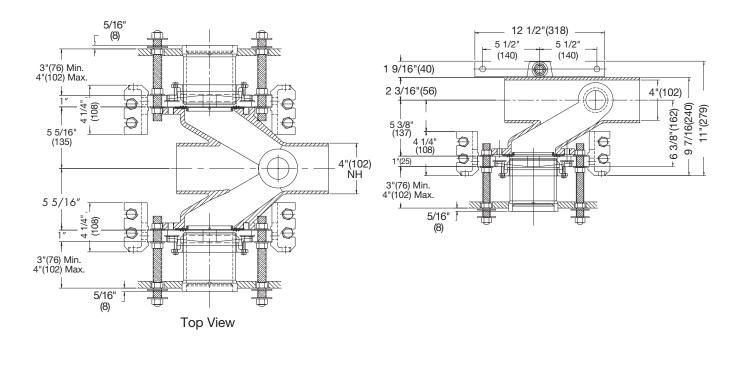
ISCA-133-D

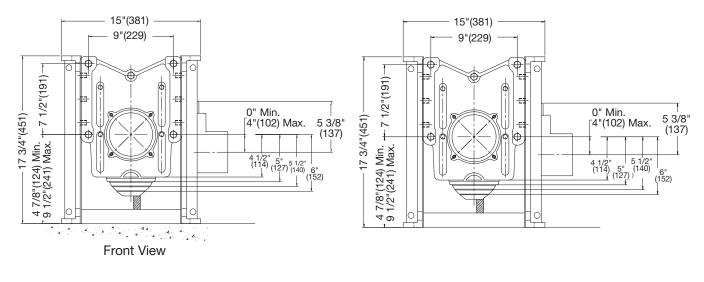


See Pg. 213 for options & parts for all ISCA & QT models.



Consult factory for all pricing and applications outside of listed parameters. Prices do not include applicable taxes.



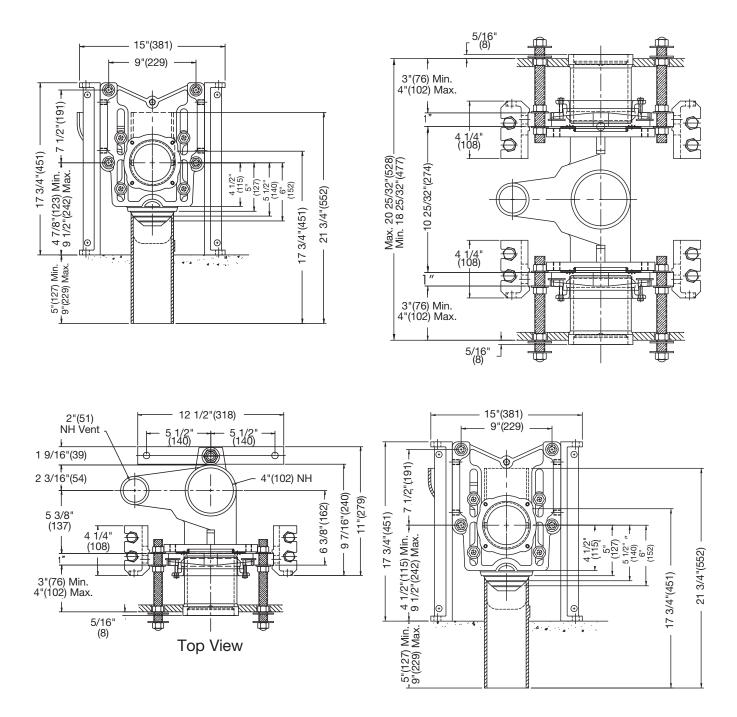


ISCA-103-D

ISCA-103-L/R



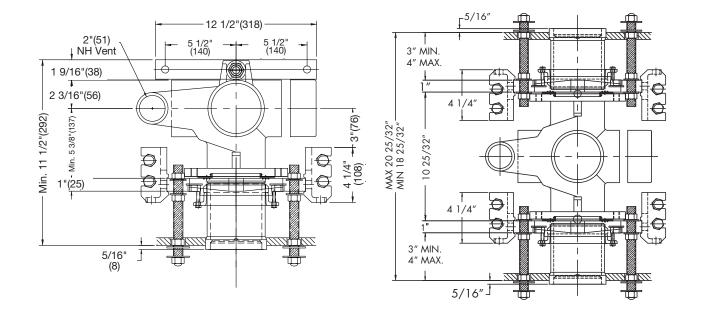
Consult factory for all pricing and applications outside of listed parameters.
 Prices do not include applicable taxes.

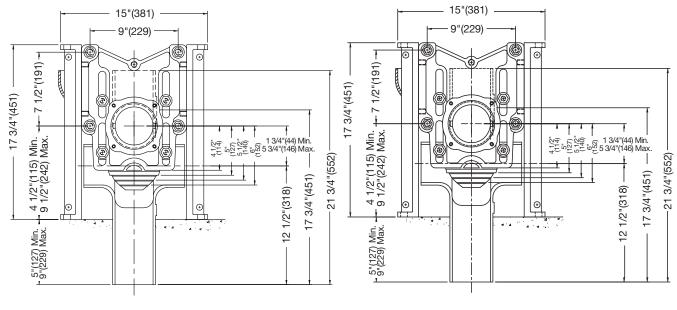


ISCA-123

ISCA-123-D







ISCA-133-L/R

ISCA-133-D



Industry Standard Thin Wall Water Closet Carriers

ISCA-141 Thin Wall 500 lb. Closet Carrier

Model Number	Wt. Lbs.	Description	List Price
ISCA-141-3	52	3" Waste, 2" Vent	\$2,036.00
ISCA-141-4-V2	62	4" Waste, 2" Vent	2,036.00
ISCA-141-4-V4	62	4" Waste, 4" Vent	2,036.00
ISCA-141-4-D-V2	94	Back-to-Back, 4" Waste, 2" Vent	3,484.00
ISCA-141-4-D-V4	94	Back-to-Back, 4" Waste, 4" Vent	3,484.00




ISCA-141



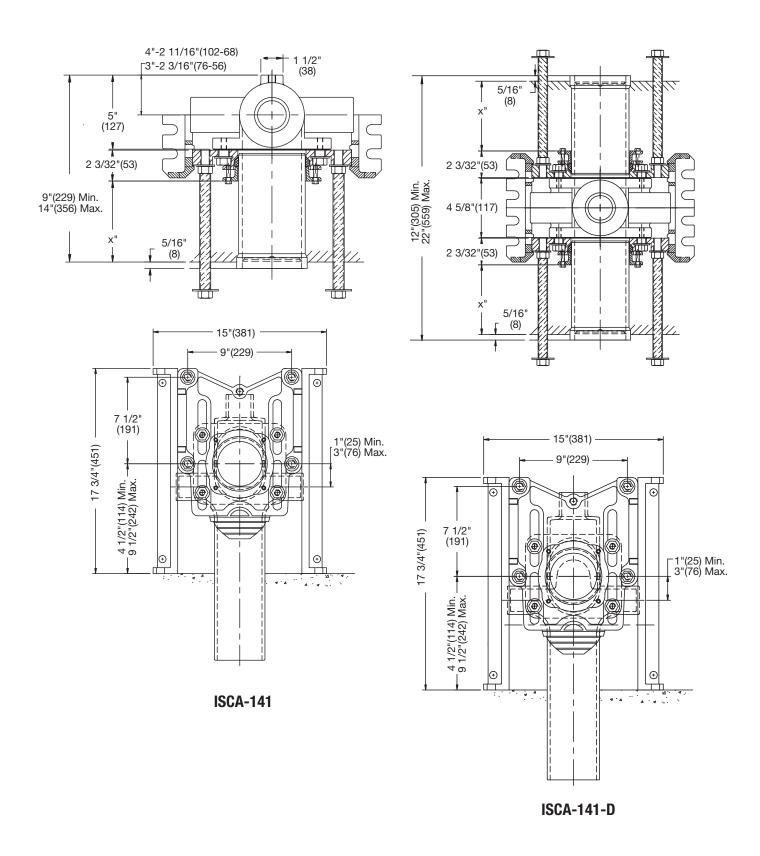
ISCA-151 Thin Wall 500 lb. Offset Closet Carrier

Model Number	Wt. Lbs.	Description	List Price
ISCA-151-L	72	Single - Left Hand	\$2,036.00
ISCA-151-R	72	Single - Right Hand	2,036.00
ISCA-151-D	107	Back-to-Back	3,484.00



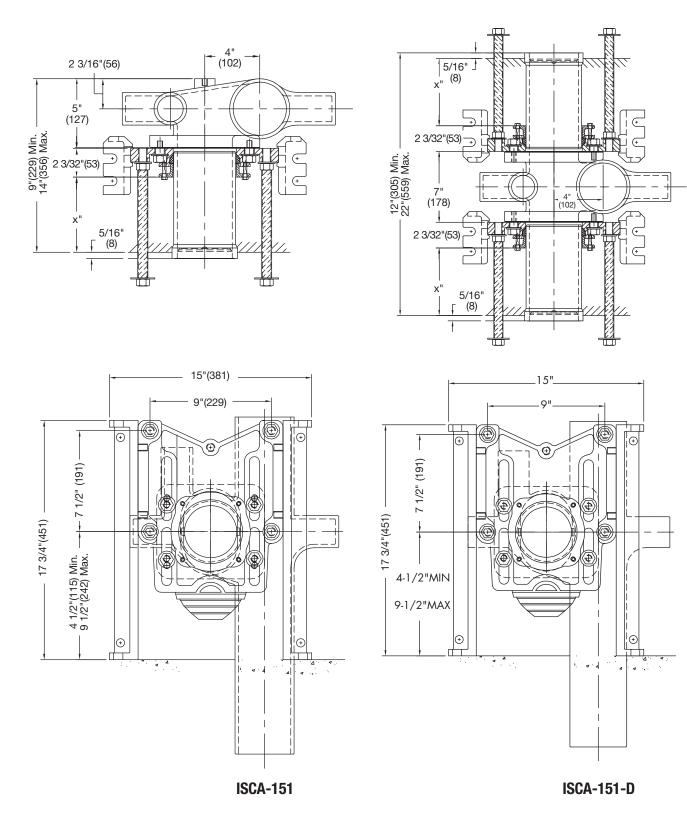


Industry Standard Thin Wall Water Closet Carriers





Industry Standard Thin Wall Water Closet Carriers





QT-101 Horizontal Adjustable 500 lb. Closet Carrier

Model Number	Wt. Lbs.	Description	List Price
QT-101-L	66	Single Horizontal - Left Hand	\$2,431.00
QT-101-R	66	Single Horizontal - Right Hand	2,431.00
QT-101-L-AUX	67	Single Horizontal - LH - 2" Aux Conn.	3,082.00
QT-101-R-AUX	67	Single Horizontal - RH - 2" Aux Conn.	3,082.00
QT-101-D	122	Back-to-Back Horizontal	4,546.00





QT-101-D

QT-121 Vertical Adjustable 500 lb. Closet Carrier

Model Number	Wt. Lbs.	Description	List Price
QT-121	81	Single Vertical	\$2,760.00
QT-121-D	132	Back-to-Back Vertical	4,874.00




QT-131

Vertical Adjustable 500 lb. Closet Carrier with Side Inlet(s)

Model Number	Wt. Lbs.	Description	List Price
QT-131	82	Single Vertical - w/Side Inlet(s)	\$3,226.00
QT-131-D	138	Back to Back Vertical - w/Side Inlet(s)	5,330.00

See Pg. 213 for options & parts for all ISCA & QT models.



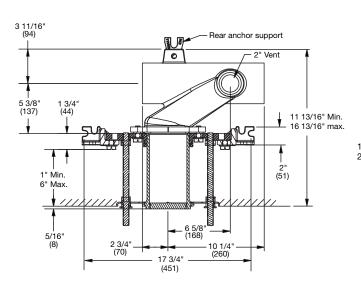
QT-131-D

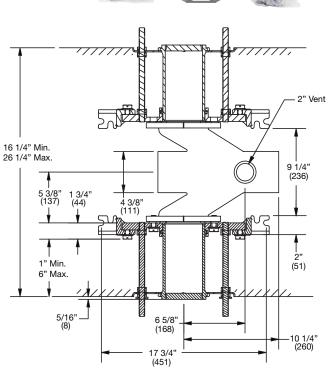


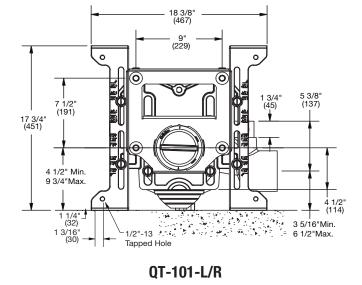
S[®] Consult factory for all pricing and applications outside of listed parameters. Prices do not include applicable taxes.

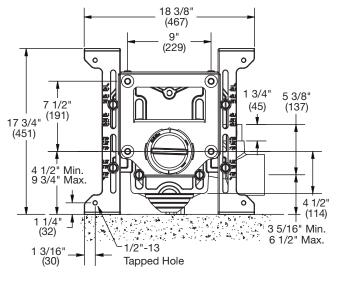
QT-CFP-5.5/7.5-KIT QT Carrier Trim Kits

Model Number	EDP	Wt. Lbs.	Description	List Price
QT-CFP-5.5-KIT	8200883	44	QT Carrier FP Pack 5.5 HT	\$2,263.00
QT-CFP-7.5 KIT	8200881	44	QT Carrier FP Pack 7.5 HT	2,263.00



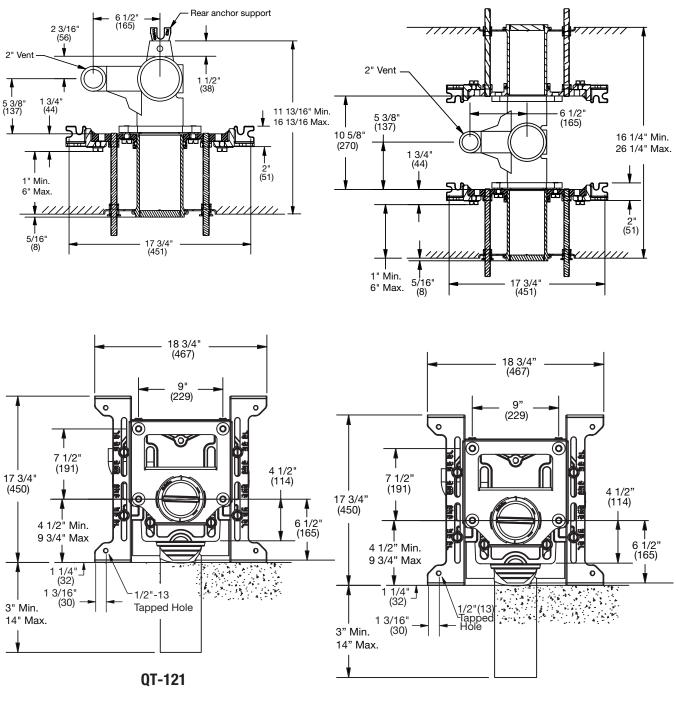






QT-101-D

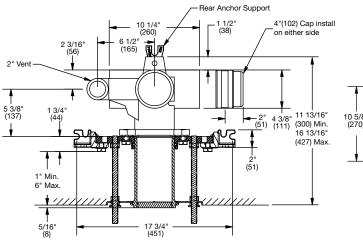


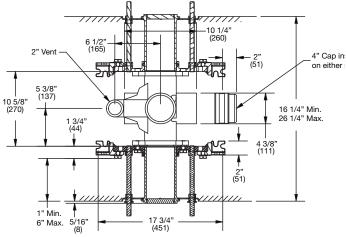


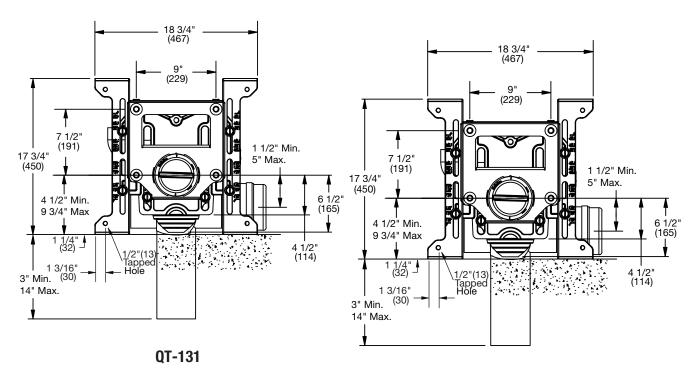
QT-121-D



Consult factory for all pricing and applications outside of listed parameters.
 Prices do not include applicable taxes.







QT-131-D



QT-102

Horizontal Adjustable 1000 lb. Bariatric Closet Carrier

Model Number	Wt. Lbs.	Description	List Price
QT-102-L	104	Single Horizontal - Left Hand	\$6,101.00
QT-102-R	104	Single Horizontal - Right Hand	6,101.00
QT-102-D	198	Back-to-Back Horizontal	11,763.00



QT-102-L



QT-102-D

QT-122

Vertical Adjustable 1000 lb. Bariatric Closet Carrier

Model Number	Wt. Lbs.	Description	List Price
QT-122	119	Single Vertical	\$6,714.00
QT-122-D	208	Back-to-Back Vertical	12,941.00



QT-122

QT-122-D

QT-132



QT-132

Vertical Adjustable 1000 lb. Bariatric Closet Carrier with Side Inlet(s)

Model Number	Wt. Lbs.	Description	List Price
QT-132	120	Single Vertical w/Side Inlet(s)	\$7,116.00
QT-132-D	214	Back-to-Back Vertical w/Side Inlet(s)	13,333.00

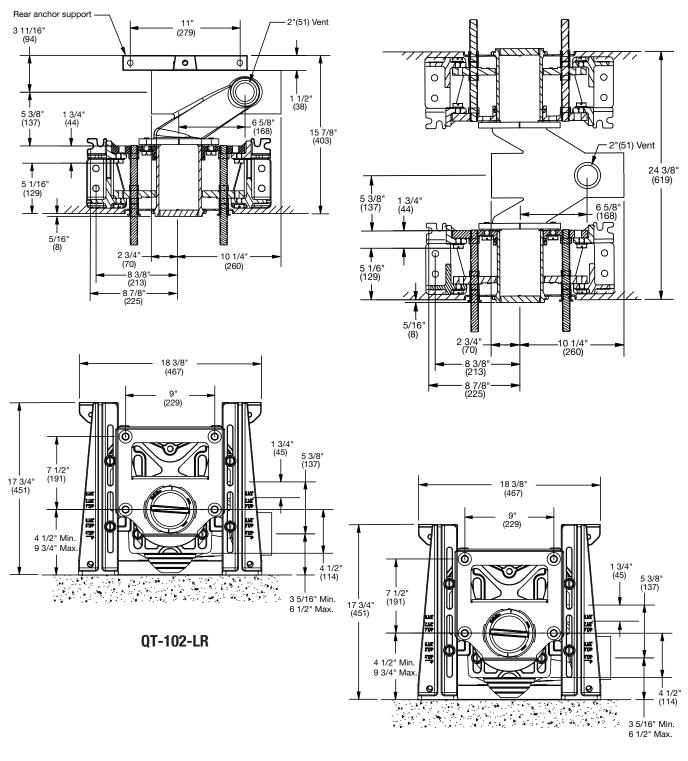
See Pg. 213 for options & parts for all ISCA & QT models.





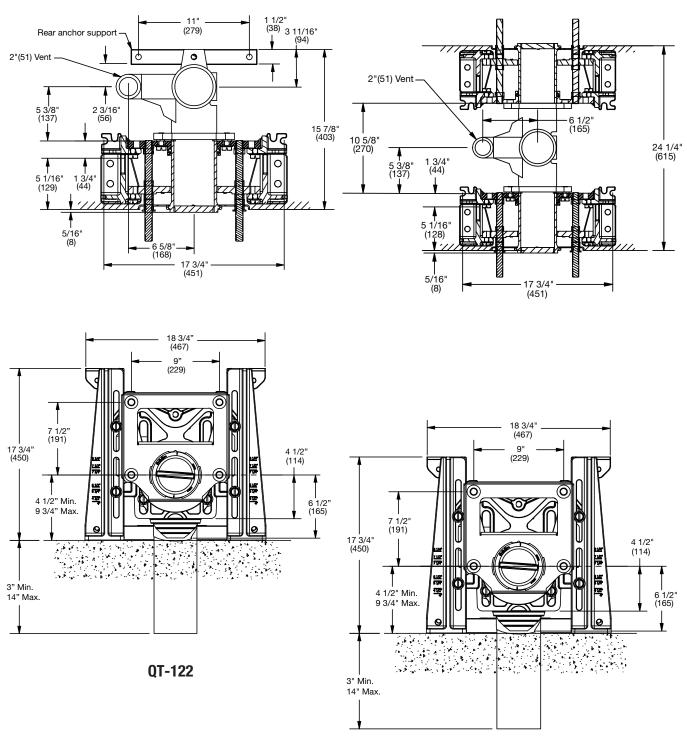


S[®] Consult factory for all pricing and applications outside of listed parameters. Prices do not include applicable taxes.



QT-102-D

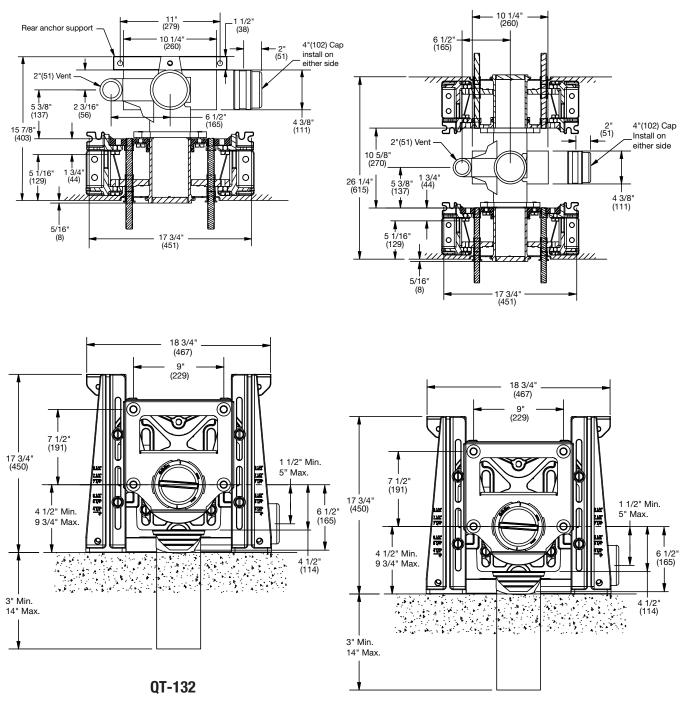








Consult factory for all pricing and applications outside of listed parameters.
 Prices do not include applicable taxes.



QT-132-D



QT-103 Horizontal Adjustable 750 lb. Closet Carrier

Model Number	Wt. Lbs.	Description	List Price
QT-103-L	81	Single Horizontal - Right Hand	\$4,319.00
QT-103-R	81	Single Horizontal - Left Hand	4,319.00
QT-103-D	152	Back-to-Back Horizontal.	8,316.00



QT-103-D

QT-123 Vertical Adjustable 750 lb. Closet Carrier

Model Number	Wt. Lbs.	Description	List Price
QT-123	96	Single Vertical	\$5,346.00
QT-123-D	162	Back-to-Back Vertical	10,296.00



QT-123

QT-123-D




QT-133

Vertical Adjustable 750 lb. Closet Carrier with Side Inlet(s)

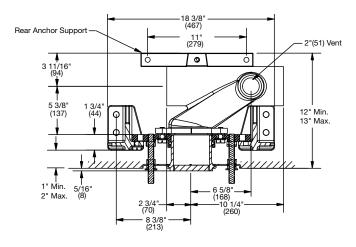
Model Number	Wt. Lbs.	Description	List Price
QT-133	97	Single Vertical - w/Side Inlet(s)	\$5,282.00
QT-133-D	168	Back to Back Vertical - w/Side Inlet(s)	9,798.00

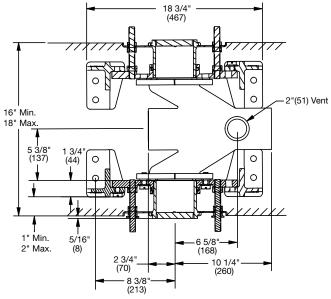
See Pg. 213 for options & parts for all ISCA & QT models.

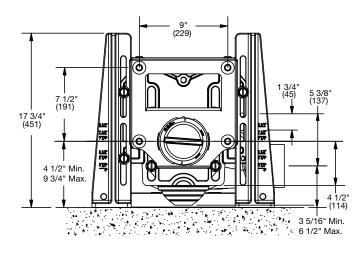




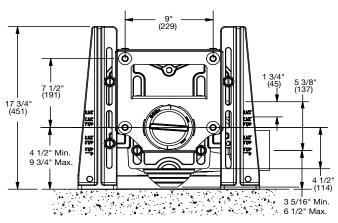
Consult factory for all pricing and applications outside of listed parameters. Prices do not include applicable taxes.





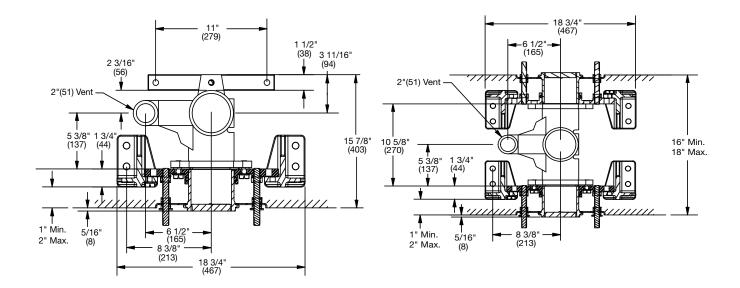


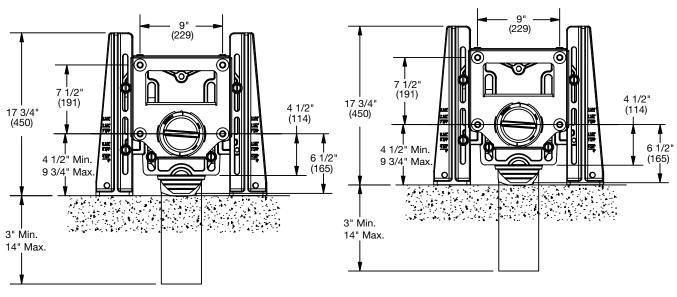
QT-103-L/R



QT-103-D



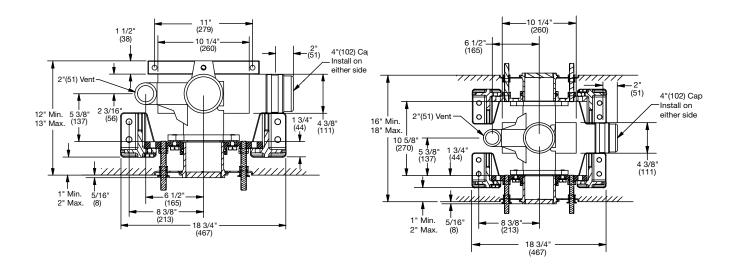


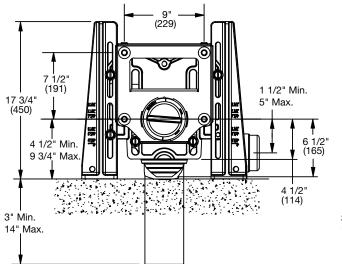


QT-123

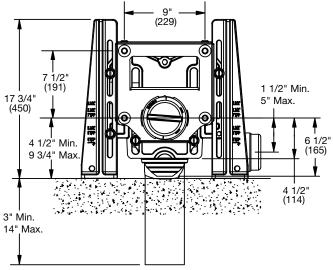
QT-123-D







QT-133



QT-133-D



QT QuickTurn[™] Thin Wall Water Closet Carriers

QT-141 Thin Wall 500 lb. Closet Carrier

Model Number	Wt. Lbs.	Description	List Price
QT-141-3	76	3" Waste, 2" Vent	\$1,968.00
QT-141-4-V2	76	4" Waste, 2" Vent	1,968.00
QT-141-4-V4	76	4" Waste, 4" Vent	1,968.00
QT-141-4-D-V2	120	Back-to-Back, 4" Waste, 2" Vent	3,368.00
QT-141-4-D-V4	127	Back-to-Back, 4" Waste, 4" Vent	3,368.00



QT-141-3



QT-141-4-D-V2

QT-151 Thin Wall 500 lb. Offset Closet Carrier

Model Number	Wt. Lbs.	Description	List Price
QT-151-L	77	Single - Left Hand	\$2,372.00
QT-151-R	77	Single - Right Hand	2,372.00
QT-151-D	128	Back to Back	4,058.00

QT-151-L



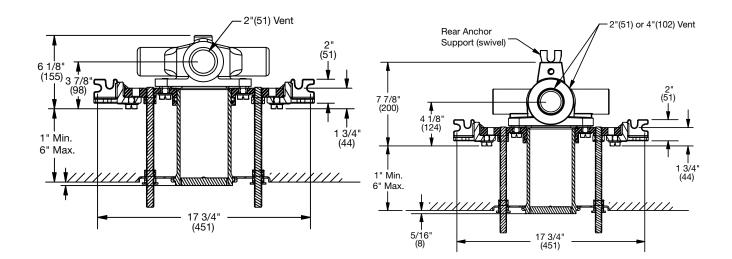
QT-151-D

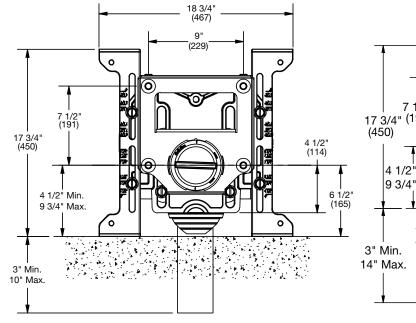
QT-161-L/R Thin Wall 500 lb. Horizontal Closet Carrier

Model Number	Wt. Lbs.	Description	List Price
QT-161-L	78	Single - Left Hand	\$2,491.00
QT-161-R	78	Single - Right Hand	2,491.00







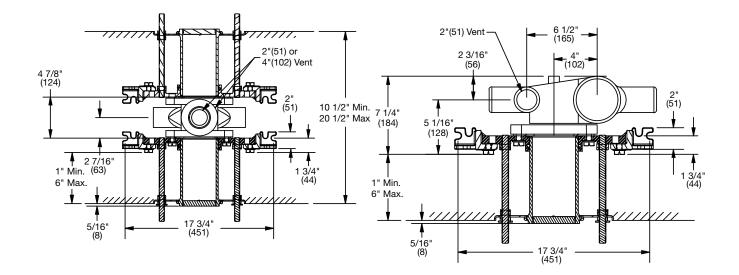


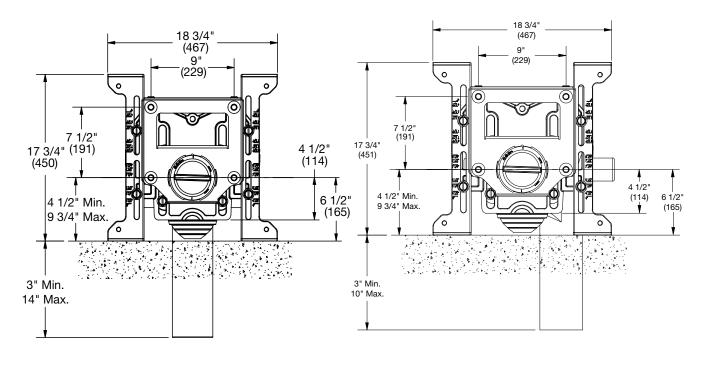
18 3/4" (467) 9" (229) 0 \bigcirc \bigcirc \odot | 7 1/2" 17 3/4" (191) (450) [|] 4 1/2" (114) 0 4 6 1/2" 4 1/2" Min. U (165) Ð 9 3/4" Max. 6 0 • ÷., ć . ۰.

QT-141-3

QT-141-4





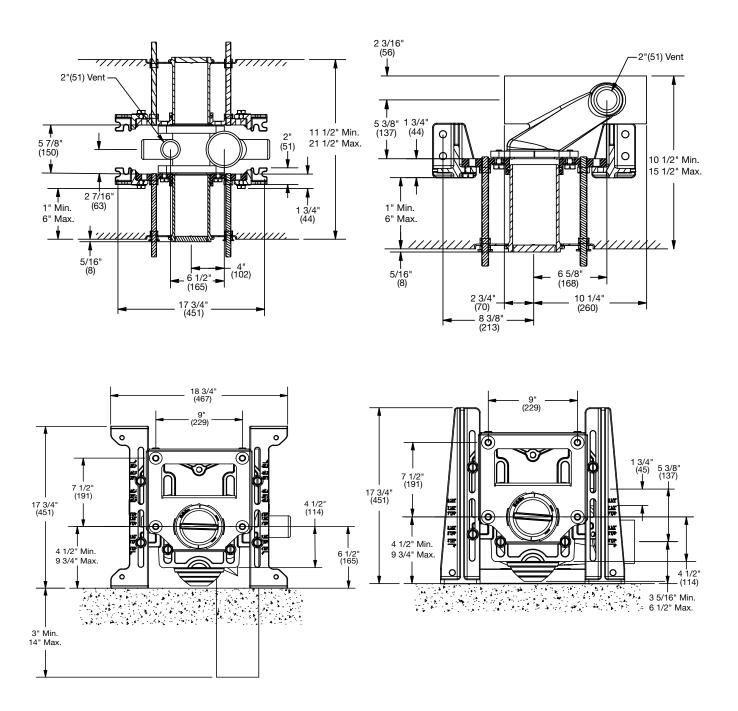


QT-141-4-D

QT-151-L/R



Consult factory for all pricing and applications outside of listed parameters.
 Prices do not include applicable taxes.



QT-151-D

QT-161-L/R



Fixture Carriers

Wall Hung Fixture Carriers

Wall hung fixture carriers provide structural support for off-the-floor lavatories, urinals, water coolers, and service sinks. Floor mounted carriers are anchored to the structural floor, and work independently of the wall structure. Wall mounted carriers may be suitable in some light commercial or residential applications, provided they are securely fastened to a suitable structural wall.

Lavatory Carriers

Floor mounted lavatory carriers are recommended for installation of all wall hung lavatories. Lavatories attached to a wall with only a fixture mounting bracket will eventually become unstable, causing damage to the wall, and creating a hazardous condition.

Lavatories are most commonly designed for installation with a concealed arm carrier. Concealed arm carriers have supporting arms that extend through cavities in the back of the fixture, and are entirely hidden by the lavatory and the wall. For aesthetic reasons, concealed arm carriers are preferred in commercial construction.

Watts patented TCA-411 "Track" Lavatory Concealed Arm Carriers are specifically designed for block wall construction. In commercial construction, floor mounted lavatory carriers are typically mounted behind a block wall. Standard TCA-411 nipples extend through the wall, and arms adjust horizontally, with the carrier anchored to the floor. These unique features greatly reduce installation time and labor in block wall construction.

Less common plate type or exposed arm carriers may be required for specific lavatories. Plate type carriers bolt directly to the fixture mounting bracket. Exposed arm carriers are designed with L-shaped support brackets, which extend from the carrier, and bolt to the underside of the fixture.

Urinal & Water Cooler Carriers

Urinal and water coolers are floor mounted plate type carriers, recommended for all commercial construction. These carriers bolt directly to the fixture mounting bracket(s), and are entirely concealed by the fixture and the wall.

Service Sink Carriers

Service sink carriers are specified in clinical applications, to support flushing rim, or surgical scrub sinks. Similar in function to water closet carriers, service sink carriers provide structural support, and facilitate a connection to the waste line.

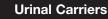


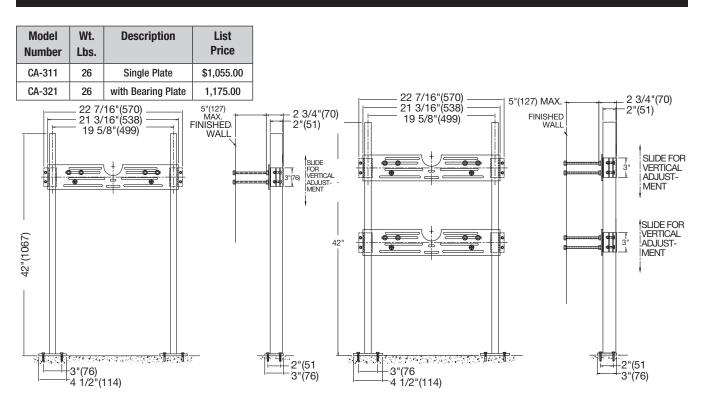


Consult factory for all pricing and applications outside of listed parameters. Prices do not include applicable taxes.

Lavatory/Urinal Carriers

CA-311, 321 l



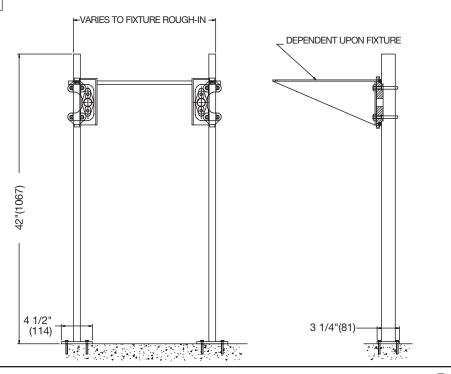


CA-311



Model Number	Description	List Price
CA-401	Single, Exposed Arms	CF**

CA-401



CA-321



Lavatory Carriers

TCA-411

Options for TCA-411

Description

Arms for Cast Iron Lavatory

2" Chrome Plated Escutcheons, Single

2" Chrome Plated Escutcheons, Double

4" Chrome Plated Escutcheons, Single

4" Chrome Plated Escutcheons, Double

Valve Support Plate, Single

Valve Support Plate Double

Suffix

-CI

-M54

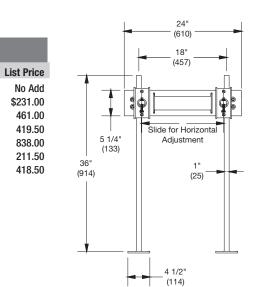
-M55

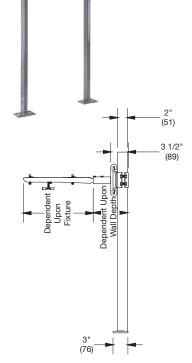
-M60

\ \ \///≜\

Floor Mounted "Track" Lavatory Carrier w/Concealed Arms

Model Number	EDP#	Wt., Lbs.	Description	List Price
TCA-411	8201149	35	Single, Concealed Arms	\$1,733.00
TCA-411-D	8201150	60	Back to Back, Concealed Arms	2,531.00
TCA-411-WC	8201560	37	Single, Concealed Arms, 27 x 20 Lavatory	1,822.00
TCA-411-D-WC	8201303	64	Double, Concealed Arms, 27x20 Lavatory	2,708.00





TCA-411-2/3/4 Floor Mounted "Track" Extended Lavatory Carrier with Concealed Arms

Model Number	EDP#	Wt., Lbs.	Description	List Price	Hex Bolt-UNC 10" Long (Regular Thread-Inch) Bracket Carrier Arm
TCA-411-2	8190012	80	2 Sink w/Concealed Arms	\$3,462.00	
TCA-411-3	8190011	120	3 Sink w/Concealed Arms	5,192.00	
TCA-411-4	8190010	160	4 Sink w/Concealed Arms	6,921.00	
	Long Icket rm	r Thread-	Inch) oss Plate	(Regu 10" Lo Braci	Cross Plate TCA-411-2

Consult factory for all pricing and applications outside of listed parameters.
 Prices do not include applicable taxes.

Lavatory Carriers

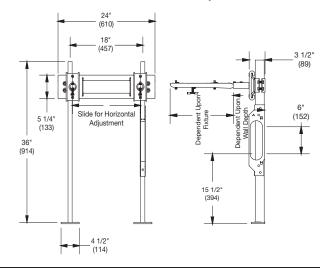
TCA-411-WLA/WCA-411-WLA

Lavatory Carrier with Waste Line Access

Model Number	EDP#	Wt., Lbs.	Description	List Price
TCA-411-WLA	8201171	35	Single, Concealed Arms w/Waste Line Access	\$2,321.00
TCA-411-D-WLA	8201172	60	Back to Back, Concealed Arms w/Waste Line Access	
WCA-411-WLA	8201200	37	Single, Concealed Arms, 27 x 20 Lavatory w/Waste Line Access	2,219.00
WCA-411-D-WLA	8201201	64	Double, Concealed Arms, 27x20 Lavatory w/Waste Line Access	2,807.00



Options for TCA-411-WLA						
Suffix	Description	List Price				
-CI	Arms for Cast Iron Lavatory	No Add				
-M54	2" Chrome Plated Escutcheons, Single	\$231.00				
	2" Chrome Plated Escutcheons, Double	461.00				
-M55	4" Chrome Plated Escutcheons, Single	419.50				
	4" Chrome Plated Escutcheons, Double	838.00				
-M60	Valve Support Plate, Single	211.50				
	Valve Support Plate Double	418.50				



WCA-411 Floor Mounted Lavatory Carrier w/Concealed Arms

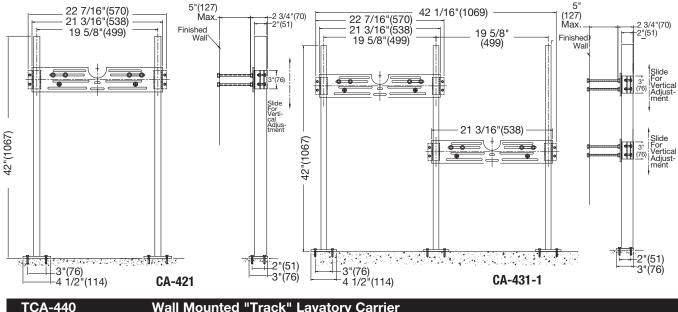
Mod Numi		EDP#	Wt., Lbs.		Description	I	List Price
WCA-4	411	8133205	35	Sing	le, Concealed	Arms	\$1,388.00
WCA-4	11-D	8133213	60	Back to	Back, Concea	led Arms	1,976.00
WCA-41	1-WC	8133225	37	Single, Conce	aled Arms, 27	7 x 20 Lavatory	1,481.00
WCA-411	-D-WC	8133212	64	Double, Conc	ealed Arms, 2	7x20 Lavatory	2,161.00
Optio	ons fo	r WCA-	411				/aries To Fixtu Rough-In 1 19, (4)
Suffix			cription		List Price		
-CI -M54		Arms for Cas rome Plated		avatory eons, Single	No Add \$231.00	1 DØ	
mor				eons, Double	461.00		
-M55				eons, Single eons, Double	419.50 838.00		
-M60		Valve Suppo		,	211.50	36"(914)	
	1	Valve Suppo	rt Plate	Double	418.50	36"(
							1/2" 114)



Lavatory/Water Cooler Carriers

CA-421 Floor Mounted Plate Type Lavatory/ CA-431-1 Water Cooler Carrier

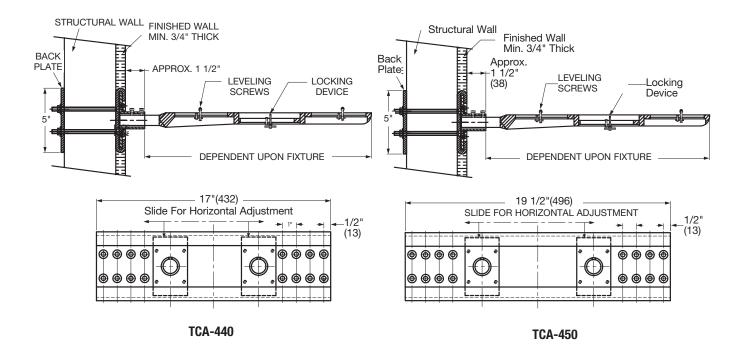
Model Number	Wt., Lbs.	Description	List Price
CA-421	28	Plate Type for Lavatory/Water Cooler	\$1,055.00
CA-431-1	50	Plate Type for Hi-Low Water Cooler	1,701.00



TCA-450

Wall Mounted "Track" Lavatory Carrier with Concealed Arms

Model Number	EDP#	Wt., Lbs.	Description	List Price	
TCA-440	8187152	28	Concealed Arms, Standard Lavatory	\$1,020.00	
TCA-450	8187153	30	Concealed Arms, 27x20 Lavatory	1,075.00	





Consult factory for all pricing and applications outside of listed parameters. Prices do not include applicable taxes.

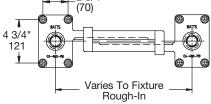
Lavatory/Service Sink Carriers

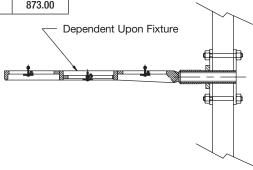
Wall Mounted Concealed Arm Lavatory Carriers

CA-461 CA-462

W an	Mountou	00

odel Number	EDP#	Wt., Lbs.	Description	List Price
CA-461	8133254	30	Concealed Arms with Back Plate	\$1,048.00
CA-462	8133260	24	Concealed Arms	873.00
04-402		2 3/4"		

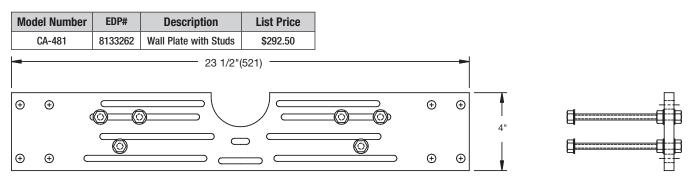




Note: See CA-411 Options page 208.

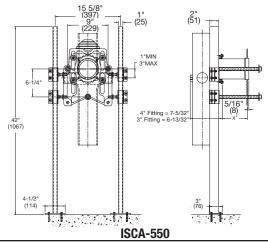
CA-481

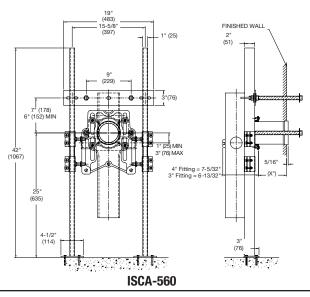
Wall Plate



ISCA-550, ISCA-560 Service Sink Carriers

Model Number	EDP#	Wt., Lbs.	Description	List Price
ISCA-550-3	8187116	60	3" Waste, 2" Vent	\$2,003.00
ISCA-550-4-V2	8187117	60	4" Waste, 2" Vent	2,003.00
ISCA-550-4-V4	8187118	60	4" Waste, 4" Vent	2,003.00
ISCA-560-3	8187119	60	3" Waste, 2" Vent	2,003.00
ISCA-560-4-V2	8187120	60	4" Waste, 2" Vent	2,003.00
ISCA-560-4-V4	8187121	60	4" Waste, 4" Vent	2,003.00





Consult factory for all pricing and applications outside of listed parameters. Prices do not include applicable taxes.

Notes



WWATTS[®] Consult factory for all pricing and applications outside of listed parameters. Prices do not include applicable taxes.

Notes





Watts Drainage Solutions are engineered to deliver superior performance for commercial drainage designers, specifiers, and installers. Anchored by innovative designs and unique functionality, our Specification Drainge, Orion Chemical Waste, and BLÜCHER Stainless Steel drainage systems satisfy the most demanding industry requirements.

Watts Drainage offers a complete line of specification drainage products.

- Cleanouts
- Dead Level[®] Trench Drains
- Fixture Carriers
- Floor & Area Drains
- Green Roof Drains
- Hydrants

- Interceptors
- Parking Deck Drains
- Light Commercial
- Roof Drains
- Sanitary Floor Sinks
- Specialties

To locate your nearest Watts representative, please click on our *find a sales rep* locator on watts.com.

Represented by:

